

Article

Impact of the Taxes on Used Nuclear Fuel on the Fuel Cycle Economics in Spain

B. Yolanda Moratilla Soria *, Rosario Ruiz-Sánchez [†], Mathilde Estadieu [†], Borja Belda-Sánchez [†], Cristina Cordón-Peralta [†], Paula Martín-Cañas [†], Laura Rodriguez-Penalonga [†], M. del Mar Cledera-Castro, M. Ana Sáenz-Nuño and Carlos Morales-Polo [†]

Cátedra Rafael Mariño de Nuevas Tecnologías Energéticas, Escuela Técnica Superior de Ingenieros Industriales—ICAI, Universidad P. Comillas, Alberto Aguilera 25, 28015 Madrid, Spain; E-Mails: charo.ruizsan@gmail.com (R.R.-S.); mathilde.estadieu@gmail.com (M.E.); borja218@hotmail.com (B.B.-S.); cordonperalta@gmail.com (C.C.-P.); paula.martin.c@gmail.com (P.M.-C.); laura.ro.p23@gmail.com (L.R.-P.); mcledera@upcomillas.es (M.M.C.-C.); msaenz@upcomillas.es (M.A.S.-N.); cmorales@upcomillas.es (C.M.-P.)

- [†] These authors contributed equally to this work.
- * Author to whom correspondence should be addressed; E-Mail: ymoratilla@upcomillas.es; Tel.: +34-915-422-800 (ext. 2363); Fax: +34-915-596-569.

Academic Editor: Erich Schneider

Received: 7 November 2014 / Accepted: 6 February 2015 / Published: 13 February 2015

Abstract: In 2013, the Spanish government created two new taxes on used nuclear fuel. This article aims to present the results of an economic study carried out to compare the costs of long-term storage of used nuclear fuel *–open cycle strategy–*, with the cost of the strategy of reprocessing and recycling used fuel– *closed cycle strategy–* taking into account the impact of the new taxes on the global cost of the fuel cycle. The results show that the costs of open-cycle and closed-cycle spent fuel management, evaluated in Spain after the introduction of the taxes, are sufficiently similar (within the bounds of uncertainty), that the choice between both is predicated on other than purely economic criteria.

Keywords: reprocessing; deep geological repository (DGR); mixed oxide (MOX) fuel; nuclear fuel cycle; high level waste; spent fuel management; once-through

1. Introduction

Nuclear waste is generally considered as the most important issue to address in the development of the nuclear energy. Its safe management in the long-term is a challenge for all states, irrespective of their stance on nuclear power use.

As concerns about the sustainability of energy strategies has grown, the European Union took a decisive step by adopting the Radioactive Waste and Spent Fuel Management Directive [1], that creates a strong EU framework with obligations imposed on all Member States. In practice, however, while solutions to take care of low and medium level radioactive waste are increasingly being implemented, the management of high level waste and used nuclear fuel is still a subject of debate both among the scientific community and the nuclear power states.

The options currently available and operating at an industrial scale are the following two: the "once-through" fuel cycle consists in the storage and disposal of used nuclear fuel elements, considered as high level waste (HLW), in a deep geological repository (DGR). On the other hand, in the "closed cycle", the used Uranium Oxide (UOx) elements are reprocessed in order to obtain fresh Enriched Reprocessed Uranium (ERU) and mixed oxide (MOX) fuel, which are then recycled in the reactors, while the final waste is stored and disposed of. Regardless of the specific strategy adopted, the final disposal of HLW or used fuel is the ultimate stage of the fuel cycle. While once-through is considered as a "pure" used fuel and waste management strategy, closed cycle has a strong impact on the resources management and "cannot be considered to be exclusively a question of waste management, but more, and depending on the quantity to be reprocessed, as a policy issue of energy supply" [2].

As a matter of fact, the main advantage of reprocessing used fuel relies in recovering plutonium and uranium, to use them in the fabrication of new fuel elements, which reduces the need for fresh UOx and represents savings on costs at the front end. On the other hand, the opponents to the "closed fuel cycle" claim that the recovery of plutonium involves a risk of proliferation. Even though this article does not aim at discussing this issue but addresses specifically the economics of the fuel cycle in Spain, it is worth saying that on the contrary, in the last decades, recycling has helped reducing the global plutonium inventory in the world, through the burning of MOX fuel in civilian reactors and thanks to programs such as MOX for Peace.

1.1. State of the Art

Several assessments have been carried out in order to compare the two main used fuel strategies both in individual countries and at an international level. The main issue addressed by these studies is the economics of the management of the used fuel. Although Högselius [3] explains that the nuclear power states decide on a long-term strategy based on five main factors (military ambitions and non-proliferation, technological culture, political culture and civil society, geological conditions and energy policy), most of the studies focus on the economical aspects, trying to figure out the influence of the back-end strategy on the costs of the fuel cycle and of the produced electricity.

In the United States, where the closed cycle was abandoned during the Cold War to avoid the proliferation risks, various studies [4–9] have since compared the fuel cycle options to assess this risk, but also sustainability, commercial viability, waste disposal and energy security, in order to evaluate

the best option for the future of nuclear power. Among them, the assessment published by the Massachusetts Institute of Technology (MIT) [6] in 2003 concluded that due to the cost of the disposal of MOX used fuel in the DGR and of new reprocessing facilities required in the closed cycle, in the U.S., the costs of the reprocessing are radically higher than the costs of the once-through cycle. Recktenwald and Deinert [6] analyzed with a probabilistic approach the costs to build, operate and decommission the facilities that would be required to reprocess and recycle the used fuel produced in one hundred year, showing discounting results in life-cycle costs decreasing as recycling is delayed.

On the other hand, the assessment of the costs carried out by the Koreans Ko and Gao shows that the difference in the fuel cycle costs between recycling strategy and "once-through" strategy is negligible "considering the uncertainty associated with the unit cost of the fuel cycle components. Therefore, other factors such as technological and political risks, environmental effects, public acceptability, and nonsproliferation, could play important roles in determining the future nuclear fuel cycle options." [9,10].

In 2011, an Oxford study analyzed the long-term strategy for the UK's current and future nuclear fuel and waste stockpiles, comparing storage, disposal and reprocessing, concluding that this last option would maximize the U.K.'s existing assets [11]. Suchitra and Ramana [12] assessed the economics of reprocessing in India and the cost of producing plutonium for the fast breeder reactor program. In the case of China, which opted the most recently for reprocessing and is currently building a reprocessing facility, Zhou concludes that recycling can and should be maintained in order to keep up China's R&D activities from the perspective of the future operation of fast reactors [13,14].

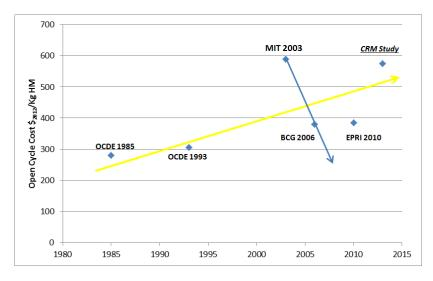
Apart from these national approaches, some studies try to determine the cost of both strategies, independently from a specific national situation. One of the most thorough transnational analyses on the subject was carried out by the Nuclear Energy Agency (NEA) for the Organization for Economic Co-operation and Development (OECD) in 1985 (subsequently updated several times, with the last version being issued in 2013) [15]. The back-end policy of the nuclear countries members of the OCDE was taken in account and compared. In its latest actualization, it shows that "the total fuel cycle costs calculated are lower for the open fuel cycle option, but differences between the options considered are relatively small and within the uncertainty bands. In the recycling options, additional costs from reprocessing are being offset by the savings on fuel costs at the front end".

In a previous article [16] published in 2012, the Chair of New Energetic Technologies of the ICAI of Madrid has compared the results obtained from the studies conducted by the OECD, by the MIT, by the Boston Consulting Group (BCG) [17] in 2006, by De Roo and Parsons [18] in 2011 and by the Electric Power Research Institute (EPRI) [19] in 2010.

The methodology followed to evaluate the values presented in the analyzed reports consisted of the comparison of three concepts: the cost of uranium ore, the storage costs in DGR and the cost of reprocessing the spent nuclear fuel.

When it comes to comparing global costs for the back-end, the studies face considerable uncertainties due to the fact that some estimates are made on processes that have yet to be fully developed and implemented, over a period of time in which costs could change and/or be influenced by many factors that are not currently known or quantifiable. Therefore, the results depend considerably on the hypothesis chosen by the authors. However, the Chair has determined that in all the studies, two factors decisively impact the overall cost of each option: the estimated cost of the DGR in the open cycle and the reprocessing costs in the closed cycle.

According to the information gathered from all of the reports compared, it is noteworthy that while the costs associated with the DGR increase with time, as shown in Figure 1, the ones related to the use of reprocessing show a decreasing trend since 1985, except in the MIT and De Roo study (Figure 2). This may be explained by the fact that whereas reprocessing is a mature technology that is being improved constantly, with experience and R&D resulting in lower prices, to this day there is no DGR operating in the world, and the cost estimates of the most advanced projects (Yucca Mountain in the US, Bure in France, Okiluoto in Finland) are constantly growing, mainly due to difficulties linked with geological, technical, economic and social current and long-term problems.



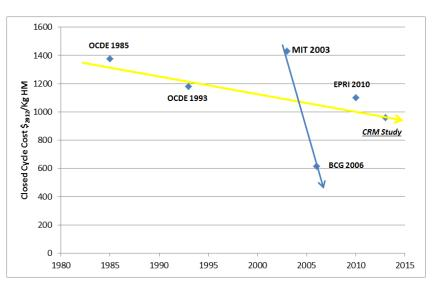


Figure 1. Trend analysis of the cost evolution in the open cycle.

Figure 2. Trend analysis of the cost evolution in the closed cycle.

1.2. The Spanish Situation and New Taxes on Nuclear Used Fuel

Spain is among the large majority of countries that have delayed a decision regarding a fuel management strategy: In the 70s and early 80s some of the used fuel of the Santa Maria de Garoña, José Cabrera and Vandellós-I plants was sent to the United Kingdom and France for reprocessing. Nevertheless, according to the Spanish Radioactive Waste Management Plan in force, Spain's current

strategy consists in a temporary storage of the used fuel, awaiting its final destination, with deposit of the waste in a deep geological repository. Although reprocessing is not excluded, it is nowadays considered as "potential alternative scenario that cannot be considered to be exclusively a question of waste management, but more, and depending on the quantity to be reprocessed, as a policy issue of energy supply" [2].

Spain is currently building a Centralized Temporary Storage (CTS) or "Almacén Temporal Centralizado" in Spanish, a single facility designed to store, for the next 60 years, all the used fuel generated by the eight operating nuclear power plants during their 40 years of operation.

In 2012 and 2013, the Conservative government created a set of tax measures for an environmental and sustainable energy, including a new tax on the production of used nuclear fuel and a second one on the centralized storage of the used fuel and radioactive waste [20]:

- The tax on the production of used fuel affects the nuclear fuel when it's extracted from the reactor. It is due per kilogram of heavy metal (HM) generated, at a rate of 2.190 €/kg HM. Each year, it is calculated on the used fuel extracted definitively at each of the Spanish power plants.
- The second one [20], on the centralized storage of used fuel and high level waste, distinguishes between used fuel, and HLW:
 - Used fuel is taxed per kilogram of heavy metal stored, at a rate of 70 €/kg HM.
 - HLW will be taxed per cubic meter, at a rate of 30.000 €/m³.

This tax will be applied once, when the fuel or HLW enter the Spanish CTS, independently from its origin, whether it comes from a Spanish power plant or a reprocessing facility. Each year, it is calculated on the difference between the inventory of fuel and HLW in the CTS at the beginning and at the end of the period.

These new taxes will have consequences on the cost of the back-end management. They would affect differently the current open-cycle scenario more than the eventual closed-cycle option, taking into account the fact that in the case of reprocessing the used fuel, the tax on centralized storage would no longer be applied to the content of heavy metal in the stored fuel elements, but rather to vitrified and compacted waste resulting from reprocessed fuel returned to Spain, changing the taxable base and the applicable rate.

Therefore, the Chair of New Energetic Technologies of the ETSI-ICAI of Madrid decided to assess the impact of the new taxes on the economics of the back-end in Spain and to determine if this could have an influence on the choice of one or the other strategy.

2. Methodology

The total cost has been calculated as the combination of management costs and the corresponding tax, according to the new law "Ley de Medidas Fiscales en Materia Medioambiental y Sostenibilidad Energética" (Law of Fiscal Measure on Environmental Material and Sustainable Energy). Both aspects depend on the cycle type, the final waste, and the by-products produced.

The management cost is determined using the method developed by MIT [7] with the Levelized Cost of Electricity (LCOE) tool. LCOE represents the cost of electricity production in millions of \$ per KWh.

The LCOE is determined by analyzing the different phases through which a unit of fuel passes during the entire cycle, considering all the associated costs. In the open cycle, once the fuel is used, it is stored and disposed of, so it is considered as waste. In the closed cycle, the used fuel is sent to be reprocessed. In this case, it is assumed that it would be sent to France, where the reprocessing facility is currently operating.

The economic study has been done using the Discounted Cash Flow Method. The cash flow projections of both, open cycle and closed cycle, should be updated to the same time period to obtain a homogenized and comparable cost.

For the formulation of the normalized cost of electricity generation of both cycles a time frame [A,B] that represents the lifetime of the reactor is assumed. The total costs of that period of time, "*t*", are denoted by C_t and the profile of electricity produced by Q_t , with t $\in [A,B]$. The discount rate using continuous compounding is represented by R. Therefore, the levelized cost of electricity is:

$$l_1 = \frac{\int_A^B C_t \cdot e^{-Rt} dt}{\int_A^B Q_t \cdot e^{-Rt} dt}$$
(1)

The costs taken into account for calculating the management cost of the fuel cycle are divided into "Front-End" and "Back-End" costs. On the one hand, "Front-End" includes the purchase cost of natural uranium, the conversion and mineral enrichment processes, and the fabrication of UOx fuel. On the other hand, the "Back-End" option incorporates the costs in between the removal of the UOx fuel from the reactor's cooling pool and the final disposal. The costs associated with the operation and maintenance of the reactors have been excluded in all the calculations because we are only interested in the costs that are directly related to the management of nuclear fuel.

In both cases, the study was conducted with a time frame ranging from 2014 to 2028. Furthermore, it should be noted that Spain itself would not carry out either the recycling process or MOx fabrication.

The "Front-End" cost is the same for both alternatives; the difference lies in the "Back-End." In the case of the open-cycle use consistent style—this or open cycle the costs of transporting and storing the UOx fuel extracted from the reactor are considered, while the closed cycle takes into account the costs of shipping the used UOx fuel to France for reprocessing and the costs of storing the high-level waste from reprocessing.

In the closed cycle, it is assumed that all the UOx fuel stored up until December 2013 and generated annually during the study period will be reprocessed. The same amount of UOx fuel will be sent to France each year between 2018, the first year of fuel shipments, and 2028, the last year of the reference period. The HLW will begin to return to Spain in 2023, five years after the reprocessing of the first used fuel shipment.

In the closed cycle, the management cost has first been calculated under the assumption that Spain will not receive any credit for the sale of reprocessed materials. This assumption constitutes the worst-case scenario. This could be different, as the reprocessed materials can be used in the fabrication of fresh MOX and ERU fuel, so a parametric study on how cost would vary if Spain receives different percentages of the sale price of reprocessed uranium and plutonium was carried out.

The end of the considered period is 2028, because most of the Spanish reactors began operation in 1988, and it has been assumed that they would shut down after 40 years of operation, according to the

current practice and the schedule fixed by ENRESA (Empresa Nacional de Residuos Radioactivos), the public Spanish company in charge of used fuel and waste management.

The annual fiscal taxes, standing alone are fixed by the law "Ley de Medidas Fiscales en Materia Medioambiental y Sostenibilidad Energética" [3] as previously mentioned. The period of analysis is the same as the one considered in the study of management cost (2014–2028). The fuel stored until December 2013 and the prediction of fuel generated by the Spanish nuclear power plants during the period of analysis are included in the cost calculations. The tax rates are shown on Tables 1 and 2.

Table 1. Taxes rates for open cycle.

Rates of different types of taxes for open cycle	
Annual discount Rate (%)	7.6
Used UOx fuel production (k€/tHM)	2.19
Used UOx fuel storage (k€/tHM)	0.07
Source: Adapted from reference [20].	
Table 2. Taxes rates for closed cyc	le.
Dates of different types of taxes for alose	

Rates of different types of taxes for closed cycle		
Annual discount Rate (%)	7.6	
Used UOx fuel production (M€/tHM)	2.19	
HLW storage (M€/m ³)	0.03	
Source: Adapted from reference [20].		

The tax rate for the HLW storage is applied from the year 2023 onward in this study, as it is assumed that the return of the residues to Spain will be delayed until five years after the fuel-reprocessing phase ends due to temporary storage. The total cost is just the sum of management cost and fiscal taxes. Furthermore, to understand the magnitude of this cost and to obtain a more realistic perception of it, the annuity cost is finally calculated using the formula below:

$$CN = CTN \cdot CRF \tag{2}$$

where *CN* represents the standard cost, *CRF* the control of financial risks, and *CTN* the total cycle cost in millions of euros per ton of nuclear fuel.

The CRF is calculated using the following formula:

$$CRF = \frac{i \cdot (1+i)^{N}}{(1+i)^{N} - 1}$$
 (3)

where *i* represents the discount rate, and *N* the period of study in years.

3. Results and Discussion

A comparative analysis of the total fuel management cost is carried out for the entire period of study between both alternatives (open and closed cycle). The total cost is calculated for both cases as the product between the unit management cost and the used fuel kilograms each year of this period. In the base case, which implies not receiving any credit for the reprocessed material sale, the closed cycle is 12% more expensive than the open cycle. The BCG study [17], after several calculations, concluded that the difference between open and closed cycle costs was around 10%, which is consistent with the results obtained in this study.

Front-end cost is exactly the same in both alternatives. The difference between both cycles resides, in the present economic study, in the back-end cost, because both cycles deal with fuel waste differently through either storage or reprocessing. The high cost of the reprocessing stage is the main cause of the management cost increase in the closed cycle.

As previously noted, these results were obtained assuming no profit in the reprocessed raw materials, which is consistent with the current international plutonium market situation, where the countries that have considered reprocessing, sell reprocessed material at zero profit.

For further analysis, a comparison of the management cost variation in the closed cycle, if Spain received different reprocessed uranium and plutonium selling price percentages (or credits) has been carried out. These different percentages have been estimated in this study and have been finally parameterized at 25%, 50%, 75%, and 100% of the reprocessed materials selling price.

A comparison of management costs between open and closed cycle is presented below. The figure includes the management costs for the closed cycle at the various returned credit percentages stated above (Figure 3). As observed in the graph, management cost in the closed cycle when no credits are received from the sale of reprocessed materials (yellow line) is higher, specifically 12%, than the open cycle cost (dotted line). If 25% of the credits of the selling price were received (red line), both cycle costs would be practically the same. The closed cycle becomes more economic as the received credit percentage increases, up until the most favorable case, in which all the corresponding credits from the real estimated price of reprocessed materials sale are received. This case would be substantially more economic than the open cycle.

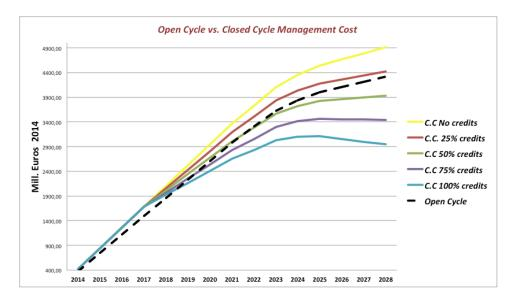


Figure 3. Comparative economic analysis of the management cost between open cycle and the different hypothesis of the closed cycle for all period of study.

There are two tax rates for the open cycle—one for the fuel waste production at 2190 ϵ_{2014}/kg_{UOx} and another for the storage of this fuel waste at 70 ϵ_{2014}/kg_{UOx} . For this period of study, the total

imposed taxation for production and storage for the open cycle amounts to 3661.2 million € updated to 2014. Table 3 shows a total cost breakdown for each type of taxation.

Taxation in open cycle (M€ ₂₀₁₄)		
UOx waste production tax	2890.5 M€ ₂₀₁₄	
UOx waste storage tax	92.39 M€ ₂₀₁₄	
Total	2982.9 M€ ₂₀₁₄	

Table 3. Taxation in open cycle for all period of study.

In Figure 4 each tax distribution with respect to the total taxation is represented.

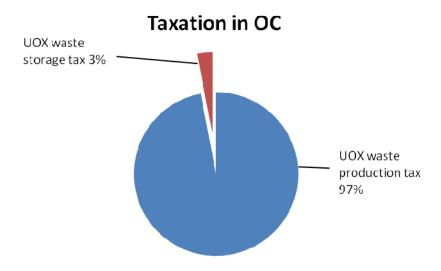


Figure 4. Each tax contribution to the total taxation in the open cycle.

As shown in Figure 4, the total taxation cost for open cycle is due, almost exclusively, to the nuclear fuel waste production tax for all the period of study.

In the case of the closed cycle, two tax rates are also applied. One is a tax on the fuel waste production at a rate of 2190 \notin_{2014}/kg_{UOx} the same as the open cycle. The other is a tax on the high activity vitrified waste from the reprocessing stage, with a total amount of 30,000 \notin_{2014}/m^3 . In this period of study, from 2014 to 2028, the total imposed taxation cost for production and storage for the closed cycle amounts to 3571.1 million in \notin_{2014} . A cost breakdown for each type of taxation is shown in Table 4.

Table 4. Taxation in closed	cycle for all period of study.
-----------------------------	--------------------------------

Taxation in Closed Cycle (M€2014)		
UOx waste production tax	2890.5 M€ ₂₀₁₄	
UOx waste storage tax	14.93 M€ ₂₀₁₄	
Total	2905.4 M€ ₂₀₁₄	

In the closed cycle case, unlike the open cycle case, the fuel legacy up until December 2013 must be taken into account. The assumption made is that the total used fuel accumulated is reprocessed together with the new generated fuel in the period of study. The storage taxation applied to the closed cycle starts being taken into account from year 2023, which is the moment that has been estimated as the one when the vitrified nuclear waste starts to come back to Spain after reprocessing in France,

in a constant and equal amount each year. Figure 5 represents the contribution of each tax mentioned to the total taxation.

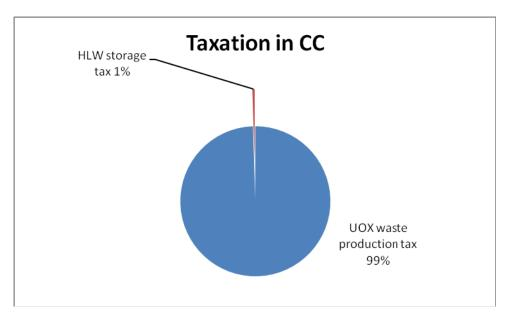


Figure 5. Each tax contribution to the total taxation in the closed cycle.

For the closed cycle, the storage taxation with respect to the production taxation is further reduced, with storage taxation constituting only 1% of the total taxation of the closed cycle in Spain. The storage tax is clearly insignificant compared to the fuel waste production tax in the closed cycle.

The total cost is defined as the sum of the management cost and the taxes imposed for each type of fuel cycle. Table 5 collects these results and shows the total cost for each cycle.

Cost	Open cycle	Closed cycle
Management cost (M€2014)	4320.86	4911.16
Total taxes (M€ ₂₀₁₄)	2982.89	2905.43
Total cost (M€ ₂₀₁₄)	7303.75	7816.59

Table 5. Total costs for each alternative through all period of study 2014–2028.

This cost, as explained before, has been calculated assuming that Spain will not receive any credits of the reprocessed material sale, because it is the worst-case scenario and the object of this study. Nevertheless, a parametric analysis of the variation of the total cost, if the material selling price was 25%, 50%, 75% and 100% of the real selling price estimated in this study, has been carried out. A comparison of the open cycle and various selling price percentages of the reprocessed material of the closed cycle is shown in Figure 6.

The figure shows that the open cycle alternative is more economic than the closed cycle alternative in Spain for the worst-case scenario, in which there are no profits from the reprocessed uranium and plutonium sales. However, the closed cycle becomes more profitable as the credits from the reprocessed uranium and plutonium sales increase toward the most favorable scenario, in which Spain obtains 100% of these credits.

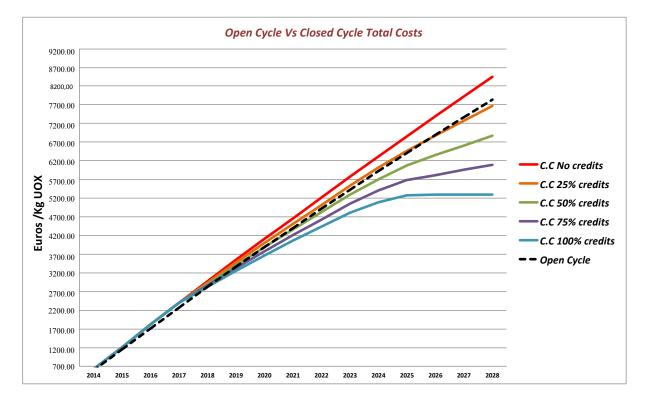


Figure 6. Comparative analysis of total cost for each alternative for the whole period of study.

4. Conclusions

In order to properly study the total cost for each fuel alternative (closed cycle and open cycle) it is necessary to analyze how the management cost and the tax charges affect each one of the alternatives:

• In terms of management cost of the nuclear used fuel, the closed cycle has a slightly higher cost than the open cycle. Particularly, there is a 12% difference, assuming that the management cost has been calculated for the worst case-scenario. This data is shown in Table 6.

		-	
Cost	Closed cycle	Open cycle	$\Delta cost$ (%)
Management cost (M€ 2014)	4911.16	4320.86	12

Table 6. Management cost for each fuel cycle alternative.

The management cost is made up of the cost of all stages the fuel goes through; from the extraction of natural plutonium to the final storage in a repository. These costs strongly depend of the type of cycle used. On the one hand, the open cycle has the storage cost of the fuel waste that comes from the reactor. On the other hand, the closed cycle has the cost of reprocessing fuel in a foreign country and the subsequent storage of the vitrified waste. However, as technology moves forward, new studies that look for improve both cycles are appearing and new technologies are being proposed and used. The estimates of the interim storage systems of nuclear used fuel are increasing while the reprocessing processes are optimizing their costs little by little. As a consequence, the management costs in the once-through option are increasing while the costs of the closed cycle are decreasing:

• Focusing on tax charges, the new Spanish "Environmental Measures and Energetic Sustainability" law imposes different taxes on each fuel cycle. As a result, the cost of the closed cycle is slightly lower than the cost of the open cycle in terms of tax charges. This difference is just 2.6%.

The tax charge distribution for both cycles is shown in Table 7. The values that appear in the table represent the total amount of tax charges for each cycle. These taxes are made up of the production of used nuclear fuel tax and the centralized storage tax. The production of used nuclear fuel is the same for both cycles, the tax difference only comes from the taxes due to the storage of the used fuel in the open cycle or the HLW in the closed cycle.

Table 7. Tax charges for the open and closed cycle. Source: Prepared by the author

Tax charges	Closed cycle	Open cycle	∆Tax Charges (%)
Total Tax Charges (M€ ₂₀₁₄)	2905.43	2982.89	-2.6%

• Analyzing the total cost of each cycle, which is a compound of the management cost and the tax charges, the difference between the closed and the open cycle has been decreased to just 6.6%, being the cost of the open cycle slightly lower. At this point, it is essential to highlight this is an estimation for the worst-case scenario, where Spain does not receive any credits for the reprocessed material.

If the credits obtained from the sale of reprocessed material are taken into account, the total cost of the closed cycle can decrease from 6.6% higher to be equal or even less expensive than the open cycle, as can been seen in Table 8.

Cost	Total cost (M€2014)	Closed-open cycle comparison
Open cycle	7844.5	0%
Close cycle (0% credits)	8458.7	7.83%
Close cycle (25% credits)	7667.4	-2.26%
Close cycle (50% credits)	6877.3	-12.33%
Close cycle (75% credits)	6088.0	-22.39%
Close cycle (100% credits)	5293.9	-32.51%

Table 8. Total Cost in terms of the cycle used and the credits obtained in the Closed Cycle.

For a better comparison, Figure 6 shows the evolution along the years of the total cost of the open cycle and the closed cycle in terms of credits obtained from the sale of reprocessed material:

- In conclusion, mainly due to the taxes imposed by the new Spanish law, the cost difference between the closed cycle and the open cycle options has been reduced substantially. Moreover, a cost difference smaller than 10%–15% it is not considered relevant, due to the existing degrees of uncertainty as well as the no addition of the DGR costs for both cycles. The essential part of these results lies in the fact that this small cost difference cannot be compared with all the advantages related to the use of a closed cycle instead of an open cycle in the actual Spanish scenario.
- There are two remarkable advantages of the closed cycle over the open cycle. One the one hand, the closed cycle results in a better usage of the energy potential of the actual nuclear fuel. Thanks to the reprocessing process, more usable plutonium and uranium can be obtained from

the nuclear waste, and this fact will increase by hundreds of years the time before the natural uranium reserves run out. On the other hand, regarding the centralized temporary storage (CTS or ATC in Spanish), the HLW waste generated by the reprocessing process in the closed cycle occupies less volume and has less energy potential than the used fuel considered as waste in the open cycle. This results in a higher storage capacity, in terms of residue volume, (before its saturation) for a CTS if it contains HLW than if it works with open cycle waste.

• In the near future, the use of fast breeder reactors, which can "burn" both plutonium and actinide elements, which make up the ultimate waste generated in the closed cycle, that nowadays needs to be vitrified and stored, will enable a "complete closed cycle", by reducing even more the amount of waste to a negligible quantity, and by resolving the issue of the management of used MOx fuel. The fast breeder reactors will encourage the consolidation of the reprocessing and recycling technologies, as nuclear fuel will enter in a continuous cycle where the plutonium and the transuranium elements will be used and no byproduct will need storage along the path. This type of reactor is currently economically unfeasible, but all the investigations being made nowadays are focused on making this new type of reactors a real and feasible option for the future of nuclear energy processing.

Conflicts of Interest

The authors declare no conflict of interest.

References

- 1. Council Directive 2011/70/Euratom of 19 July 2011 Establishing a Community Framework for the Responsible and Safe Management of Spent Fuel and Radioactive Waste; The Council of the European Union: Brussels, Belgium, 2011.
- 2. 6th Spanish General Plan of Radioactive Waste Management, C.II.1.3 Strategic Action Lines; Ministerio de Industria, Energía y Turismo: Madrid, Spain, 2006.
- 3. Hoögselius, P. Spent nuclear fuel policies in historical perspective: An international comparison. *Energ. Pol.* **2009**, *37*, 254–263.
- Nutt, W.M.; Duncan, Z.; Cotton, T. Prioritization criteria for the selection of used nuclear fuel for recycling. In Proceedings of the WM2011 Conference, Phoenix, AZ, USA, 27 February–3 March 2011.
- 5. Schneider, E.A.; Deinert, M.R.; Cady, K.B. Cost analysis of the US spent nuclear fuel reprocessing facility. *Energ. Econ.* **2009**, *31*, 627–634.
- 6. Recktenwald, G.D.; Deinert, M.R. Cost probability analysis of reprocessing spent nuclear fuel in the US. *Energy Econ.* **2012**, *34*, 1873–1881.
- 7. Bunn, M.; Fetter, S.; Holdren, J.P.; van der Zwaan, B. *The Economics of Reprocessing vs. Direct Disposal of Spent Nuclear Fuel*; Harvard University: Cambridge, MA, USA.
- 8. MIT. *The Future of Nuclear Power: An Interdisciplinary MIT Study*; MIT: Cambridge, MA, USA, 2003.
- 9. Park, B.H.; Gao, F.; Kwon, E.; Ko, W. Comparative study of different nuclear fuel cycle options: Quantitative analysis on material flow. *Energy Policy* **2011**, *39*, 6916–6924.

- 10. Ko, W.; Gao, F. Economic analysis of different nuclear fuel cycle options. *Sci. Technol. Nucl. Install.* **2012**, 2012, 293467:1–293467:10.
- 11. A Low Carbon Nuclear Future: Economic Assessment of Nuclear Materials and Spent Nuclear Fuel Management in the UK; University of Oxford: Oxford, UK, 2011.
- 12. Ramana, M.V.; Suchitra, J.Y. Costing plutonium: Economics of reprocessing in India. *Int. J. Glob. Energy Issues* **2007**, *27*, 454–471.
- 13. Zhou, Y. Why is China going nuclear? Energy Policy 2010, 38, 3755–3762.
- 14. Zhou, Y. China's spent nuclear fuel management: Current practices and future strategies. *Energy Policy* **2011**, *39*, 4360–4369.
- 15. OECD/NEA. *The Economics of the Nuclear Fuel Cycle*; OECD: Paris, France, 2013. Available online: http://www.oecd-nea.org/ndd/pubs/2013/7061-ebenfc.pdf (accessed on 17 April 2014).
- Soria, B.Y.M.; Mas, M.U.; Estadieu, M.; Lejarreta, A.V.; Echevarria-López, D. Recycling versus long-term storage of nuclear fuel: Economic factors. *Sci. Technol. Nucl. Install.* 2013, 2013, 417048:1–417048:7.
- 17. BCG. *Economic Assessment of Used Nuclear Fuel Management in the United States*; BCG: Boston, MA, USA, 2006.
- 18. De Roo, G.; Parsons, J.E. A methodology for calculating the levelized cost of electricity in nuclear power systems with fuel recycling. *Energy Econ.* **2011**, *33*, 826–839.
- 19. Hamel, J. An Economic Analysis of Select Fuel Cycles Using the Steady-State Analysis Model for Advanced Fuel Cycles Schemes (SMAFS); Energy Resources International, Inc.: Washington, DC, USA, 2007.
- Spanish Law 15/2012, 27 de Diciembre, de Medidas Fiscales para la Sostenibilidad Energética (Título II – Art- 17 bis) Modificada por la Ley 16/2013 de 29 de Octubre de Medidades Fiscales Medioambientales – Art. 10. Ministerio de Industria, Energía y Turismo: Madrid, Spain, 2012. (In Spanish)

 \bigcirc 2015 by the authors; licensee MDPI, Basel, Switzerland. This article is an open access article distributed under the terms and conditions of the Creative Commons Attribution license (http://creativecommons.org/licenses/by/4.0/).