TRABAJO FIN DE MÁSTER

CURSO ACADÉMICO 2021-2022



4th of ESO Didactic Programme:

A Road Trip across the USA:

Route 66.

Titulación de Postgrado: Máster Universitario en Profesor de Educación Secundaria Obligatoria y Bachillerato.

Autora: Beatriz Castejón Corral

Director: Jesús Sevillano Martín

Modalidad: TFM de programación. Inglés.

Fecha de presentación: 20 de Junio de 2022

INDEX

1. Abstract	1
2. Acknowledgements	2
3. Foundation	3
4. Legal Framework	4
5. Context Analysis	7
6. Objectives	10
6.1. General objectives	10
6.2. Specific objectives of the English subject	10
7. Key Competences	13
8. Contents	21
8.1. General contents	21
8.2. Specific contents	21
8.3. Unit Sequencing & Planning	22
9. Methodology & resources	29
9.1. Methodology	29
9.2. Resources	33
10. Evaluation criteria & learning standards	36
10.1. Evaluation criteria & learning standards	36
10.2 Evaluation procedures, instruments and grading criteria	42
10.3 Evaluation of the teaching practice and the Didactic Programme	46
11. Attention to diversity	47
11.1. Attention-Deficit/Hyperactivity Disorder and Dyslexia	48
11.2. Intercultural diversity and gender equality	49

12. Guidance and tutoring51
13. Complementary and extra-curricular activities
13.1. Complementary activities
13.2. Extra-curricular activities
14. Didactic Units
14.1. Didactic Unit 5: Amarillo & Tucumcari
14.2. Didactic Unit 6: Hualapai Indian Reservation, Bryce and Grand Canyons 95
15. Students' Guide: Unit 6
16. Annexes
Annex 1
Annex 2
Annex 3
Annex 4
Annex 5
Annex 6
Annex 7
Annex 8
Annex 9
17. Bibliography

1. Abstract

In this paper a Didactic Programme designed to be taught in 4th of ESO (Secondary Compulsory Education) will be developed. The Programme was specially created to be taught at the high school Enrique Tierno Galván, located in the neighbourhood of Orcasur, in the South of Madrid. Additionally, the Didactic Programme was developed following the State and the Community of Madrid regulations, as well as the high school project for the academic year 2021-2022.

With the aim of capturing the students' interest on the English language subject, this Programme follows the same theme across its units: *A trip across the USA: Route 66*. In each Unit, students will get the chance to learn more about one of the famous stops on the Route and the American culture. Furthermore, at the same time, they will work on their speaking, writing, reading and listening English skills.

Resumen

En este trabajo se desarrolla una Programación Didáctica destinada a enseñarse en 4º de la ESO en el instituto Enrique Tierno Galván, situado al Sur en Madrid, en Orcasur. Esta programación cumple con la normativa estatal y de la Comunidad de Madrid y cumple con el reglamento del instituto para el curso 2021-2022.

Con el fin de captar el interés de los alumnos en la asignatura de inglés, esta Programación sigue la misma temática a través de sus nueve unidades: la Ruta 66. En cada unidad, los alumnos tendrán la oportunidad de descubrir una parada en la famosa Ruta y de aprender más sobre la cultura estadounidense. Estos conocimientos se complementarán con actividades que permitirán a los alumnos desarrollar su expresión oral y escrita en lengua inglesa, así como su comprensión lectora y auditiva.

2. Acknowledgements

First of all, I would like to thank my tutor, Jesús Sevillano Martín, for carrying the map of this journey across the United States, and for guiding me when I was not sure about which route to take.

Second of all, I wanted to thank Rocío Stevenson Muñoz for believing in me before getting to know me, and for letting me apply a shorter version of this Didactic Programme at the I.E.S. Enrique Tierno Galván.

Finally, I would like to thank my family for taking me with them on their road trip across Route 66. Without them, this Programme would have been much harder to develop, and for teaching me to never stop travelling.

"If you want to know the truth of who you are, walk until not a person knows your name.

Travel is the great leveler, the great teacher, bitter as medicine, crueler than mirror-glass. A long stretch of road will teach you more about yourself than a hundred years of quiet introspection."

The Wise Man's Fear, Patrick Rothfuss (2012)

3. Foundation

The main goal of education, no matter its type (formal, non-formal or informal), is preparing students for their future lives, for the struggles and duties that come with adulthood (Ríos, 2020). For this reason, I believe that formal education must mirror life outside the classrooms. In order to achieve that, formal education must align forces with non-formal and informal settings. That way, teachers, together with students, will be able to build knowledge with a sense of purpose and a clear goal: to prepare students to be capable citizens of the world, citizens that are able to manage themselves (Coll & Miras, 2001).

The writer Oliver Sacks says on his book *The Man Who Mistook His Wife for a Hat and Other Clinical Tales* (1985) that "very young children love and demand stories, and can understand complex matters presented as stories". In my opinion, this strategy can also be applied to adults. Teachers must find the way of conveying the content of their subjects by adapting it to the interests of the students and challenge them to grow.

With that in mind, this paper aims at designing a dynamic Didactic Programme that sparks the students' interest while teaching them about the culture and history of the United States of America, and, more specifically, about Route 66: what it represents, its history and the stories and lives attached to this famous road. All this cultural knowledge will be developed and expanded following the specific content requirements established by the educational institution and the Spanish and Madrid's education laws.

I chose the topic of the Route 66 because it is a broad enough to cover particular areas of knowledge, such as literature, history or culture. Furthermore, I wanted to make the students live the English language, to make them feel closer to it and to show them that learning English is not only about grammar rules or vocabulary, but also about the culture and the people who live in English speaking countries.

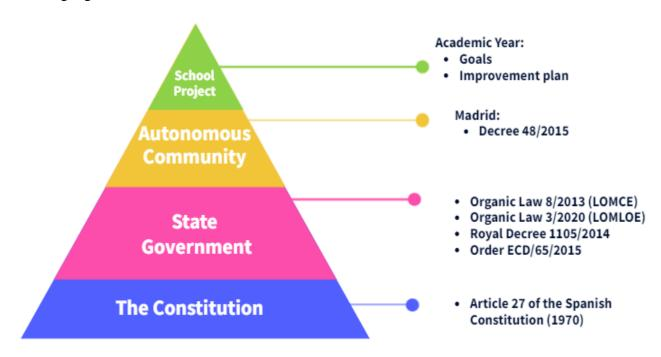
To sum up, throughout this paper, I will try to motivate the students and help them find a purpose to keep studying English. One of the most heard comments in the Spanish classrooms is that learning English does not make sense if you are not planning on travelling to an English speaking country. Hence, I decided to bring Route 66 to the class.

4. Legal Framework

With regards to Education, Spain follows a clear and structured legal framework. Thus, the following regulations are the ones that a Didactic Programme taught in Spain and the Autonomous Community of Madrid needs to comply with:

Article 27 of the Spanish Constitution (1978) recognizes education as a citizens' right for the first time in the Spanish legislation. Since the Education Organic Law of 1990 (Ley Orgánica 1/1990, de 3 de octubre, de Ordenación General del Sistema Educativo) education is compulsory between the ages 6 to 16 and, as a consequence, the education during that period is free of costs.

In Spain, the legal competences regarding education are divided between the State government and the Autonomous Communities. State laws are published in the Official State Gazette (*Boletín Oficial del Estado*) and the Education Laws of the Autonomous Community of Madrid, that is the city in which this paper is going to focus, are published in the Official Gazette of the Community of Madrid (*Boletín Oficial de la Comunidad de Madrid*). This Didactic Programme was developed according to the following legislation:



State Government

- Organic Law 8/2013 (Ley Orgánica 8/2013, de 9 de diciembre, para la mejora de la calidad educativa) (LOMCE): It is the educational framework currently in place. It regulates the educational system and, thus, the Compulsory Secondary Education.
- ❖ Organic Law 3/2020 (Ley Orgánica 3/2020, de 29 de diciembre, por la que se modifica la Ley Orgánica 2/2006, de 3 de mayo, de Educación) (LOMLOE): This Law is expected to replace the Organic Law 8/2013 completely by 2024. The changes introduced with the LOMLOE aim to update and improve the Organic Law 2/2006 (LOE). At this point in time, only some aspects of the Law have been applied, such as the evaluation criteria and the conditions for promoting to the next level of studies (Portal del sistema educativo español, 2021).
- ❖ Royal Decree 1105/2014 (Real Decreto 1105/2014, de 26 de diciembre, por el que se establece el currículo básico de la Educación Secundaria Obligatoria y del Bachillerato): This official statement establishes the standard curriculum for Compulsory Secondary Education and Baccalaureate studies.
- ❖ Order ECD/65/2015 (Orden ECD/65/2015, de 21 de enero, por la que se describen las relaciones entre las competencias, los contenidos y los criterios de evaluación de la educación primaria, la educación secundaria y el bachillerato): The current instruction that explains the connections between the competences, contents and evaluation criteria that must be met in the Elementary and Secondary Education and the Baccalaureate.

Autonomous Community of Madrid Regulations

❖ Decree 48/2015 (Decreto 48/2015, de 14 de mayo, del Consejo de Gobierno, por el que se establece para la Comunidad de Madrid el currículo de la Educación Secundaria Obligatoria): in this official statement, the Community of Madrid specifies the curriculum that students must complete during their Compulsory Secondary Education studies. The paragraph a) of the Article 8 establishes the core subjects, those that are compulsory for everyone attending high school. Being English one of them, the contents, evaluation criteria and learning standards are developed in the Annex I of the Decree.

School Project

The Didactic Programme described in this paper was created to be taught at the I.E.S. Enrique Tierno Galván. Thus, it must meet the goals established by the educational centre and the Improvement Plan developed for the academic year 2021-2022 in the General Annual Programme of the high school.

- ❖ Goals: throughout the academic year, these are the main goals that the educational centre wants to achieve:
 - Reduce drop-out rates and improve the students' academic achievements
 Improve the basic tools to measure the students' learning such as rubrics,
 scales and checklists.
 - 2. Create a better learning and working environment
 - 3. Boost team work and improve the coordination across departments.
 - 4. Build a better high school image
 - 5. Foster cooperation between families, teachers, students and the non-teaching staff.
 - 6. Increase the amount of activities done outside of the high school premises to build a better sense of community in the neighbourhood.
 - 7. Optimize the high school premises and its installations (2021, pp. 40-46).
- ❖ Improvement Plan: The I.E.S. Enrique Tierno Galván is committed to improve its performance, that is why all the goals mentioned above count with their own improvement plan that will be taken into account at the time of developing this Didactic Programme, such as motivating students to study by using tools to improve their self-esteem to support the achievement of Goal Number 1 or to foster the participation of students in the decision making process to support the achievement of on Goal Number 6 (2021).

5. Context Analysis

As it was previously mentioned, this Didactic Programme was created to be taught at the I.E.S. Enrique Tierno Galván, a public high school located in the South of Madrid, in Avenida de Andalucía 6, which is part of the Orcasur neighbourhood and the Usera district. In this particular case, the focus will be on the 4th year of Compulsory Secondary Education (*Educación Secundaria Obligatoria*) in which the students age range is between 15 and 16 years old, expect in very specific cases.

Most of the students that attend the I.E.S. Enrique Tierno Galván live in the Usera district, which has one of the highest unemployment rates in Madrid and it is one of the districts with the lowest average annual income in the city (Ayuntamiento de Madrid, 2019; 2022). Additionally, there is a significant amount of people that has not finished their Elementary studies and the rate of foreign population in 2021 amounted to 24.58 %. Most of the immigration that decides to settle in the Usera district comes from South America and Asia (Ayuntamiento de Madrid, 2021). In fact, Usera is known as the Chinese neighbourhood of Madrid.

Nonetheless, Usera is currently under development: the unemployment rate decreased during the period 2013-2019 (Gullió & Alcalá, 2019, pp. 34-37), and projects such as the Development Plan focused in the South and East of Madrid (*Plan de desarrollo del Sur y el Este de Madrid*), a Town Hall initiative to decrease the socio-economic gap between the Districts of the capital, are helping improve the neighbours living conditions (Ayuntamiento de Madrid, 2018). As a consequence, the socio-economic and educational level of the students' families that attend this high school is also ameliorating (EducaMadrid, n.d.-a).

Apart from Compulsory Secondary Education studies, the I.E.S. also offers Baccalaureate studies (Bachillerato) and Basic, Medium and Higher Vocational Training (Ciclos de Grado Medio, Grado Superior y FP Básica) focused in a wide range of topics, such as automation, electricity or IT studies (EducaMadrid, n.d.-b).

The high school has 1,352 students¹ from different nationalities, ethnicities and backgrounds. Furthermore, there are 85 students enrolled in the high school compensatory education programme and 15 students that need a non-significant curricular accommodation (*ACNEE*) (I.E.S. Enrique Tierno Galván, 2021).

Given the context in which the I.E.S. Enrique Tierno Galván is located, this institution focuses on trying to get the students and their families more involve in the high school day to day life and to strengthen its relationship with the outside world. This way, the school expects to improve the student's academic results and to tackle school leaving early issues and academic failure (I.E.S. Enrique Tierno Galván, n.d.). As an example of the high school's attempts to engage the students, a garden has been grown inside the institution premises as part of the Sustainable School Garden Network (*red de huertos escolares sostenibles*) developed by the Town Hall. Thanks to this, the students of 3rd of ESO can study Applied Botany as an optional subject. Furthermore, students are also encouraged to pick vegetables and create their own dishes (EducaMadrid. n.d.-c).

The students of Compulsory Secondary Education begin their lessons at 8:30 and finish at 2:30 if they do not have to stay for remedial classes. They receive English lessons four times per week and each period lasts 55 minutes (I.E.S. Enrique Tierno Galván, n.d.). The number of students per class changes depending on the level of education.

Regarding the people working at the I.E.S., the high school includes 120 teachers, 5 counsellors, and 8 people working as non-teaching staff (secretariat, head teaching office). The English Department is composed of nine people: seven English teachers and two language assistants from United States. (I.E.S. Enrique Tierno Galván, 2021). Aside from teaching English, the Department organizes different activities and trips with the objective of bringing the language closer to the students' daily lives. An example of this practice is the organization of a trip to Ireland with the students of 4th of ESO, in which they get to live for a week with an Irish family. Nonetheless, extracurricular and out-of-the-school activities will be dealt with in depth later on.

8

¹ This number is subject to change due to the fact that there are students that may come or leave the school in the middle of the school year.

As it was previously mentioned, this Didactic Programme is designed for students currently studying the 4th year of Compulsory Secondary Education. The class is composed of 29 students: 12 boys and 17 girls. From those students, two of them have ADHD and one of them has dyslexia. The contents and objectives of the Programme will not be changed for these students. However, exercises will be adjusted to their circumstances.

All this data has a deep impact in the way in which the English lessons are taught at the I.E.S. It is imperative to take into account the social and economical status of the students and their families at the time of creating this Didactic Programme, as well as the many issues that the students may face outside of the classroom, such being exposed to drugs; or to join criminal gangs, and the lack of parental control due to the families long working schedule.

6. Objectives

During the Compulsory Secondary Education, the students studying in the Community of Madrid must meet the goals specified by the Decree 48/2015. The Spanish education system distinguishes two types of objectives: General objectives, which refer to the contents and competences that the students must meet at the end of each school year, and specific objectives, which are those contents and competences acquired in a particular subject throughout each school year.

6.1. General objectives

According to Article 3 of the already mentioned Decree, this is the knowledge that the students must have acquired by the end of their Compulsory Secondary Education studies. These general objectives established in the Official Gazette of the Community of Madrid (Decreto 48/2015, de 14 de mayo, del Consejo de Gobierno, por el que se establece para la Comunidad de Madrid el currículo de la Educación Secundaria Obligatoria) can be found in Annex 1 to this document.

6.2. Specific objectives of the English subject

All of these goals will take an essential role in the teaching of the Didactic Programme. However, some of them will be practiced even more in depth, such as:

- ♣ Take charge of their obligations while respecting and being tolerant with each
 other. Students will develop their work cooperatively and help each other
 succeed. Furthermore, they will consolidate their knowledge on human rights
 and equal treatment.
- ♣ Get to know, value and respect the history, culture and artistic heritage of the United States of America (Decreto 48/2015, de 14 de mayo, del Consejo de Gobierno, por el que se establece para la Comunidad de Madrid el currículo de la Educación Secundaria Obligatoria).

Furthermore, based on the evaluation criteria and the learning standards established in the Decree 48/2014 in each Unit, students will acquire the following specific objectives:

UNITS	SPECIFIC OBJECTIVES
Unit 1: The journey begins	-To hold a formal conversation and be able to undertake administrative tasks in the English Language.
	-To write a formal letter asking for information.
	-To understand written and oral speeches regarding an administrative task (asking for information and booking a trip in a travel agency).
Unit 2: The arrival	-To express an opinion in writing in a clear and structured manner.
	-To understand the historic events that led to the Great Depression.
	-To organize and structure information in a coherent way to present the main ideas to the class.
Unit 3: Chicago	-To exchange information with classmates in a clear way.
	-To make use of digital tools to create a short clip in English.
	-To give advice and make assumptions in English in a coherent way and using simple sentence structures.
Unit 4: Pontiac & Joplin	-To understand and identify the American influence on some establishments of the city of Madrid.
	-To talk about day-to-day affairs related to transport in a clear and simple way.
	-To be creative and original in the presentation of a project.
Unit 5: Amarillo & Tucumcari	-To describe events and opinions using relative clauses.
	-To understand and identify the cultural aspects portrayed in a graphic novel.
	-To talk politely and clearly about a certain topic, showing respect for the opinion of other classmates and accepting other points of view.

Unit 6: Hualapai Indian Reservation and the Canyons.	 -To research and create a portfolio with information about indigenous cultures, their traditions and their history. -To present the findings of the team daily tasks in a clear, coherent and structured way. -To write about a travel proposal in the future using the right tenses and expressions
Unit 7: A detour to San Francisco.	 -To create an informal document selecting adequate information. -To research information and talk about historic events and anecdotes. -To know how to look for relevant information online and learn to identify misinformation.
Unit 8: Driving to Los Angeles.	 -To identify the main ideas expressed in an interview clip. -To be able to understand the main ideas and language structure of short and simple poetry. -To express opinions and ideas about equal rights and opportunities between genders.
Unit 9: Los Angeles	 -To create a CV following the Europass model. -To understand and be able to write a magazine article using the passive voice. -To take part in the creation of a short movie scene and enact it in class.

7. Key Competences

The Decree 48/2015 defines "competence" as the ability that students must acquire to be able to apply the contents that they will learn at every level of the secondary education in every subject. According to this Decree, there are seven different key competences that students must train in the secondary compulsory education (pp. 12-13).

These competences are developed in depth in Annex I to this document, which quotes Order ECD/65/2015 published by the Official State Gazette. Hereunder, the key competences will be developed while explaining how each of them is going to be trained in this Didactic Programme:

- a) Linguistic communication: this competence is one of the most relevant for the English subject. During the academic year, students will use the English language to communicate their ideas, solve problems and connect with their classmates. While doing so, they will work on the vocabulary and grammar structures learned in the different units. The Order EC/65/2015 establishes that linguistic communication must address these five components:
 - 4 A linguistic component, focused on the elements that form the structure of the language (semantics, grammar, phonetics, orthography, etc.). In each Unit of this Didactic Programme, students will study and practice different grammar and vocabulary skills that will help them develop this component. Furthermore, throughout the year, students will work on improving their pronunciation skills in the English language following the International Phonetic Alphabet, which they will study in Unit 1.
 - ♣ Being pragmatic in the discourse deliverance, which will be dealt with in every interaction by providing as much context as possible and showing the students the appropriate way to react depending on the circumstance in which the communication is taken place (written or oral communication; formal or informal contexts).
 - ♣ A socio-cultural component, which is composed by the student's conception of the world and the different cultures that live in it. As a foreign language, studying English provides the students the chance to expand their cultural knowledge and get to know the world from another perspective. This component

- will be present in all units, and students will get to propose solutions to certain hot topics and talk about their views on migration or indigenous rights in Units 5 and 6 respectively.
- A strategic component, in which students will have to analyze information, solve communication problems and improve their listening, reading, writing and speaking skills. Students will need to practice these component following different methods of information analysis. Furthermore, they will need to face difficult situations that they will need to solve using the English language. As an example, in Unit 3, students will participate in a searching contest in which they will need to ask for directions until they get to the final point where they will get a final prize. In addition, students will get to have an immersive experience when they travel to Ireland for a week. There, they will live with an Irish family. Thus, they will need to learn to communicate their needs and preferences in English.
- A personal component that focuses on the students' attitude, their motivation and their personality. This aspect of the linguistic communication will make a big difference at the time of evaluating the subject. On the one hand, during the academic year, students will have to work in different projects and perform dialogues in front of the class. These activities will require them to learn how to communicate, work together and trust each other. On the other hand, they will have to be creative to do activities such as writing an opinion column for a magazine. All these activities were developed to increase the motivation of the students and to bring the English language closer to their daily lives. Finally, the students' attitude towards learning and performing these activities has an important impact in their performance.
- b) Mathematical competence and basic science and technology competences: These competences —although it may seem that they are not at the core of language learning— are intrinsic parts of our daily lives and, as such, they also play a role in the development of this Didactic Programme. Throughout the units, students will study the impact of the weather in the land (Unit 2), they will learn about the fauna and flora of the Great Canyon and the Bryce Canyon, and they will discuss in a Public Debate Forum the use of "Indian" mascots in United States' high schools (Unit 6). Furthermore, they will deepen their knowledge about the automotive sector (Unit 4). Finally, in Unit

- 1, while asking for information for a trip at a travel agency, they will have to calculate the costs of making the trip.
- c) Digital Competence: in the era of technology, digital competences cannot be disregarded. Even though the resources available for the students that attend this high school also need to be considered, this Didactic Programme aims at teaching the students how to use specific tools with educational purposes, and to show the students how to communicate with others through the internet while teaching them how to recognize misinformation and select the right sources of information.

During the academic year, students will work with social media tools such as Tik Tok, they will be able to create projects in different tools such as Genial.ly or Canva, and they will make use of game platforms such as Kahoot and Wordle to review the content learned in the units. In Unit 1, they will learn to communicate formally via e-mail; in Unit 7 they will expand their technological vocabulary, and in Unit 9, the last unit of the Didactic Programme, they will create a CV in English online using the Europass model.

Finally, the teacher will try to give the students as much of the material and content taught in the Didactic Programme as possible in a digital form, and to teach it with the whiteboard in order to contribute to the digitalization plan of the I.E.S. Enrique Tierno Galván. Nonetheless, it is fundamental to take into account that students do not work with tablets in the classrooms, and that —even if I did not have access to the Self-reflection on Effective Learning by Fostering the use of Innovative Educational technologies or Selfie report—, the educational institution still needs to make a lot of improvements to reach an adequate level of digitalization.

d) Learning to learn: one of the main objectives of the school period is to teach students how to learn. By giving them different alternatives to complete an activity, they will be able to try various learning techniques and strategies that, later, they will be able to use in their futures. Additionally, it is fundamental that students learn how to organize themselves and adjust to different deadlines and, also, manage frustration. Acquiring these abilities is essential to build competent adults that can self-regulate and handle their emotions in a healthy way. In this Didactic Programme, students will practice a variety of learning strategies and activities both individually and in teams. For example, when working with a reading exercise, students will have the option to summarize the information by creating a mind map or graphic organizer with the main

ideas or writing a short summary about it. The objective of this variety of options is to motivate them to try new learning strategies while attending their differences. Even if they are learning the same contents, providing them with different options can help making the activity more dynamic.

e) Social and civic competences: students must be prepared to join a democratic

society as citizens with full and equal rights. Throughout the units, students will deal with different stories with which they will get to learn various strategies that will open their minds through complex discussions, such as human rights or migration. The I.E.S. Enrique Tierno Galván is located in an area with a significant cultural, social and economic diversity. Thus, such discussing topics as justice, immigration, tolerance,



(Khor, 2019, pp. 7-8)



equality and diversity is crucial to foster a positive climate both in and outside the high school premises. As an example, in Unit 2 students will learn about the impact of the Great Depression in the United States society and the consequences that it had worldwide. Furthermore, in Unit 5 students will read some excerpts of the graphic novel: *The American Dream? A Journey on Route 66. Discovering Dinosaur Statues, Muffler Men, and the perfect breakfast burrito*, written by Shing Yin Khor, an American citizen born in Malaysia

who decides to drive Route 66 with her dog. In her journey, she will remember her childhood and think carefully about the concepts of identity, nationality and her experience living in the United States (2019).

- f) Sense of initiative and entrepreneurship: this competence will be achieved through the completion of different exercises in each unit. Students will complete four team projects, in which the members of each team will have to solve problems and make decisions cooperatively. Furthermore, at the end of each project they will self-evaluate their performance and do a peer-assessment. They will also create their own newspaper magazine and practice their creativity while writing their own comic strip. Students need to learn how to take initiative and to work in teams cooperatively, as these competences are highly appreciated nowadays in the labour market and, in general, they are basic requirements to develop as a human being.
- g) Cultural awareness and expression: learning a foreign language is a good method to get to know other cultures: their history, traditions, cultural heritage and beliefs. The nature of this Didactic Programme, called a *Road Trip across the USA: Route 66*, will allow students to dive into the different cultures that cohabit in the United States, such as the American Indian population. Throughout the units, students will discuss about gastronomy —they will learn about the famous Chicago pizza in Unit 3—, cultural heritage —they will study the Beat generation movement in literature and its impact in Unit 8— and beliefs —in Unit 6, they will hear and discuss the legend of the formation of the Hoodoos located in the Bryce Canyon.

Moreover, in Unit 6 they will learn about the importance of biodiversity and the fight against climate change for some American Indian Tribes (Orden ECD/65/2015, de 21 de enero, por la que se describen las relaciones entre las competencias, los contenidos y los criterios de evaluación de la educación primaria, la educación secundaria y el bachillerato, pp. 6991-7002).

Finally, in the projects, students will be allowed to be creative in their presentations and to use the digital means (Genial.ly; Canva, etc.) they find the most appropriate to present their findings to the rest of the classroom, and they will be encouraged to express their ideas, emotions and experiences through different art forms, like in Unit 9, when they will enact a short movie clip with the help of the language assistant.

To sum up, the table below provides a summary of the key competences that are the most present in each unit of this Didactic Programme. This does not mean that the rest of the competences will not be trained in every unit; the table will only mention the ones that will take a leading role in the completion of each unit.

UNITS	KEY COMPETENCES
Unit 1: The journey begins	 Linguistic communication Learning to learn Mathematic competence and basic science and technology competences
Unit 2: The arrival	 Linguistic communication Mathematic competence and basic science and technology competences Learning to learn Social and civic competences Sense of initiative and entrepreneurship
Unit 3: Chicago	 Linguistic communication Digital competence Learning to learn Cultural awareness and expression
Unit 4: Pontiac & Joplin	 Linguistic communication Mathematic competence and basic science and technology competences Digital competence Learning to learn Sense of initiative and entrepreneurship Cultural awareness and expression
Unit 5: Amarillo & Tucumcari	 Linguistic communication Learning to learn Social and civic competences Sense of initiative and entrepreneurship Cultural awareness and expression
Unit 6: Hualapai Indian Reservation and the Canyons.	 Linguistic communication Digital competence Learning to learn Social and civic competences Sense of initiative and entrepreneurship Cultural awareness and expression
Unit 7: A detour to San Francisco.	 Linguistic communication Digital competence Learning to learn Cultural awareness and expression
Unit 8: Driving to Los Angeles.	 Linguistic communication Learning to learn Social and civic competences Cultural awareness and expression

Unit 9: Los Angeles	 Linguistic communication Digital competence Learning to learn Sense of initiative and entrepreneurship Cultural awareness and expression
---------------------	--------------------------------------------------------------------------------------------------------------------------------------------------------------------------------------------------

8. Contents

8.1. General contents

As it is established by Annex I of the Decree 48/2015 published in the BOCM, the study of a first foreign language in 4th of ESO involves teaching the following general contents, which are contained in Annex 2 of this document divided in different areas: comprehension and production of oral texts and comprehension and production of written texts (Decreto 48/2015, de 14 de mayo, del Consejo de Gobierno, por el que se establece para la Comunidad de Madrid el currículo de la Educación Secundaria Obligatoria).

8.2. Specific contents

Also detailed in Annex I to the Decree 48/2015, there are specific linguistic contents that the students need to acquire in the English language during the year and that are found in Annex 3 of this paper.

Taking all these contents into account, the next section of this paper will develop the Didactic Programme for the whole year and it will create a clear picture of how the classes will be distributed throughout the academic year.

8.3. Unit Sequencing & Planning

8.3.1. Unit sequencing

8.3.1.1 Conceptual contents

UNITS	CULTURE &	VOCABULARY	GRAMMAR	WRITING	LISTENING	SPEAKING
	READING					
UNIT 1: The journey begins	The Route 66. A general overview.	Travel	The present tense review. Present perfect: for, since, already, yet interrogative pronouns.	Write a formal e- mail asking for information about a trip.	The International Phonetic Alphabet.	Asking for information at a travel agency.
UNIT 2: The arrival	Reading. Chapter 1: The Grapes of Wrath. The Great Depression and the Dust Bowl.	The weather	Past simple and past continuous.	Opinion Essay- Chapter 1: The Grapes of Wrath	Movie clip The Grapes of Wrath	Compare the weather conditions. Madrid vs. Chicago
UNIT 3: Chicago	Emblematic places The Theatre, the Bean and the pizza.	Contest: What if we asked for directions? Chicago. Opinions and preferences (I love, I hate, it's too)	Give advice and consider possible scenarios. Conditionals (I and II)	Give an advice to a friend: studies and work in the theatre business.	How to cook Chicago's famous Pizza.	Tik Tok Video: Cooking Pizza.

UNIT 4: Pontiac & Joplin	Pontiac & Joplin. Pontiac Auto Museum.	Transports	Past perfect simple and continuous. Comparison: I Used to	Project: Instagram contest: take pictures during your visit to the Race's drive-in cinema and describe the surroundings.	Tucumcari: The Blue Swallow Motel. A short visit video	Compare what you knew before with what you have learned during this unit about transports. (<i>I used to</i>)
UNIT 5: Amarillo & Tucumcari	Excerpt of the graphic novel: The American Dream? A Journey on Route 66. Discovering Dinosaur Statues, Muffler Men, and the perfect breakfast burrito by Shing Yin Khor.	Literature	Description and identification of things, places and people. Relative pronouns. Relative clauses. Some/any compositions.	Description essay. Create your own comic strip about something you are passionate about. Write a report about building a stronger sense of community.	Song: Bruce Springsteen Cadillac Ranch. The meaning of The American Dream.	Describe a song, painting or picture that changed the way you thought about the world.
Unit 6: Hualapai Indian Reservation and the Canyons	The History of Hualapai Indian Reservation.	Culture, environment & traditions	Future simple: will/be going to. Future perfect continuous & future perfect simple	Project: research about an American Indian tribe: culture, history and traditions.	The Bryce Canyon and the myth of the Hoodoos formation.	Talk about a future trip that you will be doing together to an Indian Reservation.

Unit 7: A detour to San Francisco	The Fortune cookie: a San Francisco invention. St. Patrick's parade & Irish migration.	Life in the city, technology	Modal verbs.	Create a travel guid places in Route 66.	le with the must-see	Read and talk about an Alcatraz anecdote.
Unit 8: On the road	The Beat movement. History and poetry	Relationships & friendships	Reported speech		Prima talking about t and reformulate an ted speech.	Choose a poem or short story written by an author of the Beat movement and read it in class. You can also write your own!
Unit 9: Los Angeles	Top 10. Things to do in L.A.	The film industry	Passive voice	Project: Write a magazine column expressing your opinion about a new movie or book. Write your CV.	Song video clip. John Mayer: Route 66 soundtrack of the Cars Disney film.	Choose a movie scene and enact it!

8.3.1.2. Procedures and attitudes

Now that the conceptual contents are established, I will present the attitudes and procedures that the students will practice in the units:

Units	Procedures	Attitudes
Unit 1: The journey begins	-Mimic tongue positions and drills to improve pronunciation (International Phonetic Alphabet) -Writing e-mails -Role-play -Use examples as a basis to create new written and oral content.	-Practice self-confidence -Socially active -Work in teams -Self-expression improvement
Unit 2: The arrival	-Use the Dictogloss technique to understand and write the main ideas of the movie clip: <i>The Grapes of Wrath</i> (Anderson, M., Larsen-Freeman, D., 2011. p. 185) and the 1 st Chapter of the book. -Relate the content of the book with what is taught in the Geography & History subject (interdisciplinary learning) -Make use of a vocabulary graphic organizer to learn and study the weather vocabulary. -Present the main ideas of the project using visual support (Power Point, Canvas, Genial.ly, etc.)	-Develop empathy -Environmental awareness -Develop social conscience -Work in teams
Unit 3: Chicago	-Communicate clearly to ask directions -Analyze information -Speak competitively -Preparing a recipe following simple instructions -Make use of digital resources -Express opinions and give advices	-Work in teams -Develop sense of orientation -Practice self-confidence -Think critically
Unit 4: Pontiac & Joplin	-Collecting data -Synthesize information -Reformulate information -Photography -Present the main ideas of the project	-Socially active -Demonstrated leadership skills -Develop creativity and artistic skills -Appreciation for the cultural heritage of Pontiac & Joplin

	using visual support (Power Point, Canvas, Genial.ly, etc.)	
Unit 5: Amarillo & Tucumcari Unit 6: Hualapai Indian Reservation and the Canyons.	-Read a graphic novel -Analyze dialogues and pictures -Describe events, feelings and opinions using relative clauses using the right punctuationCreate their own comic strip -Write a report in a forum suggesting ways to build a stronger sense of community in their neighbourhood. -Data collection -Portfolio of the history of Hualapai Indian Reservations -Planning and summarizing information -Public Forum Debate -Present the main ideas of the project using visual support (Power Point,	-Cultural awareness -Empathy development -Curiosity and creativity -Show openness and respect for other cultures -Socially active -Think critically -Value and promote human rights -Show tolerance for other culturesEnvironmental awareness
Unit 7: A detour to San Francisco.	Canvas, Genial.ly, etc.) -Research information -Building sentences -Rephrasing -Read a text aloud with the correct pronunciation -Creating content using information previously studied.	-Develop curiosity -Demonstrate organization skills -Support other students in the learning processImprove digital skills
Unit 8: Driving to Los Angeles.	-Transcription -Summarize information -Rephrase and think critically -Talking about emotions: poems -Relationship and friendship vocabulary graphic organizers -Debates	-Practice creativity -Interest about literature -Develop literary sensibility -Value and promote human rights
Unit 9: Los Angeles	-Data collection and selectionSummarizing and structuring data -Writing magazine articlesActing -Present the main ideas of the project using visual support (Power Point,	-Practice self-confidence -Good organization skills -Work in teams -Develop creativity and artistic skills.

Canvas, Genial.ly, etc.)

8.3.2 Planning

According to the calendar published by the Community of Madrid for the academic period 2021-2022, students studying Compulsory Secondary Education begin their classes on September 8 and, if they have not failed any subject, they finish the school year on June 24 (EducaMadrid, n.d.-d).

Moreover, following the I.E.S. Enrique Tierno Galván Annual Didactic Programme, the school year 2021-2022 is divided in three terms:

❖ 1st term: September 8 - December 20

❖ 2nd term: December 21 - March 14

❖ 3rd term: March 15 - June 21 (2021).

Additionally, as it was previously mentioned, the students of 4th of ESO take four lessons per week of English (Monday, Tuesday, Wednesday and Friday) for a period of 55 minutes. Once per week, one of the language assistants also joins the class. In those classes he or she chooses three students to go to another classroom and talk about the subject being discussed in the regular class for 15 minutes. Usually, all the students get their turn to speak and practice English. Moreover, she usually prepares activities for special holidays and festivities in the English speaking countries, such as Saint Patrick's Day or Thanksgiving.

Taking into account all this information, together with the country's and city's holidays, the Units composing the Didactic Programme will be taught according to the following schedule:

COUNTRY & CITY HOLIDAYS
1 st term:
Holidays: October 11-12; November 9; December 1, December 7
Christmas Holidays: December 23 - January 10
2 nd term:
Holidays: February 25-28.
School trip to Ireland: March 14-20
3 rd term:
Holidays: April 8-18, May 2

Unit	Number of lessons per unit
Unit 1	7 sessions
Unit 2	7 sessions
Unit 3	8 sessions
Unit 4	7 sessions
Unit 5	8 sessions
Unit 6	7 sessions
Unit 7	7 sessions
Unit 8	8 sessions
Unit 9	7 sessions

This paper will focus and develop in depth didactic units 5 & 6. Pronunciation, which does not have a space in the Unit Sequencing, will be dealt with throughout the whole academic year depending on the difficulties shown by the students when they practice the International Phonetic Alphabet in Unit 1: Listening.

9. Methodology & resources

9.1. Methodology

9.1.1. Introduction

According to the Community of Madrid, the methodology applied to all syllabuses and teaching should be formed by the different methods, strategies and approaches in which the content is delivered to the students (Decreto 48/2015, de 14 de mayo, del Consejo de Gobierno, por el que se establece para la Comunidad de Madrid el currículo de la Educación Secundaria Obligatoria, p.12). Moreover, Order ECD/65/2015 which, as it was already mentioned, describes the connections between competences, contents, and evaluation criteria, specifies that the Spanish Education System must work with active methodologies that will help the student throughout their lives (p. 6991).

Currently, it would be impossible to teach the English language in Spain using only one or two specific methodologies. The requirements established by the legislation need an element of dynamism that can only be achieved by making use of diverse strategies. By doing so, teachers will increase their chances of finding the right techniques that work for their students—which could diverge completely from the ones that worked on previous year for students at the same level of studies (Anderson & Larsen-Freeman, 2011, pp. 9-12).

These facts do not mean that the study of language teaching methods must be disregarded or put aside —knowing the different language teaching methods provides teachers with a wide variety of approaches to learning that they can make use of whenever they need (Bell, 2007, p.143).

Thus, taking into account that this Programme will be developed for specific students that live in a particular context, the more teaching methods are used, the better chances of getting the students to learn and engage with the language.

Additionally, English has gained an essential role in our world and it is the main language used in technology and international relations. Therefore, English teachers need to make students aware of the significance that this language could have in their future careers (Renau, 2016, p. 82).

In order to make students feel motivated about the study of English, the Didactic Programme developed in this paper will not only centre its attention on the construction of the language, but also on the cultural, historical, and geographical aspects of the countries where English is the official language and, particularly, the United States.

In order to apply the different methodologies used in the Programme to the classroom, we also need to take into account the various types of learning strategies that students will be able to experience (p.229):

Constructivist model: Teaching is not a lineal and static process, but a dynamic activity in which the teacher, the student and the context keeps changing. That is why, when planning a Didactic Programme, we need to leave enough room to be able to adapt it to the circumstances (Coll, & Solé, 1993).

This Didactic Programme follows a constructivist approach to learning, which means that the protagonist of the learning process will be the way in which the students create the knowledge, and how do they learn and meet the different challenges in an active way: researching, planning and organizing while they make use of different tools and strategies (Gutierrez, 2003, p.39). Constructivism will be used by students with the aim of learning meaningfully so they completely understand the contents of the Didactic Programme (Coll, & Solé, 1993) through a series of projects in which they will have to organize their work, research information about a series of topics and present them to the class.

9.1.2 Learning types and approaches

Cooperative learning: this strategy involves students working in groups in order to improve collaboration in the classroom. They are encouraged to work together and help each other to complete a certain task (Anderson & Larsen-Freeman, 2011. pp. 234-237). This type of learning will be highly encouraged, among others, to complete Unit 2: *The arrival* as students work in groups in the English and History & Geography sessions or in Unit 3 when, as part of a contest, students will have to ask for directions to the language assistants and teachers as if they were tourists that just arrived in Chicago in order to get to the final prize.

Learning Strategy Training: students need to be trained in different learning strategies to find those that work for them. In the development of this Didactic Programme,

students will be introduced to different learning strategies that they will use throughout the units, such as drawing mind maps, summarizing, using graphic organizers, or the Dictogloss technique to understand and reformulate texts (Anderson & Larsen-Freeman, 2011. pp. 229-234).

Participatory approach: this Didactic Programme can open a lot of social questions that can be analyzed with the students in class. Migration, for example, will be discussed in Unit 5 with the reading of *The American Dream? A Journey on Route 66. Discovering Statues, Muffler Men, and the perfect breakfast burrito.* The rights of American Indian Tribes will be debated in a Public Forum in Unit 6, and students will learn about the history of woman's rights while talking about the Beat movement and the poet Diane Di Prima.

These issues will be discussed during the sessions through debates and discussions using the participatory approach, in which students talk about social issues that concern them, inviting the problems of the outside world into the classroom. Taking into account the social context of the neighbourhood in which the I.E.S. Enrique Tierno Galván is located, having a space in which they can openly talk about migration and woman's rights while practicing English, could help students connect in a meaningful way with their classmates. (Anderson & Larsen-Freeman., 2011. pp. 209-226).

9.1.3. Methodologies and activity types

In view of the above, this Didactic Programme will make use of different teaching methods. These are the ones that will predominate across the units:

Content-based instruction: The focus of this strategy is to learn specific content and, in our case, specific academic content inside the curriculum of 4th of ESO. Students will focus on learning certain topics rather than emphasizing the structure of the language (Richards & Rodgers, 2001). In the lessons of the Programme, that topic will vary depending on the Unit but they will all be connected to Route 66. The Content-based instruction approach will be mixed and developed together with other techniques in order not to disregard the grammatical and vocabulary aspects of the language that students should acquire during the academic year. In Unit 2, for example, students will work on an interdisciplinary project with the History & Geography department to get a closer look at the causes and the aftermath of the Great Depression and the Wall Street

Crack of 1929. In this Unit, the teachers of both subjects will be present during the classes and students will work in groups to complete the different activities proposed by the teachers.

Task-based language teaching: this method will be predominantly used in Unit 4, Unit 6, and Unit 9 (1st, 2nd, and 3rd term respectively). The task-based language teaching involves learning English by completing meaningful tasks. In these cases, before students start working on each activity, an example of a similar project with the new grammar and vocabulary aspects that need to be included will be presented and explained. By doing so, it is expected that students will focus on training these aspects of the language throughout the completion of their tasks using the examples presented by the teacher as a basis to develop their own work. Meetings with the teacher and periodical reports will ensure that the projects are being developed according to the instructions and, finally, students will evaluate their performance as well as the performance of their teammates (Anderson & Larsen-Freeman, 2011. pp. 192-193) (Renau, 2016, p. 85).

- Unit 4: students will visit the Race drive-in cinema in Madrid and take a look at
 the ambiance and the cars exhibited. They will take pictures of the elements that
 relate the most to Route 66 and they will present them to the rest of the class
 using the past verb tense.
- Unit 6: after learning about the Hualapai Indian Reservation history, students will research the history of a different Indian tribe, and develop a portfolio where they will present the tribe's culture, history, and traditions to the rest of the teams using the visual tool of their choice to accompany their presentation.
- Unit 9: students will write magazine columns using the passive voice and talking about a new blockbuster movie or book of their choosing. In the end, the columns will be put together to create a magazine that will be distributed in the school. Furthermore, this Unit will be co-taught with one of the language assistants, who will be present in the class throughout the whole unit. While the language assistant teaches students about life in Los Angeles and the cinema culture, in order to choose the movie scene that students will enact in class, the teacher will focus on helping students with the already mentioned writing assignment.

Inductive and deductive approaches: sentence structures and grammar rules will be taught mostly in an inductive way. At the beginning of each session, students will be given an activity that will include the teaching point they will learn on that day. Later on, at the time of presenting the conceptual content, students will think about that activity and induce the rule. Using this approach will enable the students to be more active in their learning process and they will be actively thinking about how the language is formed (Brown, 2007, pp. 18-19) (pp. 99-100). Nonetheless, in some instances the deductive approach will be used. For example, in the task-based units some sentence structures will be given to the students directly in the "pre-task" sessions, in which the teacher will provide the students with the requirements and instructions of the project that they will need to develop (Renau, 2016, p. 85).

Communicative language teaching: this strategy aims at getting the students to speak competitively and fluently. This method will be practiced in different units, as the students act in role-playing games, and take part in debates and discussions about different topics (Anderson & Larsen-Freeman, 2011, pp.152-165).

Immersion: In March, students will travel to Ireland and stay with local families for a week on the outskirts of Dublin. During this time, students will be fully immersed in the language. Thus, they will be practicing English full time (Renau, 2016, p. 84).

9.2. Resources

Teaching this Didactic Programme would be impossible without having access to the adequate resources.

Firstly, the teacher will make use of the following resources inside the school facilities:

- ♣ Playground to implement the contest (Unit 3)
- ♣ The school bus to take the students to Race's drive-in
- ♣ Printer and photocopier to print and make copies of the documents that will be later used in class, and to print the magazine students will create in Unit 9.

Secondly, these are the human resources that will be needed to support the main teacher throughout the school year:

- History & Geography teacher to implement the interdisciplinary unit (Unit 2)
- **↓** Volunteer teachers to help with the contents

- ♣ Language assistants to improve the students' pronunciation and speaking skills, and to co-teach Unit 9 with the teacher.
- ♣ Professionals from the Guidance Department to support the students throughout the school year

In addition, in order to teach properly, classes must be equipped with the following:

- ♣ Whiteboard and projector to be able to project the computer screen, and markers to write in it
- **♣** Computer with Internet access for the teacher
- ♣ Game Corner: one of the corners in the classroom will be reserved for students to play board games in English, such as Time's up, Who is it?, or Fast Words when they finish an assignment early.
- **♣** Tables, chairs and a clock and other classroom accessories

Secondly, the teacher will make use of different Communication and Information Technology tools to support the lectures and make the sessions more dynamic:

- ♣ Genial.ly: the teacher will use this tool to accompany the presentation of new information and provide instructions to the students.
- ♣ Youtube: used as a resource to watch videos. It will be used in listening exercises. For example, to analyze Bruce Springsteen song *Cadillac Ranch*.
- ♣ Official web pages: As students ride through Route 66, the teacher will use the web pages of different spots, such as the Grand Canyon and the Bryce Canyon national parks websites, where students will be able to watch the different landscapes.
- ♣ Educamadrid virtual classrooms: teachers and students will use the virtual classrooms to upload information about the different topics studied in each unit.
- Online dictionaries: during the sessions, students will be allowed to check online dictionaries such as Cambridge Dictionary and Merriam Webster in the teacher's PC.
- ♣ Wordle: in some sessions, students will create their own Wordle using the vocabulary learned in previous units for other classmates to solve.

♣ Portable computers provided by the high school for the students to perform the task-based learning activities.

Lastly, students will also be required to bring to class and make use of the following resources:

- ♣ Stationary items: pens, pencils, notebooks, markers, erasers, paper sheets...
- ♣ Cardboards, Canva, Genial.ly or Power Point to present their projects
- ♣ Access to the library to research information and to get access to a computer in case they don't have access to one at home.
- ♣ Mobile phone or camera on the day of the Race drive-in visit.
- ♣ If possible, although it is not compulsory, students could wear costumes for the role-playing and acting exercises.

10. Evaluation criteria & learning standards

The evaluation criteria and learning standards that students studying the 4th year of Compulsory Secondary Education must meet to be able to pass the subject are stated in the Decree 48/2015 published in the Official Gazette of the Community of Madrid and they are to be found in Annex 4 to this document.

The evaluation criteria will be based upon the already mentioned State, Community and the I.E.S. Enrique Tierno Galván regulations.

10.1. Evaluation criteria & learning standards

The evaluation criteria & learning standards established in the Decree 48/2015 will be distributed in each unit of the Didactic Programme considering the specific objectives and key competences that are going to be trained. The following table summarizes the evaluation criteria & learning standards that will get the most attention throughout the units:

UNITS	OBJECTIVES	COMPETENCES	EVALUATION CRITERIA	LEARNING STANDARDS NUMBER
Unit 1: The journey begins	 -To hold a formal conversation and be able to undertake administrative tasks in the English Language. -To write a formal letter asking for information. -To understand written and oral speeches regarding an administrative task (asking for information and booking a trip in a travel agency). 	-Linguistic communication -Learning to learn -Mathematic competence and basic science and technology competences	-Pronounce and intone the speech in a clear and comprehensible way even if the speakers need to repeat less familiar words and if they make mistakes in their utterances. -Use the orthographic and punctuation conventions of frequent use in a way that the message is understood, even if students are influenced by their mother tongues; know how to manage the basic word processing tools to correct orthographic mistakes when writing in a computer and adapt to common writing conventions on the Internet such as abbreviations.	1.2., 2.1, 3.4, 4.1, 4.7.
Unit 2: The arrival	 -To express an opinion in writing in a clear and structured manner. -To understand the historic events that led to the Great Depression. -To organize and structure information in a coherent way to present the main ideas to the class. 	-Linguistic communication -Mathematic competence and basic science and technology competences -Learning to learn -Social and civic competences -Sense of initiative and entrepreneurship	-Identify the essential information, the most relevant facts and the important details written in a medium-length, well-structured and neutral text. -Create well-structured and brief presentations using visual aid, such as Power Point, about an academic subject, organizing the basic information in a coherent way, explaining the key ideas briefly and clearly and answering simple questions from the audience in a clear and calm way.	2.1., 2.2., 3.6.

Unit 3: Chicago	 -To exchange information with classmates in a clear way. -To make use of digital tools to create a short clip in English. -To give advice and make assumptions in English in a coherent way and using simple sentence structures. 	-Linguistic communication -Digital competence -Learning to learn -Cultural awareness and expression	 Pronounce and intone the speech in a clear and comprehensible way even if the speakers need to repeat less familiar words and if they make mistakes in their utterances. Use the orthographic and punctuation conventions of frequent use in a way that the message is understood, even if students are influenced by their mother tongues; know how to manage the basic word processing tools to correct orthographic mistakes when writing in a computer and adapt to common writing conventions on the Internet such as abbreviations. 	2.2, 2.3., 4.6
Unit 4: Pontiac & Joplin	 -To understand and identify the American influence in some establishments of the city of Madrid. -To talk about day-to-day affairs related to transport in a clear and simple way. -To be creative and original in the presentation of a project. 	-Linguistic communication -Mathematic competence and basic science and technology competences -Digital competence -Learning to learn -Sense of initiative and entrepreneurship -Cultural awareness and expression	-Know and use simple vocabulary related to the use of transports and transport means. -Understand the key facts and relevant details of a clearly articulated discourse in which instructions to complete a task are provided.	1.4, 2.1., 2.2
Unit 5: Amarillo &	-To describe events and opinions using relative clauses.	-Linguistic communication	-Write brief or medium-long texts in paper or in a digital support about personal interests in a neutral, formal and informal register. The structure must be	2.4, 3.7, 4.6.


Tucumcari	-To understand and identify the cultural aspects portrayed in a graphic novel. -To talk politely and clearly about a certain topic, showing respect for the opinion of other classmates and accepting other points of view.	-Learning to learn -Social and civic competences -Sense of initiative and entrepreneurship -Cultural awareness and expression	coherent and simple; it must follow the orthographic conventions and show a reasonable control of the language expressions and structures. -Interact in a simple but effective way, creating clearly structure exchanges, using different usual methods or indications to take or give the floor to someone else, even if the help of another speaker is required.	
Unit 6: Hualapai Indian Reservation and the Canyons.	-To research and create a portfolio with information about indigenous cultures, their traditions and their history. -To present the findings of the team daily tasks in a clear, coherent and structured way. -To write about a travel proposal in the future using adequate language structures.	-Linguistic communication -Digital competence -Learning to learn -Social and civic competences -Sense of initiative and entrepreneurship -Cultural awareness and expression	-Incorporate to the oral speech the sociolinguistic knowledge acquired related to interpersonal relations and social conventions, selecting and giving the necessary information; considering the recipient's response to the communicative purpose; the subject being discussed and the communication method in which the presentation is taking place and expressing points of view and opinions with the required level of politeness. -Know and make use of the sociolinguistic aspects related to the living conditions (habitat, socioeconomic structures), interpersonal relations (occupational, educational, generational and institutional), and social conventions (values, attitudes), as well as general cultural aspects that allow them to understand the information and ideas present in the text.	2.1., 3.3., 4.3.
Unit 7: A detour to San Francisco.	-To create an informal document selecting adequate information.-To research information and talk about historic events and anecdotes.	-Linguistic communicationMathematic Competence and Basic Science and	-Carry out the required tasks for the communicative purpose, using adequate discursive patterns to initiate and finish a text adequately, and organizing information in a clear way; expanding on a specific topic with examples or summarizing when needed.	2.1., 3.5., 4.5.


	-To know how to look for relevant information online and learn to identify misinformation.	Technology CompetencesLearning to learnCultural awareness and expression.	-Write in a blog describing places to visit and expressing opinions in a lineal and coherent way, highlighting the relevant information and briefly justifying his point of view.	
Unit 8: Driving to Los Angeles.	 -To identify the main ideas expressed in an interview clip. -To be able to understand the main ideas and language structure of short and simple poetry. -To express opinions and ideas about equal rights and opportunities between genders. 	-Linguistic communicationLearning to learnSocial and civic competencesCultural awareness and expression.	-Identify the general sense, the essential information and the most relevant details of the well structured and informal interview to Diane Di Prima about the Beat Generation. -Show a good command of the English language, even if it is influenced by the students' mother tongue, when producing common syntactic structures and using them in a coherent and cohesive way to organize a speech in a simple but efficient way.	1.7., 2.4., 3.7

Unit 9: Los
Angeles

- -To create a CV following the Europass model.
- -To understand and be able to write a magazine article using the passive voice.
- -To take part in the creation of a short movie scene and enact it in class.
- -Linguistic communication.
 - -Digital competence.
 - -Learning to learn.
 - -Sense of initiative and entrepreneurship.
 - -Cultural awareness and expression.
- -Know, select and apply the most adequate strategies to write the CV and the short movie clip. For example, rephrasing structures according to others with the same characteristics and similar communication purposes or writing drafts.
- -Know how to apply the most adequate strategies to use in short, simple and structured dialogues, exploiting the resources available and limiting the communication to them; using simple tenses and starting over in case there is a disruption in the communication.

4.2, 4.5., 2.3.





10.2 Evaluation procedures, instruments and grading criteria

10.2.1 Procedures

At the beginning of the year, students will complete an initial test to assess their level of English. This test will provide the teacher an idea of which aspects of the language will need to be reviewed in depth during the year and in which skills the students excel. The results of this test will also provide a basis from which the teacher can evaluate and grade the rest of the assessments, and, in comparison to the final test, it will provide a clear picture of the students' evolution throughout the year.

Taking into account the methodologies and activity types mentioned in section 8, the following procedures are going to be used to evaluate the Didactic Programme:

- Unit tests: at the end of each unit, students will take a short test that will include the grammar, vocabulary, listening, reading and speaking exercises that they have practiced throughout the sessions. These short tests will not be done in units 2, 4, 6 and 9 as students are expected to apply what has been learned in their projects.
- **Projects:** as it was mentioned above, units 4, 6 and 9 will be evaluated through the completion of a project in which students will need to apply the content and strategies that were studied in the units, taking also into account what they had learned up to that moment. This strategy will be applied as well in the interdisciplinary project the students will have to complete in Unit 2. The oral presentation of these activities will be also assessed. Here, students will have to cooperate within their teams to be creative at the time of exhibiting their work.
- Oral presentations: each unit counts with a speaking section in which students will talk —individually, in pairs, or in groups at the time of debating or in their project teams— about different subjects. These oral presentations are conceived as an essential part of the subject because it is here where students get to practice the improvements they have made in pronunciation up to that point, and where they can make use of the structures that they have learned in the sessions.
- Homework: during the academic year, students will get different assignments to do at home, such as short writings, certain parts of their task-based assignments, or getting prepared for their oral presentations.

- Attitude towards learning in the classroom (participation and motivation): class work and the students' attitude towards learning English will be taken into account at the time of evaluating the students' performance. They are expected to be participative throughout the units, to show interest in the learning process and to collaborate; to address the rest of the students and teachers respectfully, and to show consideration and empathy during the debate or discussion sessions in units 5, 6 and 8.
- **Final tests:** at the end of every term, students will take a test in which they will practice all the contents and competences trained during those months. These tests will be accumulative. Thus, in the third semester, students must be prepared to do a test that will cover the entire Didactic Programme.

10.2.2 Instruments

First of all, oral presentations of the projects, and the speaking sections of the units and final tests will be evaluated using a rubric that will assess the level of the students in the below skills:

- ❖ Pronunciation and intelligibility: does the student show a good pronunciation of the words practiced in the classroom and can be communicate clearly?
- ❖ Fluency and repair skills: does the student stop often in the middle of a word? Is he aware and capable of fixing his mistakes?
- ❖ Use of grammar, vocabulary and sentence structures practiced in class (Harmer, 2019, pp. 419-420).

All these aspects will be punctuated on a scale from 1 ("needs more work") to 5 ("excellent").

Second of all, writing activities will follow the same process as oral assessments, but the elements assessed will be adapted:

- ❖ Content: did the student answer to all the questions asked and met the minimum number of words criteria?
- ❖ Communication: can the writing be understood? Does it follow a coherent order?
- Organisation: is the writing divided in paragraphs? Is the student writing clear, simple and easy to follow?

❖ Language: did the student used the vocabulary and grammar taught in class correctly? (Cambridge Assessment English, 2020).

Regarding the projects assessment, they will be evaluated using three different methods:

- 1. Self-assessment: students will receive a rubric that they will need to complete assessing their progress and work and providing a final grade to their performance. This type of assessment will count for 20 % of the grade.
- 2. Peer-assessment: the same rubric will be used by the students to assess the performance of the rest of the members composing the team. This type of assessment will count for 20 % of the grade.
- 3. Teacher's assessment: the teacher will assess the performance of the whole team using a different rubric. The written and oral parts of the projects will be assessed using the rubrics and scales previously explained. The teacher's assessment will count for 60 % of the grade.

The rubric that the students and the teacher will use to assess the performances will evaluate the following skills:

- ✓ Leadership
- ✓ Cooperation and conflict resolution
- ✓ Attitude towards learning and responsibility
- ✓ Knowledge, ideas and creativity

An example of this method of evaluation will be provided later in this document at the time of developing the Didactic Unit 6.

Furthermore, the students' attitude towards learning in the classroom will be assessed through an attitude scale, which can be found in <u>Annex 5</u> to this document and that will be completed by both the teacher —whose assessment will count for 10 % of the final grade in the units that are not evaluated through projects.

In this scale, the students and the teacher will have to indicate their level of agreement with 12 different items. A person whose answers are all marked with a "5. Completely agree" will be considered to have a really good attitude towards learning in the classroom (Morales, 2013; Muñoz, 2021a).

In addition, the accomplishment of the competences practiced during the development of each and every procedure will be assessed using a rubric. The teacher will complete one per competence at the beginning of the academic year and another one at the end of each term to evaluate the progress made by each student. An example of the rubric to measure cultural awareness and expression can be found in <u>Annex 6</u> to this document.

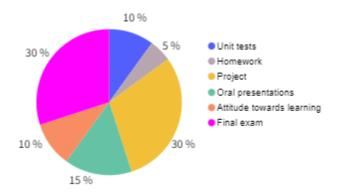
Lastly, when it comes to homework, the instrument used to make the assessment will change depending on the nature of the task. If it's a speaking or a writing assignment, it will be assessed using rubrics and scales, and if it's part of the project, it will be included in the preparation section. Additionally, the following facts will be taken into account at the time of grading homework:

- Did the student deliver the homework?
- **♣** Did the student meet the deadline?
- ♣ Did the student follow the instructions provided to complete the task?
- ♣ Did the student follow the requirements in terms of letter size and font, paragraph spacing and margins?

10.2.2 Grading criteria

These procedures will provide the final mark for each term according to the following percentage division:

Grading criteria: percentages per term



The evaluation will be done at the end of each term, and it will be accumulative and continuous to be able to assess as accurately as possible the progress each student has

made throughout the year. Thus, getting a passing mark in the 3^{rd} term will mean that the 1^{st} and 2^{nd} term are automatically passed as well.

In case students do not meet the criteria to pass the subject after the 3rd evaluation, they will have another opportunity of passing the subject by choosing between the following options:

- Taking a test that would cover the whole Didactic Programme.
- Researching and drafting an essay or creating a Power Point, Canva or Genial.ly presentation about the Beat Generation and one of its most important authors (200-250 words. In this assignment, students are expected to make us of all the content and skills practiced throughout the units. The student who gets the highest grade in this assignment will get to take home for the summer their preferred game in the game corner.

Finally, it is important to highlight that in the first session of the year, students will be informed about how the sessions are going to be distributed throughout the year, the methodologies that are going to be used, the way in which the classes and the projects are going to take place, what can they expect to find in the exams, the evaluation criteria and the evaluation procedures and the percentages that are going to compose the students final grade. By doing so, it is expected that all students know what to do and how to act from the beginning of the academic year to pass the English subject.

10.3 Evaluation of the teaching practice and the Didactic Programme

At the end of each semester, students will complete two anonymous rating scales. One of them will focus on gathering their opinion on the teaching practice and the other will be related to the Didactic Programme. Additionally, the teacher will also complete these documents based on what has been observed during the sessions: the methodologies, learning types and activities that have worked and those who have not, and why.

Considering the students' and the teacher's answers, the additional comments provided by the students and their performance, alterations can be made in the planning of the following terms.

11. Attention to diversity

When it comes to attention to diversity, Articles 15-19 of the Decree 48/2015 of the Community of Madrid (Decreto 48/2015, de 14 de mayo, del Consejo de Gobierno, por el que se establece para la Comunidad de Madrid el currículo de la Educación Secundaria Obligatoria) establish the regulation that must be followed by the education centres. These articles can be read in Annex 7 to this document.

Furthermore, Article 7.4 of the Order ECD/65/2015 states that the level of accomplishment of key competences must have the principle of attention to diversity into account (p.6990).

The Attention to Diversity Plan drafted by the I.E.S. Enrique Tierno Galván has different action plans depending on the level of adaptation required by the students. As it was previously mentioned in the context of the high school, the class of 4th of Compulsory Secondary Education is composed of 29 students: 12 boys and 17 girls. From those, two of them have ADHD and one of them has dyslexia. However, there are no students that require a significant curricular adaptation, which means that they won't need to take extra lessons or to be divided into different groups during the English lessons to pass the subject. Thus, the teacher, working closely with the Guidance Department, will provide the necessary support to all students in the classroom (I.E.S. Enrique Tierno Galván, n.d., p.5)

It is important to mention that the law highlights that the education centres must take into account the different learning paces of each and every student. In order to meet this requirement, the Didactic Programme developed in this paper offers different options to complete the same tasks so students can choose the method with which they learn better.

Furthermore, for those students that are fast-learners, the teacher will provide an extraactivity that will dive into the speaking, reading, writing, grammar or vocabulary sections learned in each unit. Those who complete these extra-activities will get the chance of taking a game from the Game Corner home for a week. Nonetheless, the units which consist of doing a project won't have an extra activity as students will be able to research and add extra information in their projects if they want to. In these cases, a final prize is given to the team that presents the best project at the end of the units. Lastly, the Didactic Programme also has available a series of complementary activities for the students that show difficulties with the subject and, depending on the difficulties that students show when they learn the International Phonetic Alphabet, students will also get a series of pronunciation reinforcement activities.

11.1. Attention-Deficit/Hyperactivity Disorder and Dyslexia

Two of the students that are going to follow this Didactic Programme are diagnosed with ADHD. One of them only has attention-deficit, but the other was diagnosed both with attention-deficit and hyperactivity disorder. In addition, another student has dyslexia.

- Students presenting attention-deficit symptoms have difficulties focusing on activities that require a lot of mental effort, they find it hard to organize or plan activities, and they might seem to be more passive in the classroom, whereas students with hyperactivity have problems sitting and concentrating on the same activity for too long. Additionally, sometimes their behaviour could become violent (Mena et al., 2006, p.2).
- Students with dyslexia experience problems spelling, reading and writing as it is hard for them to recognize certain words when they see them in the page, and they change the order of the letters when they write (American Psychological Association, 2022). These students can also experience problems in communication and stutter when they talk (Figueres & Navas, 2018).

In these cases, their symptoms will be taken into account at the time of organizing the classroom and the students sitting distributions. The class will not have excessive decorations to not distract the students and they will sit closer to the teacher to be able to support them better in their learning process. Also, the way of presenting the content and the activities performed afterwards will need to be adapted to these student needs, instructions will be motivating, simple, clear, and dynamic and they will be as short as possible, so students do not lose interest in what is being said.

Regarding the exercises, they will be adjusted, for example, by shortening the texts excerpts that will be read in class or asking the students highlight the key words to summarize a text so they can get a more visual picture of what is written (Mena et al., 2006).

The teacher will start teaching the Didactic Programme taking into account the knowledge each student already has of the English language with an initial test and build the knowledge from there. Students will take part of four different projects throughout the year and, to present them to the rest of the class, they will be able to use the digital or physical supports of their choosing. Thus, students that experience difficulties reading or writing could create their projects and presentation through audiovisual tools such as taping videos or using mind maps. Finally, the learning standards and evaluation criteria will also take into account these difficulties at the time of assessing the students level of achievements (Camacho-Conde & Filgueira-Álvarez, 2019, pp.260-261).

11.2. Intercultural diversity and gender equality

Currently, we live in an intercultural society in which a lot of people decide to migrate. Sometimes voluntarily, others because it is the only option available to start over. Whatever the reason, according to the Ministry of Inclusion, Social Security and Migrations of Spain, by the end of 2021 there were 6,007,553 foreigners with a valid registration certificate or a resident card living in Spain (2022).

Taken this information into account, the Spanish high schools should adapt their plans and Programmes to this reality to avoid cultural clashes. As Miquel Àngel Essomba highlights in his book *Liderar escuelas interculturales e inclusivas* (2019), schools must be culturally inclusive and promote intercultural diversity. The main goal of this Didactic Programme is that students get the chance to get to know new cultures without leaving the classroom. Furthermore, students will be encouraged to share their knowledge regarding other cultures, traditions and beliefs, present their ideas to the rest of the classroom. Additionally, they will think about the migration process and what it means to move to a new place and start over.

As teachers, we need to look at intercultural diversity as a bridge to getting a better understanding of the world with the students. Our goal should be to build a society that is open to change, that is respectful of others and that celebrates cultural differences.

Regarding the high school, The I.E.S. Enrique Tierno Galván is culturally diverse and counts with students coming from a great variety of countries.

As it was mentioned, this Didactic Programme was designed for students to be able to experience getting to know different cultures, traditions, ethnicities and walks of life without leaving the classroom. By doing so, students are expected to practice tolerance and respect; get to know their classmates and their backgrounds better, and improve their personal relationships.

Furthermore, it is fundamental to keep promoting gender equality in our classrooms. According to the Spanish Ministry of Equality, 47 women died in 2021 as a consequence of domestic violence (n.d.). Even if this number was lower than in previous years, it is still unacceptable. Consequently, from an early age, we need to show students that men and women can accomplish the same things and that they have the same rights and opportunities.

Intercultural diversity and gender equality are present in each unit of the Didactic Programme and, if they want, students will be able to share their own experiences and opinions in a series of debates and discussions that will take place throughout the academic year and, specifically, in Unit 5, when they read some excerpts of the graphic novel: *The American Dream? A Journey on Route 66. Discovering Dinosaur Statues, Muffler Men, and the perfect breakfast burrito*, as the author writes about the difficulties of getting to feel America as her home, and in Unit 8, where students will read about different poets of the Beat Generation, Diane di Prima and women's' rights.

12. Guidance and tutoring

The guidance and tutoring actions performed by the Guidance Department of the I.E.S. Enrique Tierno Galván aim at achieving the eight goals mentioned in the School Project section. This Didactic Programme will also contribute to the achievement of these objectives throughout its units, as all of them will contribute to better guide the students throughout their time in high school:

1. Reduce drop-out rates and improve the students' academic achievements

One of the main goals of this Didactic Programme is to make the learning process more interesting to the students. Students might decide to drop-out because they don't feel connected to the high school, because they lose interest on the contents being taught or because they think that studying is useless and it would be better to start working as soon as possible.

Taking all this information into account, *A trip across the USA: Route 66* was design to increase students' interest on learning English by introducing them to the American culture and doing activities that will enable them to experience the language by immersion, researching information, talking about personal experiences or asking their opinion on hot topics, students will be able to take ownership of their learning and to think about the impact of cultural diversity in our lives.

2. Improve the basic tools to measure the students' learning such as rubrics, scales and checklists.

This Didactic Programme has different rubrics and scales to measure the activities performed in each Unit. Each one of them was designed for a specific purpose, such as oral presentations, writings, projects, or students' attitude towards learning. These measuring tools were created in order to accurately measure students' performance. By using them, the teacher will be able to notice and address issues in the learning process as soon as possible. Furthermore, students will also get the chance to assess other students and to self-assess their performance, that way they will get a better view of what the teacher expects from them and they will be encouraged to take charge of their own learning and assessment process.

3. Create a better learning and working environment

Teachers and the Guidance Department must work together in order to obtain the best learning environment for the students, as well as the best working environment for the staff working at the high school. To accomplish it, open communication and teamwork among all the actors involved in the teaching and learning process are fundamental.

The Didactic Programme described in this paper deals with a lot of hot topics that could be difficult to talk about for some students, such as migration, the difficulties Indian American Tribes have faced across their history or the struggle to achieve women's rights.

Currently, addressing and talking about these types of subjects from a young age could help foster communication between students, which will also help them understand these subjects better. In order to avoid any issues, throughout the whole year, the teacher will do a weekly follow up with the Guidance Department to discuss the best way to address these subjects during the lesson in a sensitive way, and to address any issues that might come up in the classroom.

4. Boost teamwork and improve the coordination across departments.

This goal is directly related to the previous one. Boosting teamwork and improving coordination and cooperation between the different agents working at the high school will create a better learning environment.

In order to accomplish this goal, this Didactic Programme counts with Unit 2, in which students will have to do an interdisciplinary project that will involve the teacher from History & Geography. The teachers from both subjects will attend each other's lessons and together they will collaborate to support the students with their projects related with the Great Depression years.

Furthermore, this Didactic Programme will also make as much us as possible of the language assistants. They will help the teacher with the speaking part of the unit tests and one of them will co-teach the last Unit of the Programme, Unit 9.

These strategies will not only boost teamwork in the English department and improve cooperation between teachers from all specialities, but it will also help students to learn how to work in teams properly. It is usual to request students to work in teams in class and to help each other; however, not that often they are able to see the teachers doing

the same. Showing them that adults also work in teams, communicate, and cooperate with one another, will make the students realize the importance of being able to work together in the future.

5. Build a better high school image

In this subject, building a better high school image will be achieved by encouraging and motivating students to learn English and enjoy the process.

By riding the Route 66 Didactic Programme, students will experience different types of learning. They will not only do tests, but they will have projects, they will create their own comic strips and write an article for a magazine. The goal of trying different learning styles is that students learn what strategies work best for them and which don't so they know how to keep learning once they leave high school.

Furthermore, students will learn how to be an active part of society by discussing topics such as migration, indigenous rights or how an economic crisis could affect the population of a whole country and even the entire world. They will be able to discuss and debate with their classmates, thus getting a better picture of the reality and learning to respect each other's opinions.

Finally, by learning about different cultures and backgrounds, students will be encouraged to make their own decisions. To develop their projects, they will be given different choices to present their finding and ideas; they will also discuss about very different topics throughout the year: from which is the best kind of pizza in Unit 3 to which city they think is the best place to live in. Students will have to develop their own thoughts and opinions, and they will be encouraged to find their preferred ways to work and study. These strategies will allow them to get to know themselves better: their weaknesses and strengths, which will help them later in their professional careers.

6. Foster cooperation between families, teachers, students, and the non-teaching staff

Goals 3 and 4 would be impossible to achieve without taking the families into account. Throughout the year, students will be encouraged to take part in two extra-curricular activities that will require financial support from the families: the visit to the Madrid's drive-in will only require a small financial contribution; nonetheless, the trip to Ireland will be more expensive and it is expected that not all families will be able to afford the

trip. Both activities aim at bringing the English language closer to the students' daily life and that is why the English teacher should maintain close communication with the families and help them seek scholarships or financial aid if needed.

However, this is not the only reason why families need to be involved in high school activities. Families live with the students and they can notice if they have issues before the teachers do. That is why keeping a close contact with the families will enable them to know the students better: not only their issues, but also their wants and needs. Thus, teachers will then be able to personalize their teaching methods and tools in a more effective and personalized way.

For all these reasons, the English teacher will talk with the tutor of 4th of ESO to discuss the topics that are being addressed in the Didactic Programme and the two of them will agree on having three meetings —one per term— with the parents throughout the year in order to monitor the students' progress and address any possible issues.

7. Increase the amount of activities done outside of the high school premises to build a better sense of community in the neighbourhood

Taking the students outside of the high school premises is essential to their learning. As teachers, we need to be aware that students also learn outside of our classrooms and that experience is the best teacher of all. Thus, we need to let them experience the language outside of our lessons. This subject will contribute to the students learning process with two main extra-curricular activities. The first of them will be to go to the Race Drive-in cinema and to experience firsthand the Route 66 ambiance: the dinners and the cars being exhibit will give the students a better view of what the Route 66 represented it its heyday. Additionally, students will immerse themselves in the language when they travel to Ireland, where they will live in an Irish family for a complete week. This activity, will not only give the students the opportunity to practice English with natives, but it will also help them grow as people by being forced to be independent and to take control of their lives in most cases for the first time.

8. Optimize the high school premises and its installations

Throughout the units, students will perform some activities in different areas inside the high school premises to optimize their use. In Unit 3 they will do a contest in which they will use the playground and the hallways; and in all the units they will use the

Auditorium to present different projects or to enact dialogues or even movie scenes. The aim of the changes of sceneries is to keep students engaged and moving while they practice the language.

13. Complementary and extra-curricular activities

13.1. Complementary activities

Throughout the year, students will take part in a series of complementary activities that will take place during the usual English lesson:



Unit	3	Lesson	5 of 6	Group	4° ESO	Time	55 min	
Activity Name		t: What if		Class	English			
Focus: The fo	Name for directions? Chicago Focus: The focus of this activity is that students get to work together and manage themselves as if they were visiting the city of Chicago and they needed to find a series of emblematic buildings.							
Goal: The goal of this contest is that students follow the directions provided by the teachers and language assistants, and complete a series of conditional sentences hidden inside the high school premises to get to the final prize.								
Skills	■ Liste	ening 🗖	Speaking	□ Readi	ng 🗆 Wı	riting		
Systems	☐ Grammar ■ Phonology ☐ Lexis ☐ Function ■ Discourse							
Contents		tionals I & g for direct	II tions and fol	lowing ins	tructions			
Objectives or learning outcomes	Students will be able to: -Communicate as if they were in a foreign country and they know how to ask for information, help, explanations, or even to make a complaint or carry out an administrative task.							
Evaluation criteria	-Students pronounce and intone the speech in a clear and comprehensible way even if the speakers need to repeat less familiar words and if they make mistakes in their utterances.							
Previous	Studen	ts must m	ake use of the	he content	learned th	roughout t	he Unit: the	

knowledg	e		conditionals, how to ask for directi s and Chicago traditions.	ons, and s	ome emblematic
Materials		high sch -Volunta	` ' ' ' ' ' ' ' ' ' ' ' ' ' ' ' ' ' ' '	Playground, hallway and classroom.	
Procedure	es				
Timing	Sta	ge	Activity Description		Grouping
5 min	Inst & g	Whole class			
40 min	The	contest	Ss will have to follow the clues playground, the hallways an classrooms to get to the final prize. be a total of 10 clues that will be two types: 1. Language assistants and voluntee Ss will need to ask them for direct adequate grammar and pronunce exchange, the language assist volunteer teachers will give them they will need to solve to get to the state of conditional sentence hidden in different locations and state need to complete them correctly their answer to a language assistant they will get a clue to keep going.		
10 min	The	prize	The team that solves all the clues find a Chicago mug per person to reme journey.		

Choose a movie scene and enact it

Unit	9	Lesson	7 of 7	Group	4° ESO	Time	55 min
Activity		e a Hollyw		Class	English		
Name	or actre	ess for a da	y.				
Focus: This ac	tivity is	a celebrati	on of the en	nd of the re	oad trip. It	is the last	stop and the
students have v		_	•		-		•
the time they a			•				•
this exercise, c	_		~ ~		_		
scene from a n			_	_	I need to	be related t	o one of the
stops in the Ro	ute 66—	and enact	it in front of				
Skills	■ Liste	ning	Speaking	□ Readi	ng 🗆 Wı	riting	
Systems	□ Gran	nmar 🗆 I	Phonology	■ Lexis	□ Fu	nction \square	Discourse
Contents		•	film industr	•	1	.1 •1	11 ()
	-The Pa	assive voic	e (when giv	ing contex	t to the sce	ene they will	l enact)
	Student	ts will be a	ble to:				
Objectives							
or learning	-Take part in an informal conversation face to face in which information and different points of view are exchanged; they will be able to talk and						
outcomes		-					oics such as
		, music or					
	-Studer	nts know h	ow to apply	the most a	ndequate st	rategies to	use in short.
Evaluation	-Students know how to apply the most adequate strategies to use in short, simple and structured dialogues, exploiting the resources available and						
criteria	-		_		_		and starting
	over in case there is a disruption in the communication.						
Previous							lge acquired
throughout the year in this activity. However, students don't						n't need any	
monicage		specific previous knowledge to develop the activity.					
	_		d to accurate	• •			
Materials	character of the scene the students are Spaces The Auditorium						
	represe	nung.					

Procedu	Procedures							
Timing	Timing Stage Activity Description Groupi							
5 min	Introduction	Throughout the Unit, Ss will have had the chance to discuss and prepare which movie scene they want to represent with the language assistant. She will help them recreate the scene and giving it cultural and historical accuracy. To introduce the groups in the Auditorium, the language assistant will give a short speech about the work performed by the students.	Groups of 4 and 5					
40 min	Representations	Ss will enact their scenes. Meanwhile, the other groups will try to find out the scenes they are representing. This activity will be peer-assessed, which means that while students enact their scenes, the other groups will assess their performance following a rubric that can be found in the "additional materials" section below. The T and language assistant will also assess the students' performance through the same rubric.	Groups of 4 and 5					
10 min	Final discussion	The Ss, language assistants and T will talk about the different movie scenes and they will debate and try to find out to which film the scenes represented belong.	Whole class					

Additional material:

Name of the group assessed:		(Rlo	nco 2008		Enact a	Los Angeles movie scene Directorate G		· Education
	Final grade:	(Dia	inco, 2006		, ,	Youth, 2019,		. Education,
	PEER-ASSESSMEN RUBRIC	T	Needs more work 1	Regular 2	Good 3	Very good 4	Excellent 5	Comments
	The dialogues of the scene Ss are enacting and coherent.							
	The members of the communicate using verbal and no language.							
INDICATORS	The members of the gaware of their mistathey are capable correcting during performance.	akes and						
	The representation minstructions and established by the language assistant.	rules						
	The costumes are accuit is possible to possible movie in its time and possible to possible	lace the						

13.2. Extra-curricular activities



Unit	4	Lesson	5 of 7	Group	4° ESO	Time	3 hours	
Activity Name		& the Ro	: Madrid's ute 66	Class	English			
prepare in thi vocabulary rela	Focus: The focus of this activity —which is part of the project that students will need to prepare in this Unit— will be to practice writing in the past and to acquire new vocabulary related to transport by taking pictures of an element of their choosing related to Route 66 in Madrid's Drive-in. Students will need to describe the element and write a story about it.							
Skills	☐ Liste	ning 🗖	Speaking	□ Readi	ing 🗖 Wr	iting		
Systems	□ Gran	nmar 🗆 I	Phonology	■ Lexis	□ Fu	nction \square	Discourse	
Contents		ort vocabı mple and p	ılary past continuc	ous				
Objectives or learning outcomes	-Create Power I	Point, abou oherent wa	etured and br	nic subject ng the ke	t, organizin ey ideas b	g the basic riefly and	aid, such as information clearly and calm way.	
Evaluation criteria	-Students know and use simple vocabulary related to the use of transport and transport means. -Students know and use sociolinguistic aspects related to the living conditions (habitat, socio-economic structures), interpersonal relations (occupational, educational, generational and institutional), and social conventions (values, attitudes), as well as general cultural aspects that allow them to understand the information and ideas present in the text.							
Previous knowledge		In this activity, students will apply the knowledge they have been acquiring throughout Unit 4. No previous knowledge is required.						

Materials	-Cameras (mobile phones or camera; the high school will also offer a camera per group)Classroom material (notebook, pens, pencils, etc.).	-Drive-in: Autocine Race, Madrid -Classroom
-----------	-------------------------------------------------------------------------------------------------------------------------------------------	------------------------------------------------------

Price per student: 5 €

Procedures					
Timing	Stage	Activity Description	Grouping		
60 min	Instagram contest	As part of the unit's project, Ss will take pictures of one or two elements in the Drive-in that they think relates somehow to Route 66. First, they will take a picture of one of the vehicles and point out its different parts (rearview mirror, trunk, etc.). Second, Ss will choose an element of the Drive-in related to Route 66 and they will tell a story about it using the past forms studied in class.	Groups of 4 or 5		
120 min	Movie time	Finally, Ss will watch a movie in the drive-in. Occasionally; the drive-in shows classic movies such as Grease or Mamma Mia. The T will try to schedule the activity for one of these days. If possible, it would be good that the movie includes a road trip. The ideal movie to watch would be Little Miss Sunshine, as parts of the movie were film in Route 66 and it is appropriate for their age (Route66guide.com, 2022).	Whole class		

Once the Unit is over and Ss present their projects, they will vote for the best picture without knowing which group does it belong to. Once the votes are counted, the winner team will get 4 or 5 tickets to watch another movie at Madrid's drive-in.

Here are some examples of the type of pictures and titles of stories the students could write about in their projects:

1. The story of Thelma and Louise. What is their story? What was their route? What type of car did they drive?



2. The movie *Cars* and its relation to Route 66. Which places of the Route appeared in the first movie? How are the cars in the story connected to the Route? What is the story about?









3. Choose at least three Route 66 plates in the drive-in and tell their story. What do they represent? Why were they made?



A trip to Ireland

Unit	Between lessons 6 & 7	Group	4° ESO	Time	1 week (14- 20 March)
Activity Name	A week in Ireland.	Class	English		
Focus: Taking into account the topic in which this Unit is immersed, it would have been great if students could have gone to Chicago or another stop of Route 66 in order to experience the Unit. Nonetheless, Ireland is a cheapest and more realistic option. Once there, the Ss will stay in an Irish family so they will be fully immersed in the culture. In addition, Ss will spend St. Patrick's day and they will be able to celebrate Irish culture. Back in Spain, the teacher will spend a day talking about Irish history and how St. Patrick's day is celebrated in Chicago and San Francisco, which will be the next stop in the road trip.					
Skills	■ Listening ■ Speaking ■ Reading ■ Writing				
Systems	■ Grammar □ Phonology ■ Lexis ■ Function ■ Discourse				
Contents & previous knowledge	-All of the English knowledge acquired throughout their lifetime.				
Objectives or learning outcomes	Students will be able to: -Communicate in a foreign country and they know how to ask for information, help, explanations, or even to make a complaint or carry out an administrative task.				
Price	800 € (scholarships and financial support will be available for those families that cannot afford the trip)				

14. Didactic Units



14.1. Didactic Unit 5: Amarillo & Tucumcari

As it was previously mentioned, this unit revolves around the reading of some excerpts of the graphic novel *The American Dream? A Journey on Route 66. Discovering Dinosaur Statues, Muffler Men, and the perfect breakfast burrito*, written by Shing Yin Khor (2019). The Unit, which will be developed in the second semester, will be divided in eight sessions: the first five will be dedicated to learning the content, in the sixth, students will review what they have learned, and there will be two unit tests focused on the different language skills: listening, speaking, reading and writing. Furthermore, the unit tests will also include a grammar and vocabulary assessment to test the students' comprehension and understanding of grammar rules and new terms acquired throughout the Unit. Regarding the speaking, this part will be assessed individually with an activity proposed in lesson 4.

Each day, students will get to work on a series of activities in 6 groups of 4 and one group of 5. It is important to mention that the students cannot always work with the same people, groups must change every day.

Unit	5	Lesson	1 of 8	Group	4° ESO	Time	55 min
Topic / Session Title		U 1	novel &	Class	English		
Focus : This lesson focuses on introducing the graphic novel <i>The American Dream? A Journey on Route 66. Discovering Dinosaur Statues, Muffler Men, and the perfect breakfast burrito by Shing Yin Khor</i> as a way to talk about finding a sense of belonging, the different visions people has of America and literature.					the perfect		
Skills	☐ Listening ■ Speaking ■ Reading □ Writing						
Systems	□ Gran	nmar 🗆 I	Phonology	■ Lexis	□ Fu	nction 🗖	Discourse
Contents	-Vocabulary related to literature: genres, phrasal verbs and expressionsReview: Opinion expressions and linkers						
Objectives or learning outcomes	Students will be able to: -Understand and identify the general message in short literary excerpts. In this case, in a graphic novel. -Take part in an informal conversation in which different opinions and points of view are expressed in a clear and simple way.						
Evaluation criteria	-Identify the general sense, the essential information and the most relevant details of the content in a graphic novel. -Show a good command of the English language, even if it is influenced						

		by the students' mother tongue, when producing common syntactic structures and using them in a coherent and cohesive way to organize a speech in a simple but efficient way.			
Previous Landwide Revious Landwiedge		Students are expected to make use of the knowledge acquired in previous units: -Opinion expressions and linkers, learned in Unit 2 to express their opinion about the graphic novel excerpt -The International Phonetic Alphabet, when reading aloud.			
Evaluation criteria		-Students express their opinion clearly and using adequate linkers and expressions when discussing about the graphic novel.			
Materials		American I Discovering Men, and the -Vocabulary -Genial.ly presentation of the Unit) -Classroom pencils, etc.	presentation (the same will be use in all the sessions + Students' Guide material (notebook, pens,	Spaces	Classroom
Procedures	S				
Timing		age	Activities (T / S role)	Grouping	
5 min Introduction		troduction	T gives the Ss a brief review of the places they have visited until now; which cities are they going to visit in Unit 5 —Amarillo & Tucumcari— and what are they going to work on in the next sessions.		s o
20 min	Reading		Ss will read pages 1-17 of the graphic novel <i>The American Dream? A Journey on Route 66. Discovering Dinosaur Statues, Muffler Men, and the perfect breakfast burrito.</i> These pages will give Ss the necessary context to follow the story throughout the Unit.		1 5, t e

_

 $^{^2}$ The excerpts that will be analyzed during the Unit will be provided in Session 1 by the teacher. From then on, student will be responsible to bring them to class.

		Here, Shing explains her childhood and the concept of America she grew up with in Malaysia. Then, she moves on to describe her future journey on Route 66 (2019). To make it dynamic, all the Ss stand up and, in line, each one reads one strip. That will also give the T the opportunity to notice any potential problems with pronunciation.	
10 min	Practice	The T will give the Ss a Worksheet with 5 comprehension questions about the text and 4 activities related to literature vocabulary (genre; useful phrasal verbs and expressions) that students will have to fill in.	Groups of 4 and 5
5 min	Presentation	The T will correct the exercises with the Ss and the contents will be presented to the Ss.	Whole class
15 min	Discussion	Together, Ss will discuss in groups about some of the ideas of this fragment of story through a series of questions given by the T. and, finally, each group will share their thoughts with the rest of the class.	1. Groups of 4 and 5 2. Whole class

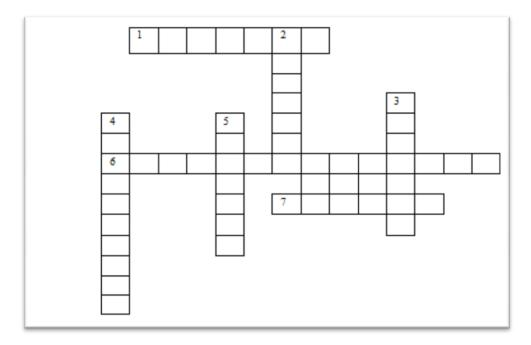
Additional material:

Worksheet 1. Literature

- 1. In groups, answer the following questions about the graphic memoir *The American Dream? A Journey on Route 66. Discovering Dinosaur Statues, Muffler Men, and the perfect breakfast burrito* by Shing Yin Khor.
 - ♣ Which are the characteristics of the two Americas that Shing knew in her childhood?
 - Which feeling has stayed with Shing for decades?
 - Which States is Shing going to drive past on her Road Trip?
 - ♣ What does "pilgrimage" mean?
 - What things does Shing include in the Los Angeles bubble?

2. Match these literary genres with their definition according to Cambridge Dictionary (Cambridge University Press, n.da):						
1. Thriller	A. A short piece of writing on a particular subject, especially one done by students as part of the work for a					
2. Graphic novel	course.					
3. Essay	B. A style of writing, films, art, etc. that mostly represents life as it really is but					
4. Biography5. Magical Realism	with some events or features that are magical or supernatural.					
6. Fiction	C. Relating to a very bad or unfair society in which there is a lot of suffering, especially an imaginary					
7. Dystopian novel	society in the future, or to the description of such a society.					
	D. A book, play, or film that has an exciting story, often about solving a crime.					
	E. The life story of a person written by somebody else					
	F. A book containing a long story told mostly in pictures but with some writing.					
	G. The type of book or story that is written about imaginary characters and events and not based on real people and facts.					

3. Complete the crossword with different literary genres taking into account the definitions below, taken from Cambridge Dictionary (Cambridge University Press, n.d.):



ACROSS

- 1. A BOOK, FILM, OR PLAY, ESPECIALLY ABOUT A CRIME OR A MURDER, WITH A SURPRISE ENDING THAT EXPLAINS ALL THE STRANGE EVENTS THAT HAVE HAPPENED.
- 6. BOOK, FILMS, OR CARTOONS ABOUT AN IMAGINED FUTURE, ESPECIALLY ABOUT SPACE TRAVEL OR OTHER PLANETS.
- 7. POEMS IN GENERAL AS A FORM OF LITERATURE

Down

- 2. A STORY ABOUT LOVE
- 3. A MOVIE BASED ON STORIES ABOUT LIFE IN THE PART OF THE US WEST OF THE MISSISSIPPI RIVER WHEN WHITE PEOPLE BEGAN GOING THERE TO LIVE IN THE 19TH CENTURY.
- 4. CONNECTED WITH STUDYING OR REPRESENTING THINGS FROM THE PAST.
- 5. A TYPE OF STORY OR LITERATURE THAT IS SET IN AN IMAGINARY WORLD, OFTEN INVOLVING TRADITIONAL MYTHS AND MAGICAL CREATURES AND SOMETIMES IDEAS OR EVENTS FROM THE REAL WORLD, ESPECIALLY FROM THE MEDIEVAL PERIOD OF HISTORY.
- 4. Choose the correct idiomatic expression to complete each sentence:

1. At first sight, James seemed so relaxed and calm but actually he is a very nervous person, always moving around
a) He is an open bookb) He does everything by the bookc) You can't judge a book by its cover.
2. I, but still I am not able to pass Math. Perhaps I should just give up and change specialties
a) I am an open bookb) have tried every trick in the bookc) I have read between the lines
3. Lucas, you can always tell what he is thinking!
a) does everything by the bookb) is a bookwormc) is an open book
4. Jane is always in the library reading, she!
a) is a bookwormb) hits the booksc) tries every trick in the book
5. I would love to go to Toledo this weekend. Unfortunately, I need to
a) hit the booksb) read between the linesc) judge a book by its cover
6. He is been feeling very sad lately, I'd say he and Paul are not in good terms.
a) trying every trick in the bookb) being a bookwormc) reading between the lines
7. The instructions for the assignment are quite clear. If we we will finish in no time.
a) hit the booksb) go by the bookc) try every trick in the book
5. Link verbs and prepositions to create phrasal verbs and complete the following

sentences, adapt the time of the verbs when necessary:
Give through Read up Read up Pick over Look up
1. We each other's short stories looking for grammar and spelling
mistakes before submitting them to the contest.
2. I ten books for only 10 £ at the flea market!!
3. My mother the teacher's note real quick and congratulated them for
my grades.
4. I don't usually reading books, even if I don't like them, I am really
persistent.
5. John had to all the information he could find on Greek myths for his
paper.
6. In your groups, discuss and answer the following questions.
♣ What vision of the United States do you have? Do you agree with Shing's in her
description of the two Americas?
♣ Do you also try to search for something better in the things you do? Provide an
example and give the reason why you do it (in the practice of your favorite
sport, while writing or painting, etc.).
≠ If there were a Route 66 in Spain. Which cities, towns and attractions do you
think would be included?

Unit		5	Lesson	2 of 8	Group	4° ESO	Tim	1e	55 min		
Topic	/	The (Cadillac	Ranch &	Class	English					
Session 7	Γitle	relative	pronouns								
Furtherm located of	Focus: This lesson will focus on the study of relative pronouns and relative clauses. Furthermore, students will get to know the history of the Cadillac Ranch, a work of art located on the outskirts of Amarillo, Texas (Janke, 2018). Finally, students will be encouraged to think about the importance of art in their lives.										
Skills		■ Liste	ning \Box	Speaking	□ Readi	ing 🔳 W	riting				
Systems		■ Gran	■ Grammar □ Phonology □ Lexis ■ Function □ Discourse								
Contents	S			s and clause	es						
Objectiv or lear outcome	rning	-Make	-	ble to: ns of unders people and t	_	_					
Evaluati criteria	on	Even if	-	to repeat a s	-		_		ive manner. he thread of		
Previous knowled			. However						omplete this h knowledge		
		-The Ca	adillac Rar	nch workshe	et						
		-Genial	.ly present	G1							
Material	S	-Classr	room material (notebook, pens, Spaces (sroom		
		pencils	, etc.)								
Procedu	res										
Timing	Stage	e	Activities						ouping		
15 min		ire and		ill introduc	e the Ss	to The C	adillad	e Wl	nole class		
	histo	гу	Ranch. Ss will r	ead pages	97-103 &	108-112	of the	e			
			The Ame	rican Drean	ı? A Jourr	ney on Roi	ıte 66				
				ing Dinosa perfect bro		00					
				tegy as in th	•		ig un	-			
	In the first section, Shing talks about her										
	in Texas and the culture of the State; in the second one, she talks about The Cadillac Ranch										
				this piece o							
15 min		ussion relative ouns	bridge to students	omplete an a introduce re will discuss ed questions	elative pro in class ar	nouns. Lat	er,	Gr and	oups of 4 d 5		

5 min	Presentation	The T will explain the use of the relative pronouns to Ss.	Whole class
10 min	Song	Students will complete the lyrics to the song Cadillac Ranch by Bruce Springsteen	Groups of 4 and 5
10 min	Activity	Students will discuss to the meaning of the song and they will talk about other ways of representing the passing of time.	

Additional material:

worksneet 2. The Gadillac Kanch
1. Complete the following sentences or marked the right answer in the following statements:
1) Texas, which is immense and very flat, loves two things and
2) Shing, who was raised in and with a variety of religions, feels out of place in Texas.A) TrueB) False
3) Shing, whose family went to Buddhist temples when she was little, is currently a Buddhist. A) True B) False
4) Shing was not surprised when she found out that Amarillo is a refugee center.
5) Texas is the first place in her trip where Shing feels different. A) True B) False
6) The reason why many of Shing's relatives are confused is because she decided to pursue art as a career. A) True B) False
7) Shing is sad that there are places for art that tells stories. A) True B) False

) Shing met a girl in high schoo .) True .) False	I with whom she used to attend a youth group.
Cadillac R	Canch, by Bruce Springsteen
Well, there she	sits buddy just a in the sun,
There to greet a v	vorking man when his day is
I'm gonna pack my	pa' and I'm gonna pack my,
I'm gonna tak	e them down to the Cadillac Ranch.
	do fins, whitewalls and skirts,
Rides just like a	little bit of here on earth.
	n I throw my body in the back
And	_ me to the junkyard in my Cadillac.
	Cadillac, Cadillac
	1 1 1 1 1
Open	up your engines let 'em roar,
Tearing up the	he highway like a big old
Iamas D	ean in that mercury forty-nine,
	runnin' through the woods of Carolina,
	Reynolds in that black Trans-Am,
	eet at the Cadillac Ranch
i in gomia in	at the Submac Hanes
	Cadillac, Cadillac
	and dark, shiny and,
-	up your engines let 'em roar,
Tearing up the	e highway like a big old
Hey, little	e girlie in the blue jeans so tight,
Drivin' alone	through the Wisconsin
You're my last l	ove, baby you're my last,
Don't let 'e	m take me to the Cadillac Ranch.
	Cadillac, Cadillac
	and dark, shiny and
Pul	lled up to my house today
	and took my little girl away.
	Cadillac, Cadillac
	and dark, shiny and,
Open	up your engines let 'em roar,
-	he highway like a big old
	[]
	(Springsteen, 2018).
	(~F 8 5000ii, 2 510).

_	What do you think Bruce Springsteen is trying to tell us with this song? What the Cadillac representing?
4	In groups, choose a song, a painting, a comic strip, a poem, etc. that best repres for you the passing of time and read it or show it to the class. Try to use relat clauses in your presentation. (3-5 sentences).

Unit	5	Lesson	3 of 8	Group	4° ES	SO Ti	me	55 min
Topic / Session Title	The American dream. Class English							
Focus: Students will learn the difference between defining and non-defining relative clauses while learning about the American Dream.								
Skills	☐ Liste	ening 🗆	Speaking	□ Readi	ng 🛘	Writin	g	
Systems	☐ Grammar ☐ Phonology ☐ Lexis ☐ Function ☐ Discourse							
Contents	- Write	 -Defining and non-defining relative clauses - Write a description about a person, a thing or a place and illustrate it through a comic strip. 						
Objectives or learning outcomes	-Understhe visu -Write about a	Students will be able to: -Understand the main ideas and relevant details of a video, making use of the visual aid to make assumptionsWrite simple and brief texts in which they provide essential information about a given topic. Narrating events in a clear and structured way and justifying their point of view.						
Evaluation criteria	used in -Studer to mak	-Students make use of the organization and discursive patterns usually used in oral communication to the comprehension of a video. -Students use the spelling and punctuation standards adequately in order to make the message understandable, even if these standards could be influenced by their mother tongue.						
Previous knowledge	Howev	-Students don't require any previous knowledge to complete this lesson However, they will make use of their general English knowledge acquired throughout the years.						
Materials			sheet 3	ebook, p	oens,	Spaces	Clas	sroom

Procedu	res		
Timing	Stage	Activities (T / S role)	Grouping
15 min	Listening activity	The T will give the Ss a Listening worksheet which they will complete after listening to different opinions on the meaning of the American Dream.	Whole class
20 min	Presentation	The T will show a text in which a student describes an experience that changed her life. This text will introduce an activity in which students will need to identify the defining and non-defining clauses. Prior to that, the teacher will explain on the board the difference between these two types of clauses.	Whole class
20 min	Writing exercise	Ss will have to create their own description (140-160 words) and illustrate it by creating their own comic strip (4 strips) in which the Ss will recreate one of the experiences they wrote about in their essay. As extra-activity, Ss will be offered the opportunity to write and illustrate 4 pages of their own graphic novel. As a prize, the Ss that do the task will get the chance to take a game in the Game Corner hone for a week.	In pairs

Worksheet 3. The American Dream

ites of Americ	ie Americ	an Dream	was:	

2. The second speaker thinks that everyone has the same idea about what "The American Dream" is.

a) True b) False
3. What does the third speaker consider kind of sad?a) that there are people who don't care about their kidsb) that there are people who live from pay check to pay check and they are happy with
their life c) that people are satisfied with their lives 4. What does "corny" mean? a) emotional and obvious because it has been repeated too many times b) boring because it is not what people really want c) funny and amusing
5. Based on what you have heard, define your own American Dream.

Unit		5	Lesson	4 of 8	Group	4° ESO	Time	55 min			
Topic / Ses	ssion			t piece that	Class	English					
Title			-	of the world.			.1	. 11			
Focus: This session focuses on being able to communicate the experiences that an art work has have in the students and to review and study in depth the different some/any compounds.											
Skills		■ List	ening I S	peaking [Reading	□ Writing					
Systems		□ Gra	☐ Grammar ■ Phonology ☐ Lexis ☐ Function ■ Discourse								
Contents		-Describing events, places, persons or things -Some/any compounds									
Objectives or lear outcomes	ning	-Create well-structured and brief presentations using a visual aid, such as Power Point, about an academic subject, organizing the basic information in a coherent way, explaining the key ideas briefly and clearly and answering simple questions from the audience in a clear and calm way. -Identify the main ideas and relevant details of a formal presentation of short duration between two or more speakers that takes place in the students' presence about a given topic. -Interact in a simple but effective way, creating clearly structure exchanges, using different usual methods or indications to take or give the floor to someone else, even if the help of another speaker is required.									
Evaluation criteria	ı	-Show a good command of the English language, writing common syntactic structures and using them in a coherent and cohesive way to organize the text in a simple but efficient way.									
Previous knowledge	;		nts must have us lessons.	e in mind the	grammar	and vocabul	ary asp	ects learned in			
Students presentations can be done using the following tools: -Canva -Genial.ly -Computers -Classroom material (notebook, pens, pencils, etc.)							Classroom				
Procedures	s										
Timing S	stage		Activities (T / S role)				Grouping			
15 min A	Activit							-			

		the board.	
15 min	Preparation	In groups, Ss will prepare their presentations to talk about a piece of art that changed their view of the world (100 words).	Groups of 4 or 5
25 min	Presentation	Ss will present their works to the class. Meanwhile, the rest of the groups and the T will evaluate through a peer-assessment rubric the performance of the group presenting. The evaluation criteria regarding this oral presentation will be developed in this document after all the sessions composing this Unit have been explained.	Groups of 4 or 5

Additional material:

Name of the group assessed: Final grade:		UNIT 5: Amarillo & Tucumcari Oral presentation (Blanco, 2008) (Muñoz, 2021b) (Directorate General XXII: Education, Training and Youth, 2019, p.14).							
PEER-ASSESSMENT RUBRIC		Γ	Needs more work 1	Regular 2	Good 3	Very good 4	Excellent 5	Comments	
	The presentation is creative and coherent with the topic.								
	The members of the group communicate clearly and make themselves understood.								
INDICATORS	The members of the graware of their mistake they are capable of correcting during speaking performance.	kes and							
IND	The group makes use of the grammar, vocabulary and sentence structures practiced in class since the beginning of the year.								
	The group has followed the instructions provided by the T.								

Unit	5	Lesson	5 of 8	Group	4º ESO	Time	e	55 min			
Topic / Session Title	belongi	g a sense ong in the nity: a rep		Class	English						
the last excerp	Focus: In this session, the students will focus on the concept of belonging. They will read the last excerpt of the graphic novel <i>The American Dream? A Journey on Route 66. Discovering Dinosaur Statues, Muffler Men, and the perfect breakfast burrito</i> and comment on the end of Shing's road trip.										
Skills	■ Liste	ning 🗖	Speaking	□ Readi	ing I W	riting					
Systems	□ Gran	nmar 🗆 I	Phonology	■ Lexis	□F	unction		Discourse			
Contents			d provide op	otions to so	olve a pro	blem					
Objectives or learning outcomes	-Take _I opinion structur	Students will be able to: -Take part in a forum to propose solutions to a problem; expressing opinions and justifying his/her/their point of view following a simple structure and being coherent and straightforward. -Identify the most relevant communicative functions in a text, as well as the discursive patterns, the organization and structure followed.									
Evaluation criteria	-Students know and make use of the sociolinguistic aspects related to the living conditions (habitat, socio-economic structures), interpersonal relations (occupational, educational, generational and institutional), and social conventions (values, attitudes), as well as general cultural aspects that allow them to understand the information and ideas present in the text. -Students write coherent and structured reports in a formal context, using adequate structures and showing a good command of the language.										
Previous knowledge	In order to write an informed report, students will have to understand and think about the content learned and discuss throughout the sessions.										
Materials	-Genial.ly presentationClassroom material (notebook, pens, pencils, etc.) Spaces Classroom						sroom				

Procedu	res		
Timing	Stage	Activities (T / S role)	Grouping
5 min	Reading	Ss will read 151-159 of the <i>The American Dream? A Journey on Route</i> 66. <i>Discovering Dinosaur Statues, Muffler Men, and the perfect breakfast burrito</i> using the same strategy as in the previous lesson. In this section, Shing's narrates the end of her road trip. She realizes that home doesn't necessarily need to be a particular place; that your home can be in different places at the same time and that that's fine (2019).	Whole class
10 min	Questions	Ss will reply to a series of open ended questions about the reading to make them think about the difficulties of belonging to a certain place.	Groups of 4 or 5.
15 min	Presentation	The T will provide the Ss with the paragraph organization and the content that a report must have.	Individually
25 min	Writing	Following the T instructions, students will create their reports to build a stronger sense of community in their neighborhood. Students will start working on their reports now but they will only need to deliver it to the T on the day of the first Unit test. That way, Ss will have enough time to prepare and think about activities that could be implemented. The best report will be implemented at the school level.	Individually

Unit	5	Lesson	6 of 8	Group	4° ESO	Tin	ne	55 min		
Topic / Session Title	The Re	view Gam	es	English	nglish					
Focus: This leaduring these 5			ed to review	the conce	ptual con	tent th	e stud	ents learned		
Skills	■ Liste	ning 🗆	Speaking	■ Readi	ng 🗆 W	riting				
Systems	□ Gran	☐ Grammar ☐ Phonology ☐ Lexis ☐ Function ☐ Discourse								
Contents	-Relativ	-Vocabulary related to literature -Relative pronouns & relative clauses -Some & any compositions -Description essay								
Objectives or learning outcomes	-Take popinion	Students will be able to: -Take part in informal conversations and express their point of view and opinions. -Formulate scenarios and make assumptions about the right answers based on the content learned in previous sessions.								
Evaluation criteria				-		_		derstand the nd details of		
Previous knowledge			art of the re the previou	_		ts mus	st have	e studied the		
Materials	Teacher: -Genial.ly -Wordle Students: -Notes from previous sessions -Worksheets completed in previous sessions -Classroom material (notebook, pens, pencils, etc.) Classroom material (notebook)						sroom			

Procedu	res		
Timing	Stage	Activities (T / S role)	Grouping
20 min	Wordle	Each group will decide on a word that they have studied during Unit 5 to create a Wordle. Once decided, they will give a piece of paper to the T with that word. The T will create 7 Wordles that will be projected on the board. One by one, each group will suggest a letter until one of them figures the word out. Click here to access an example. Rules: 1. Turns need to be respected 2. If you know the word, you will wait for your turn to say it and win.	Groups of 4 and 5
25 min	Quiz	The T will project a series of 10 questions on the board. Ss will have to discuss in their teams which is the right option. Later, they will write their answer in a piece of paper and one of the members of the team will run to take the piece of paper to the teacher, who will be located in the front of the class ³ . The team who gets the right answers and delivers the piece of paper first, wins. The winner team will get to choose a short video in English to watch in class three days later, after the Ss have completed the Unit tests. The video will be approved by the teacher beforehand.	Groups of 4 and 5

-

³ The teacher will make sure that all the teams have to run the same distance to deliver the paper to her.

10 min	Review	Ss are expected to already know how the Unit tests work but during the last 10 minutes of class, the T will do a quick review of all the contents studied in Unit 5, how the exam is going to be divided and what will be expected from them during the listening, grammar and vocabulary, speaking, reading and writing exercises.	Whole class						
Evaluati	on instrument	ts and criteria							
1. Unit to	ests								
First of a	ll, in lessons se	even and eight, students will do the Unit tests:							
LESSON'	7. Unit test 1	. Listening, Grammar & Vocabulary (55 min	IUTES)						
		· DISTERMO, GRANIMA COM COMBOLINA (CO MA	<u>(CIES)</u>						
LISTENIN									
		a woman who gives a series of Route 66 travel	tips (Creative						
i ravei G	ruide, 2021). 1	Then, they will answer the following questions:							
1) How l	ong is route 6	6?							
2) Accor	ding to the sp	eaker, how many hours driving a day are ideal?	•						
a) 16 hou	irs or less								
b) 6 hour	s or less								
c) 3 hour	s or less								
3) What	is the consequ	nence of the Route 66 not being an interstate hig	hway?						
a) that yo	ou drive faster t	than a typical highway							
b) that it	takes longer to	arrive anywhere than when you use a typical high	way.						
c) that yo	ou drive slower	than a typical highway							
4) Comp	lete the follow	ving sentence by adding a word in each blank sp	ace:						
"It is also	o worth makin	g a list of things you might like to see a	nd the list of a						
few thing	few things you can"								
5) What	is the advice t	that the speaker gives if you are short on time?							

6) Where does the Route 66 start and where does it end?
GRAMMAR & VOCABULARY
1) Complete the sentences with the correct relative pronoun
1) My best friend, brother is my sister's boyfriend, is getting married tomorrow.
2) The family lives next door adopted a dog last week.
3) I moved back to the city I used to live in my childhood.
4) Remember the time we felt from our bikes and cried all afternoon?
5) The reason I am telling you this is to avoid misunderstandings.
2) Complete the sentence using an adequate phrasal verb
1) I didn't have time to read it carefully, so I just the article real quick.
2) The book I was reading was so boring that I finally had to reading it.
3) Have you seen the book I from the library yesterday? I am not able to find it anywhere!
3) Choose the adequate idiomatic expression
1) Jane spends her day studying in her bedroom, she is such a
a) bookworm
b) open book
c) boring person
2) Jane seems to be a really serious person at first, but she is the soul of every party she goes to. You
a) can't do everything by the book

b) can't judge a book by its cover	
c) can't try every trick in the book	
3) It is really easy to see that she has been feeling down lately.	
a) She has tried every trick in the book	
b) she is a bookworm	
c) She is an open book	
4) Rephrase these sentences to create relative clauses.	
1) Our new apartment is brand new. It has 2 bedrooms.	
2) I saw a girl at the restaurant. It was Amanda.	
3) James was my neighbour. He lives in Europe now.	
4) I told you the truth. My sister convinced me to.	
5) Choose the correct some/any/no compound word to complete t sentences:	he following
1) I have looked everywhere for Kate! She is to be found!	
a) somewhere	
b) nowhere	
c) anywhere	
2) I haven't met who didn't like chocolate	
a) anyone	

b) everyone	
3) There aren't	apples left in the fridge so I am going to go to the supermarket.
a) some	
h) any	

SPEAKING

After completing the listening, students will answer the grammar and vocabulary questions. During the last 20 minutes, the two language assistants will start taking students out of the class to have a short talk with them. The students will come out in pairs and one of the language assistants will talk with them while the other completes a rubric that will assess their performance.

This rubric, as it was mentioned in the evaluation section of this paper, will assess the students' pronunciation and intelligibility; fluency and repair skills; and the use of grammar, vocabulary and sentence structures learned in class (Harmer, 2019, pp. 419-420).

Na	me of the person assessed: Final grade:	UNIT 5: Amarillo & Tucumcari (Blanco, 2008) (Muñoz, 2021b) (Directorate General XXII: Education, Training and Youth, 2019, p.14).						
ORAL PRESENTATION ASSESSMENT			Needs more work 1	Regular 2	Good 3	Very good 4	Excellent 5	
RS	Students shows a go pronunciation according to their level.							
INDICATORS	Students are able communicate clearly a to make themselv understood.							
	Students show a go command of the Engl							

89

language and they are able to speak fluently in an understandable manner.			
Students are aware of their mistakes and they are capable of self- correcting during their speaking performance.			
Students make use of the grammar, vocabulary and sentence structures practiced in class since the beginning of the year.			

In the speaking, students will be able to choose between talking for 5 minutes about one of the following topics:

- 1. Describe one of the most fun experiences that you have had in your life.
- 2. Describe your favourite art work; it could be a painting, a film, a book... Tell us why do you like it and when did you encounter it for the first time.

LESSON 8. UNIT TEST 2. READING & WRITING (55 MINUTES)

READING

Read pages 35-39 of *The American Dream? A Journey on Route 66. Discovering Dinosaur Statues, Muffler Men, and the perfect breakfast burrito* and decide if the following statements are true or false and reply the comprehension questions.

STATEMENT	TRUE	FALSE
1) Families took the Route 66 to look for a new life in the West of the United States		
2) From the beginning, Route 66 was continuously paved.		
3) "The Mother Road" is another way to call Route 66.		

4) Which kind of public was attracted by the Nat King Cole song "(Get your kicks on) Route 66"?

5) Why do you thin	nk people are still	attracted by I	Route 66? Justify	your answer.

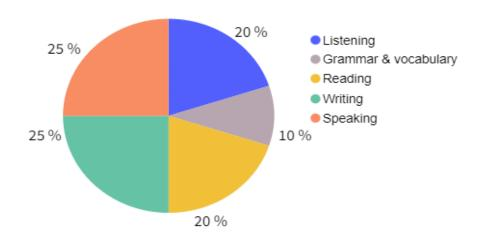
WRITING

Choose between one of the following options:

- 1. The Town Hall has decided to build a cultural centre and the Mayor is accepting suggestions regarding the activities that the centre could offer. Write a report describing two activities that you think would have a positive impact in the community (140-160 words).
- 2. Write an essay describing an experience that changed your mind about a certain topic (140-160 words).

As it was already mentioned, unit tests account for 10 % of the final grade of the term. When it comes to grading the unit tests, the chart bellow shows the percentage division of each part assessed:

Grading criteria: Unit tests



The reason behind this division is to give more importance to being able to apply the language rather than only understanding what it is being said.

2. Oral presentation

The oral presentation that takes place in Session 4 will be graded following the rubric already developed as additional material in the mentioned session. The final grade provided by the teacher and the one provided by the other groups will have the same value and the teacher will only do a mean average of all the grades received to get a final grade. As it was mentioned in the evaluation section, oral presentations account for 15 % of the final grade of the term.

3. Homework

Writing the proposal will count as part of the "homework" section in the grading criteria per term. As it is a writing assignment, they will be assessed using a rubric that will measure the content; the communication style; the text organization; and the language used (Cambridge Assessment English, 2020).

Na 	me of the person assessed: Final grade:	(B)	lanco, 2008) (Muñ	NIT 5: Ama oz, 2021b) (I raining and `	Directorate	e General XXII	: Education,
,	WRITTING TASKS ASSESSMENT		Needs more work 1	Regular 2	Good 3	Very good 4	Excellent 5
NDICATORS	The writing meets requirements establish by the teacher, such using certain langua structures, or respect the minimum number words.	as age ing					
NDIC	The content of	the					

	HOMEWORK ASSESSMENT								
Indicators	The student delivered the assignment within the deadline								
INDIC	The student followed the instructions provided to complete the task.								

4. Attitude and participation

The attitude towards learning and students participation, which accounts for a 10 % of the grading criteria per term, will be assessed by making use of the scale that can be found in <u>Annex 5</u> to this document.

14.2. Didactic Unit 6: Hualapai Indian Reservation, Bryce and Grand Canyons.

This is a task-based Unit composed of seven lessons. During the first five, students will learn new things about the life of American Indian Tribes and, finally, in the last two sessions, they will present their findings to the rest of the class.

Contrary to Unit 5, students will choose their teams to work on their tasks for the whole Unit but with one condition: the groups must be different from the one composed to work in Unit 4's project.

Furthermore, students will be advised to use a digital tool to create their presentations, such as Genial.ly or Canva, however, if there is a team who works best manually and the proposal is creative enough or if there is someone with visual problems, the teacher will consider letting them use a cardboard to complete the tasks.

Finally, the main goal of the Unit is that students get to know new cultures and lifestyles, and that they learn the importance of preserving the land and combating global warming. Before working on their activities, students will get introduced to a cultural topic. During the explanation, the teacher will make use of the grammar and vocabulary the students will need to work on later on. That way, students get a clear example of what is expected of them.

Unit	6 Lesson	1 of 7	Group	4° ESO	Time	55 min			
Topic / Session Title	A trip to Gran &Hualapai In Reservation	-	Class	English					
Focus: This lesson focuses on learning vocabulary related to environmental conservation. In addition, students will learn about the Grand Canyon, its fauna and flora, and the Hualapai Indian Reservation and the problems that this Tribe faces due to climate change.									
Skills	☐ Listening	□peakir	ng 🗖 R	eading 🗖	Writing				
Systems	□ Grammar	☐ Phonolog	gy 🗖 Le	xis □ F	unction •	Discourse			
Contents	threatened spe -Grand Canyo	-Vocabulary related to the environment, such as studying endangered, threatened species or the impact of climate change. -Grand Canyon & Hualapai Indian Reservation -Descriptive essay/comic strip/poem							
Objectives or learning	Students will	be able to:							

outcomes		require includ	brief and simple texts including ed and explaining the reasons ed.	information was			
Evaluatio criteria	n	most :	ents identify the essential informati relevant facts and details written ared and neutral text.				
Previous knowledg	ge		nts only require knowledge on b comic strip/ poem, which was studi		-		
sess Materials Stud -Co. -Car -Cla			tation will be use in all the ns of the Unit) + Students' Guide	Spaces	Classroom		
Procedur	es						
Timing	Stag	e	Activities (T / S role)	Grouping			
20 min	20 min Pre-task		The T will first explain the difference that the students will be working on next 6 lessons. Then, T will focus on Lesson 1: talk to them about the fauna and a Grand Canyon, where the Huala Reservation is located. T will talk endangered and threatened specimpact of climate change on Canyon.	e 1 e n e e			
10 min Planning			do your research on from the list p the T. They will also choose the tool in will write all the information that	Canyon. Ss will choose an American Indian Tribe to do your research on from the list provided by the T. They will also choose the tool in which they will write all the information that they found and that in the last session will be used as a			

		the class (Genial.ly, Canva, etc.).	
35 min	Task	Ss will find information about the land of the Tribe they have chosen to do their presentation in and describe the landscape—flora, fauna, natural resources, and other information the Ss find relevant, such as the impact of climate change on their lifestyle (140-160 words).	Groups of 4 and 5

Unit	6	Lesson	2 of 7	Group	4° ESO	Time	55 min				
Topic /	A trip to an American Class English										
Session Title Focus: In this		Reservatio students v		ut the imp	ortance of	biodiv	ersity acquiring				
some new vo	some new vocabulary about the environment. Additionally, students will create a										
	edule, choosing the most relevant places they would like to go to on a visit; discussing neir teams and, finally, writing about their discussion and final decision.										
Skills		☐ Listening ☐ Speaking ☐ Reading ☐ Writing									
Systems	□ Gran	nmar 🗆 1	Phonology	□ Lexis	■ Fu	nction	□ Discourse				
Contents	-Presen	it simple a	nd present co	ontinuous	uses to talk	about t	he future				
	-Schedi	ule a trip									
	Student	ts will be a	ıble to:								
Objectives	-Sched	ule a trip.									
or learning outcomes	-	part in in	formal conv	rersations	while sch	eduling	a trip in their				
outcomes	teams.	ize inform	ation in a col	herent way	J.						
	Organi	ize imorm	ation in a co	nerent way	,						
		11 •	-	•			tive schedule.				
Evaluation	-Studen way.	its summa	rize and org	ganıze ınfo	ormation 1	n a clea	ar and coherent				
criteria		-Students interact in a simple but effective way, being polite and respecting their classmates' opinions.									
	respecti	ing their c	iassmates op	oinions.							
Previous knowledge			quire any pr Ill make use		_		ete this lesson				
Kilowieuge			in make use	of their ge	nerai Engi	ISII KIIOV	wieuge.				
	Teache:										
		l.ly present	lation								
	Student -Comp										
3.6 (-Listeni		orksheet	"Biodiver	city" a		11				
Materials		_	tudents' Gui		Spa Spa	ices C	Classroom				
	`	oards (if no		<u>uc</u>)							
	-Classre	·	,	ebook, p	oens,						
	pencils.		(1100)		,						
	•	. ,									

Procedur	es		
Timing	Stage	Activities (T / S role)	Grouping
15 min	Pre-task	Listening: The importance of biodiversity: Ss listen to the video and answer the questions in the worksheet provided by the T. The T will give the students the transcript of the listening and vocabulary problems will be solved throughout the listening process.	Whole class
20 min	Pre-task	The T describes to the Ss what they will need to do in the next part of the project: Create a schedule of a trip to the American Indian Tribes they selected using the present simple and present continuous to describe future actions. Two Ss will read the dialogue and there will be an introduction to the future simple and the uses of <i>will/going to</i> .	Whole class
25 min	Task	The Ss work in groups on their presentations.	Groups of 4 and 5
25 min	Doubts and meetings	While Ss work on their schedules —for example, by using a timeline template in Genial.ly—, and on finishing the task from the previous lesson if it was not completed during the class, the T will have a 5 minute meeting with 5 of the groups to solve their doubts and check the work performed up to that moment.	Groups of 4 and 5

Unit	6	Lesson	3 of 7	Group	4° ESO	Tin	1e	55 min				
Topic / Session Title	Culture & traditions Class English											
	Focus: This lesson focuses on the students using the future to write about future plans while discovering the culture and traditions of American Indian Tribes.											
Skills	■ Liste	Listening □ Speaking □ Reading ■ Writing										
Systems	■ Gran	■ Grammar □ Phonology □ Lexis ■ Function □ Discourse										
Contents	-The fo	-Future simple: will/be going to -The formation of Hoodoos: The Bryce Canyon, traditions & cultures of the Paiute Indian Tribe.										
Objectives or learning outcomes	-Know,	an e-mail t stand perso	d respect oth to a friend de	escribing a	future tri	p.		s. eriences and				
Evaluation criteria	online a	about the Ants incorp	American Inc	dian Tribes eir writin	s. ig cultura	al ele	ments	on they read related to fferences.				
Previous knowledge			-		make use	of the	conte	nt studied in				
Materials	Teacher -Genial.ly presentation Students -Computers -Listening worksheet "A Paiute Take on Bryce Canyon's Hoodoos" (included in the Students' Guide) -Cardboards (if needed) -Classroom material (notebook, pens, pencils, etc.)							sroom				

Procedu	Procedures								
Timing	Stage	Activities (T / S role) Grouping							
10 min	Pre-task	Listening: ""A Paiute Take on Bryce Canyon's Hoodoos". Ss will listen to the tape twice and answer the questions in the worksheet.	Whole class						
25 min	Pre-task	The T will present what the students will need to do in this task: Research an interesting cultural trait, legend or myth of the Indian Tribe the Ss have chosen and write an essay or a poem, tape a video telling the story, etc. Ss will also write a letter or an e-mail to a friend telling them what are they going to do when they visit their chosen Indian Reservation and what experiences they expect to have using the future simple whenever possible.	Whole class						
25 min	Task	The Ss work in groups on their presentations.	Groups of 4 and 5						
25 min	Doubts and meetings	While Ss do their research and share ideas, the T will meet with the 2 groups that were missing from the previous lesson. Once finished, the T will move around, supporting the Ss when they ask for help.	Groups of 4 and 5						

Unit		6	Lesson	4 of 7	Group	4° E	SO T	lime	55 min				
Topic Session	/ Fitle	Plannin											
				rite formal ting on future		osals	and to	reach	an agreement				
Skills		☐ Liste	☐ Listening ☐ Speaking ☐ Reading ☐ Writing										
Systems		□ Gran	☐ Grammar ☐ Phonology ■ Lexis ■ Function ☐ Discourse										
Contents	S		-Future perfect and future continuous -Travel proposal										
Objectiv or lear outcome	ning	-Write words. -Unders	stand exp	travel prop	ifferent p	oints	of viev	w or o	s and linking opinions in a part of.				
Evaluati criteria	on	syntacti	c structur		g them in	a col	nerent a		ting common nesive way to				
Previous knowled				ed to make g this Unit.	use of the	e cont	tent lear	rned in	the previous				
Material	s	Student -Compu	ly presents s nters noom ma		ebook, p	oens,	Space	s Cla	issroom				
Procedu	res												
Timing	Stag	e	Activiti	ies (T / S rol	le)			(Grouping				
15 min	Pre-	task	continu- reading town of Then, the do duri proposa America					Vhole class					

		possible, and including the structures that appear in bold in the example provided by the T. Then, they will read their proposals in their teams and the best proposal will be included as part of the team's project.		
20 min	Task	Ss will work on their proposals. Meanwhile, the T will go around the tables providing support and solving doubts when needed. The Ss will also get the option to have a short personal meeting with the teacher if they have any issue.	Groups of 4 and 5	
15 min	Dialogue	The students will choose in their groups which proposal to include in their project to present it to the class in lesson 6.	Groups of 4 and 5	
5 min	Introduction To Forum Debate	The T will spend the last 10 minutes of this class explaining how the next session is going to work and what do the students need to prepare beforehand to be able to take part in the Forum: the teams and their roles are introduced. However, teams are not made! All the students need to research all the roles so they are prepared to defend any side.	Whole class	

Unit	6	Lesson	5 of 7	Group	4° ESO	Time	55 min	
Topic /			ate: School	Class	English			
Session Title	Mascots							
Focus: The focus of this Unit will be on speaking. Speaking will be encouraged to defend and argument, respect opinions different from their own and to think about racism and								
harmful stereotypes.								
Skills	Liste	ening 🗖	Speaking	□Readi	ng □Wr	iting		
Systems	☐ Grammar ☐ Phonology ☐ Lexis ☐ Function ☐ Discourse						■ Discourse	
Contents	-Take part in a debate about the use of "Indian" School Mascots. -Make use of the future in a formal conversation.						cots.	
Objectives or learning outcomes	Students will be able to: -Show commitment to the tasks. Make suggestions, support ideas and express their opinions using adequate expressions and language structures. -Take part of a formal conversation interacting politely and respectfully, without interrupting your classmates and valuing other points of view.							
Evaluation criteria	-Incorporate into the oral speech the sociolinguistic knowledge acquired related to interpersonal relations and social conventions, selecting and giving the necessary information; considering the recipient's response to the communicative purpose; the subject being discussed and the communication method in which the presentation is taking place and expressing points of view and opinions with the required level of politeness. -Keep the rhythm of the discourse to deliver a comprehensive message.							
Previous knowledge	Students will need to make use of the information learned in previous lessons of this Unit and, in general, of all the content learned throughout the school year.							
Materials	Student -Comp	l.ly presents uters oards (if note oom ma	eeded)	ebook, p	Spa pens,	ces Cl	assroom	

Procedures								
Timing	Stage	Activities (T / S role)	Grouping					
15 min	Pre-forum	Teams are made. Ss get in their teams and prepare their introduction speech and their main arguments.	2 groups of 10 and one group of 9 Ss.					
15 min	Introduction	A speaker per team will give their introduction statement and present their case. (5 min per team)	2 groups of 10 and one group of 9 Ss.					
15 min	Debate	Each team will provide their strongest argument and go against the other teams' arguments. This section will be repeated two times, so by the end all teams must have provided two main arguments to support their point of view.	2 groups of 10 and one group of 9 Ss.					
5 min	Preparation	Taken into account all the arguments and counter arguments provided during the debate, each team will prepare a closing speech.	2 groups of 10 and one group of 9 Ss.					
10 min	Closing argument	One speaker per team will deliver the closing argument (if someone has not actively participate it he/she/they will act as the speaker)	2 groups of 10 and one group of 9 Ss.					

Unit	6	Lesson	6 & 7 of 7	Group	4° ESO	Tin	ne	110 min
Topic / Session Title	Final presentations Class English							
they have learn	Focus: The focus of these two lessons will be on the students and how they apply what they have learned in this Unit. What have they learned during the previous lessons? What did they do during the "task" time in each session? Is their presentation creative?							
Skills	Liste	ening 🗖	Speaking	□ Readi	ng 🗆 W	riting		
Systems	□ Gran	nmar 🗖 I	Phonology I	Lexis	□F	unctio	n 🗖	Discourse
Contents	-Future	-Present simple and continuous to talk about the past -Future simple, future continuous and future perfect simple -Vocabulary related to the environment and agriculture						
Objectives or learning outcomes	Students will be able to: -Create well-structured and brief presentations using a visual aid, such as Power Point, about an academic subject, organizing the basic information in a coherent way, explaining the key ideas briefly and clearly and answering simple questions from the audience in a clear and calm way. -Develop the habit of teamwork for personal development.							
Evaluation criteria	-Incorporate into the oral speech the sociolinguistic knowledge acquired related to interpersonal relations and social conventions, selecting and giving the necessary information; considering the recipient's response to the communicative purpose; the subject being discussed and the communication method in which the presentation is taking place and expressing points of view and opinions with the required level of politeness. -Know and make use of the sociolinguistic aspects related to the living conditions (habitat, socio-economic structures), interpersonal relations (occupational, educational, generational and institutional), and social conventions (values, attitudes), as well as general cultural aspects that							
Previous knowledge	allow to understand the information and ideas present in the text. -Students will need to make use of all the contents learned in Unit 4 & 5 as well as making use of all their previous English knowledge acquired.							
Materials	Students -Computers -Cardboards (if needed) -Classroom material (notebook, pens, pencils, etc.) Students -Cardboards (if needed) -Classroom material (notebook, pens, pens, pencils, etc.)					Auditorium		

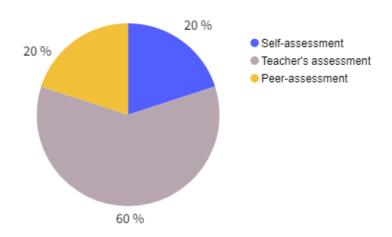
Procedu	Procedures					
Timing	Stage	Activities (T / S role)	Grouping			
45 min	Presentations	During the lesson, Ss will present their works to the rest of the class.	Groups of 4 and 5			
5 min	Evaluation	Students will get the assessment checklists: one to evaluate their own performance and another one to evaluate the performance of each member of their team.	Individually			
5min	Final Prize	Students will vote who did the best presentation. Each member of the winner team will get as a prize a puzzle of all the American Indian Tribes created by Master Jigsaw Puzzles.	Whole class			



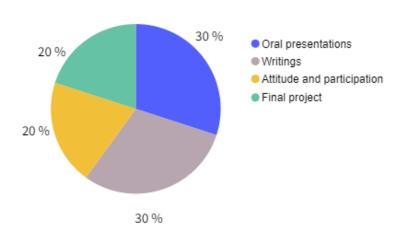
Evaluation instruments & criteria

As it was mentioned in the evaluation section, projects account for 30 % of the grade of the term and, in this case, Unit 6 is located inside the second term. At the same time, the grade of the projects will be divided according to the charts below:

Grading criteria: Final Project



Grading criteria: Teacher's assessment



The American Indian Tribes tasks will be continuously assessed as the teacher will get the chance to supervise the students' performance and check their activities along the process.

The following procedures will be used to assess the students' performance:

1. Rubric assessments

This rubric will be used for the students' self-assessment and peer-assessment of the final project, which encompasses the following skills: leadership; cooperation and conflict resolution; attitude towards learning and responsibility; knowledge acquired, original ideas and creativity.

Name of the person assessed: Final grade:		(Bla	nco, 2008) (Muñ		Directorate		: Education,
	ELF-ASSESSMENT & PEER-ASSESSMENT	č	Needs more work 1	Regular 2	Good 3	Very good 4	Excellent 5
	The student uses diffe sources of information retrieve new knowledge	n to					
	The student proporiginal and creative is to the team.	oses ideas					
INDICATORS	The student follows instructions given and good team player (resp the other team mem opinions; the studer able to have a discussivithout fighting, etc.)	l is a pects bers' it is					
	The student to responsibility of the teactions and doesn't be the others in case an arises.	lame					
	The student	acts					

respectfully towards the rest of the teams and respects the others right to express their opinion.			
The student values other points of views and ideas different from their own.			
The student helps other team members if they have any doubts regarding the grammar or the vocabulary studied within the students' capabilities.			
If there is an issue, the student addresses it as soon as possible in order to keep a good relationship within the group.			
The student values cultural diversity and heritage.			
The student takes charge of the project when needed.			
Additional comments:			

The teacher will use a rubric to assess the students' work based on the evaluation criteria, and learning standards and objectives described in each session.

Na 	Name of the person assessed: (Bla		nco, 2008) (Muñ		Directorate		: Education,
	Final grade:						
TEA	ACHER'S ASSESSME	NT	Needs more work 1	Regular 2	Good 3	Very good 4	Excellent 5
	Students identify esse information, and the relevant facts and dewritten in a med length, well-structured neutral text.	most etails dium					
INDICATORS	Students use different sources of information to research and write informed essays.						
	Students write brief, simple, clear and coherent texts.						
	Students show a growmand of the Englanguage, writing comsyntactic structures using them coherently cohesively to organize text in a simple efficient way.	glish mon and and					
	Students present creative and innovative ideas.						
	Students interact in simple but effective with other students, ac politely and respectively their classmates' opinion	way eting eting					
	Students incorporate	into					

the oral speech the sociolinguistic knowledge acquired related to interpersonal relations and social conventions, selecting and giving the necessary information; considering the recipient's response to the communicative purpose;			
the subject being discussed and the communication method in which the presentation is taking place and expressing points of view and opinions with the required level of politeness.			
Students create well-structured and brief presentations using a visual aid, such as PowerPoint, about an academic subject, organizing the basic information coherently, explaining the key ideas briefly and clearly and answering simple questions from the audience clearly and calmly.			
Students know and make use of the sociolinguistic aspects related to the living conditions (habitat, socio-economic structures), interpersonal relations (occupational, educational, generational and institutional), and social conventions (values, attitudes), as well as general cultural aspects that allow them to understand the information and ideas			

	present in the text.			
	Students keep the rhythm of the discourse to deliver a comprehensive message.			
	Students recognize general cultural aspects in a journalistic text.			
	Students incorporate in their writing cultural elements related to the cultures studied.			
	Students show respect for cultural diversity and they understand the value of cultural diversity.			
Additi	onal comments:			

2. Oral presentations

Throughout this Unit students get a lot of chances to practice speaking in English: there is a debate in lesson 5, and they present their projects to the rest of the class in lesson 6 including the dialogue they created in lesson 2. The rubric used to evaluate these instances will be the same developed in the speaking part of the Unit test in Didactic Unit 5.

3. Writing tasks

Writing tasks will be evaluated following the same structure as oral presentations. This Unit had plenty of writing assignments to evaluate: Writing a description using a literary genre in lesson 1, writing a dialogue to enact it later in front of the class in lesson 2; write an e-mail or a letter to a friend in lesson 3, and elaborating a travel proposal in lesson 4.

The students' performance will also be assessed using the same rubric as in Unit 5, without including the questions related to the homework assignments. As previously

mentioned, this rubric measures the content; the communication style; the text organization; and the language used in the writing tasks (Cambridge Assessment English, 2020).

4. Attitude and participation

The attitude towards learning and students participation will be assessed by making use of the scale that can be found in <u>Annex 5</u> to this document.

15. Students' Guide: Unit 6

At the beginning of each Unit, the students will receive a Guide that will reflect and expand on the contents of the Genial.ly presentation that the teacher will use to show the contents to the students, the worksheets, and it the examples and basic grammar rules that the teacher will write on the board.

Even if for this Didactic Programme the teacher will try to save as much paper as possible to foster the use of digital means, students will get this guide in a physical format as the context where the high school is located must always be taken into account and not all the students will be able to access the material outside of the high school if they can only access it through a digital tool.



1. A trip to Grand Canyon & Hualapai Indian Reservation: An Introduction

In this Unit you are going to work on a project related to the history of American Indian Tribes.

The lessons will work following the same order:

end of lesson 4.

- Pre-task: you will get some context and information that will help you with your projects. Furthermore, this section includes some exercises that will allow you to think about what you just learned.
- Task: in each lesson, you will get some time to discuss with your teammates and to work on your projects.

•	Forum Debate: in lesson 5 the schedule will change as the class will revolve around the debate. More information will be provided at the

- Presentations: during the last lesson of the Unit you will present your projects in the Auditorium.
- Furthermore, to know how your project is going to be assessed, please access Annex 8⁴.



Lesson 1. Goals:

- -Acquire new vocabulary related to the environment and climate change.
- -Write brief and simple texts including the essential information required and explaining the reasons why that information was included.
- -Use different sources of information to retrieve new content.

⁴ Annex 8 in this paper will be a part of the Students' Guide. Thus, when given to the student, the number of the annex will be modified and it will be addressed as Annex 1 to the Students Guide.

Lesson 1. Pre-task

Some interesting facts related to the Hualapai Indian Reservation & the place where they live, the Grand Canyon:

THE HUALAPAI RESERVATION

The "People of the Tall Pines", which is the meaning of "Hualapai", are part of the Yuman family and there is archaelogical evidence that show that their ancestors have lived to the Grand Canyon river since 600 A.D.

Some Interesting data:

- Spain, Mexico and the United States claimed their land and this situation evolve into the Hualapai War in 1865 after gold was discovered in the area. In 1868 a Peace Treaty was signed.
- In 1874 they were forced by the United States government, specifically, the Office of Indian Affairs, to move south. Starvation and disease made a lot of people leave the new site soon after.
- In 1883 the Hualapai Reservation was created and in 1941 the Hualapai people were given full claim of their land.

GRAND CANYON, ARIZONA

Located in Arizona, the Grand Canyon is one of the most popular National Parks in the United States. **It covers an area of** 1,904 square miles and it has **around** 1,000 hidden caves.

It is also the home of the Rock Squirrel, which is the most dangerous animal in the Grand Canyon National Park.

Why?

1.

Because dozens of visitors are bitten when they try to **feed** them!! And let's be honest, with that little face looking at you...it seems impossible to refuse feeding them!!

But...as much as we would like to feed the Rick Squirrel, we need to learn to respect **wildlife**! (U.S. Department of Interior, 2017).

3.



Currently...

4. 1975 Grand Canyon Enlargement Act boundaries conflict: The National Park Service affirms that the river is owned by the park until the **high water mark.** Hualapai doesn't agree with that because it would mean that they would need permission from the park to access water resources.

The Hualapai reservation relies heavily on tourism -selling timber, arts, **crafts**, etc.-but also investing in businesses such as the Hualapai River Runners, which is the only rafting company in the Grand Canyon owned by Native Americans (Gerke, 2022).

"At Grand Canyon 75 species of mammals, 50 species of reptiles and amphibians, 25 species of fish, and over 300 species of birds exist, [...]

Grand Canyon National Park is home to a number of threatened and endangered species. The native Colorado River fish have suffered as a result of the dramatic changes in water volume, temperature and sediment load since the completion of Glen Canyon Dam in 1963. These fish include the Colorado Squawfish, humpback chub, and bonytail chub, Several species of endangered birds make Grand Canyon home, including the peregrine falcon, bald eagle and willow flycatcher. A number of endangered plants can also be found in the park[...]. More and more, protected lands like Grand Canyon National Park provide a refuge for plants and animals that are under increasing pressure elsewhere." (GrandCanyon, 2022)

4. Fauna & Flora of the Grand Canyon



5. The impact of climate change



What is climate change?

Some impacts of climate change in The Hualapai Tribe:

- Water quality (problems with fishing & species dying out) and water rights (less availability)
- · Increase cost of water lines, storage tanks, new wells
- Air quality (health)
- Forest health: deforestation and fires
- Invasion of non-native species of plants and animals
- · Less animals in herds (Hualapai Tribe, 2010)

The United Nations defines climate change as "longterm shifts in temperatures and weather patterns. These shifts may be natural, such as through variations in the solar cycle" (United Nations, n.d.) (like we studied in Unit 2 with the Dust Bowl), but it can also be caused by burning fossil fuels, which, along with other human activities, currently is the main cause of climate change.



What have you learned during the pre-task?

- ✓ Grand Canyon: location, fauna & flora.
- ✓ The history of the Hualapai and the challenges they face.
- ✓ Climate change and its consequences in the Grand Canyon and, thus, in the life of the Hualapai people.

Vask instructions

- 1. Choose an American Indian Tribe to do your research on:
- 2. Choose the tool you will use as a visual aid to create your presentation
 - ✓ Genial.ly
 - ✓ Canva
- 3. Do your research and write about the American Indian Tribe you have chosen and describe the following elements (140-160 words)
 - ✓ The land in which the Tribe currently lives (Some questions to take into account: in which State is the Tribe? What is the State famous for? In which part of the USA is it located? Do they have a city close by? What are the main activities performed in the city? What are the main activities performed by the Tribe?)
 - ✓ The flora and fauna of the land. Are there any endangered species?
 - ✓ The impact of climate change on the lifestyle of the tribe

TIP: all these elements are included in the pre-task presentation.



Review:

Describing landscape, people,

animals & events. (Unit 5)

You can use it as an example to start your research!

Useful words and sentences that could help you in your writing:

Located in...

It covers an area of...

Claim the land

After gold was discovered in the area.

It is also home to...

The dangers of feeding the animals

To suffer as a result of something

Species under increasing pressure

Deforestation

Water lines

Wells



There is archaeological evidence that show...

High water mark

Arts and crafts

Respect wildlife

Mammals

Reptiles and amphibians

A herd

Threatened and endangered species

Species are dying out

Increase cost

Air quality

Invasion of non-native species



2. A trip to an American Indian Reservation

LISTENING WORKSHEET 1. BIODIVERSITY (PRESHOFF, 2015)

1. Listen to the video in the Genial.ly presentation and choose the correct answer:

1. What makes one ecosystem strong and another weak in the fact of change?	4. Which of these events can cause fluctuations in the weather?
a) Clean water	a) deviations
b) Diversity	b) disease
c) Biodiversity	c) dizziness
2. What three intertwined features build biodiversity?	5. What is a "keystone organism"?
a) ecosystem, land and water diversity	a) a type of rock
b) ecosystem, species and genetic diversity	b) an insubstantial element.
c) ecosystem, species and gender diversity	c) one that many other depends on for their survival
3. Who eats the leftovers of the herbivores such as the tapir ad the agouti?	6. What can biodiversity give us to face the unpredictability of the future?
a) Insects	a) a fishing net
b) Carnivores	b) an insurance policy
c) Humans	c) a tip

2. Read the transcript attached in $\frac{\text{Annex } 9^5}{\text{Annex } 9^5}$ to this document. Do you know the meaning of all the words and expressions in bold?

⁵ Annex 9 will be a part of the Students' Guide. Thus, when given to the student, the number of the annex will be modified and it will be addressed as Annex 2 to the Students Guide.



Lesson 2. Pre-task

1. Read the dialogue that Tom & James:

- J.-Hi, Tom. How are you?
- T.-I am good, James, how about you?
- J.-I am feeling great! I am looking forward to our trip to Hualapai Indian Reservation!
- T.-Me too!! So, we are going to Las Vegas that weekend. Do you want us to take the train to Hualapai? Or do you prefer renting a car?
- J.-Let's take the train. Wait. <u>I will check the schedule</u>. It says that **the train leaves from Las Vegas at 09:00**. That means that **it arrives at Hualapai around noon.**
- T.-Is that too late? How are we going to move around the area?
- J. We can take the bus...or we can try hitchhiking like old times.
- T.-No, let's take the bus. I don't want to repeat last time's experience hitchhiking. It was horrible!!
- J.-Oh! It says here that they offer rafting in the rapids of the Colorado River! We should definitely do that.
- T.-Absolutely, let's go! I also want to visit the Grand Canyon Caverns and, of course, the Skywalk!!
- J.-We are going to have a great time visiting the Reservation, you'll see. I hope we also get to meet new people.
- T.-Yes, I want to listen to their thoughts about how global warming is affecting the area.
- J.-You are right. That could be interesting. Let's go to class, we are already late.
- T. Yes, you are right... By the way, do you want to meet tomorrow to play basketball?
- J. I am playing the guitar with my band tomorrow, but let's play on Friday.
- T. James, next Friday is your birthday! We have a party!
- J. That's right! I had already forgotten about it! [...]

Tom & James Schedule

Time	Activity
08:00	Wake up in Las Vegas
08:30	Enjoy a nutritious breakfast
09:00	Take the train to Hualapai Indian Reservation
12:00	Arrival to the Reservation
12:30	Visit Grand Canyon Skywalk
13:30	Lunch time!
14:30	Visit the Grand Canyon Caverns
16:00	Rafting the rapids of Colorado River
18:00	Go for a walk to Hualapai Ranch
19:00	Take the train back to Las Vegas

Have you noticed that the present simple and continuous can be used in some cases to talk about the future?

Present simple & Present continuous to talk about the future (Cambridge University Press, n.d.-b; c)

Present simple

-To talk about a fixed schedule or timetable: The train leaves from Las Vegas at 09:00

-To talk about facts: Next Friday is your birthday.

Present continuous

-To talk about plans that we have already made or arranged for the future:

I am playing the guitar with my band tomorrow

Will & be going to are both used to talk about the future!

What have you learned during the pre-task?

- ✓ The importance of biodiversity
- ✓ How to plan a trip and create a schedule
- ✓ Uses of the present simple & continuous to talk about the future



Lesson 2. Goals:

- -Schedule a trip
- -Take part in informal conversations while scheduling a trip in their teams.
- -Organize information in a coherent way

Task instructions

- Schedule a trip to the American Indian
 Tribe you chose in the previous lesson
- 2. Create a mind map of your schedule (you can also do a timeline, a table, etc. Be creative!)
- 3. Write a dialogue that reflects the different transport and timing options that you considered before deciding on a schedule using the present simple and present continuous to describe future events at least in three sentences (140 words minimum).

3. Culture & Traditions

LISTENING WORKSHEET 2. A PAIUTE TAKE ON BRYCE CANYONS HOODOOS (POE & SIEGEL, 2008)

1. Listen to the radio talk show in the Genial.ly presentation, answer the following questions, and choose the right answer⁶:

GENERAL QUESTIONS	2. What was the Coyote?
	1. A normal animal
1. What is the Bryce Canyon National Park famous for?	2. A weird creature
	3. A powerful god
2. Why did the animals living in the Bryce Canyon complained about the	3. Why was the Coyote's invitation to a banquet quite an offer?
"To-when-an-ung-wa"?	1. Because in the desert there is not a lot of food
	2. Because they never had a banquet before
	3. Because they had never been invited to a party before
3. What was the Coyote famous for?	
	4. How did the "To-when-an-ung-wa" dressed to go to the
	banquet?
MULTIPLE CHOICE QUESTIONS	1. In black
	2. In their most-colourful clothing
1. What does "To-when-an-ung-wa" mean?	3. Naked
1. Coyote	
2. Legend People	5. What did the Coyote do to punish the "To-when-an-ung-wa"?
3. Bryce Canyon	1. He turned them to stone
	2. He threw them to the river
	3. They died in the Titanic

⁶ The transcript in accessible directly on the webpage.

Lesson 3. Pre-task

1. Read the letter and think about the structures in bold. Do you notice any difference between the uses of will & be going to?



ccccccccc

INSTRUCTIONS

- 1. Research an interesting cultural trait, legend or myth of the Indian Tribe you have chosen.
- 2. Tell us about it (write an essay or a poem, tape a video telling the story, whatever you want!)
- 3. You already have created a schedule of your visit to an Indian Reservation. Write a letter or an e-mail to a friend telling them what are you going to do there and what experiences you expect to have once you arrive there. Is there something that you are really curious about? Is there anything you won't like to see at all? Make us of the future simple whenever possible.

What have you learned in the pre-task?

- ✓ The legend of the formation of Hoodoos
- ✓ How the future simple is formed
- ✓ How to write a letter to talk about the future

Future simple: will/be going to (Cambridge University Press, n.d.-d; e)

Will

Be going to

-To state facts or certainty in the -To express intentions future

By the end of next year, I won't be organizing and creating games! in high school anymore!

-To announce decisions & make Teacher: "You are going to work offers

We will visit the Bryce Canyon. Will you come with us?

I am going to spend one week

-To give commands

on your projects today".

-To make promises

I promise I will tell you all about it in my next e-mail.

Will is used to express certainty or facts in the future whereas be going to is used to emphasise a decision that we have made or something that is already made clear in the present.

We will visit the Bryce Canyon I am going to work as a game coordinator.



Lesson 3. Goals:

- -Know, value and respect other cultures, traditions & beliefs
- -Understand personal correspondence describing events, experiences and feelings
- -Write an e-mail to a friend describing a future trip



4. Planning a trip

1. Read the travel proposal. Have you used any of the linkers in bolds before? Do you know how to use them?

A TRAVEL PROPOSAL: SOLVANG, CALIFORNIA

INTRODUCTION

Many people believe that New York or L.A. are the best destinations if you are planning to travel to the United States. However, I believe that small towns like Solvang should be at the top of everyone's list. Located in Santa Barbara County, Solvang was founded by Danish immigrants & it was named one of the "10 Most Beautiful Small Towns in the Western United States" by the Sunset Magazine (Solvang Conference & Visitors Bureau, n.d.). Not only is Solvang beautiful but also the weather is really good: the breeze is usually warm and the sun is always shining. That being the case, my friends & I have decided to go there for a week.

BODY

During our stay, we are going to do a one-day trip to Las Vegas, where we will be staying at The Venetian Hotel. What's more, we hope we will be able to rent some Gondolas!



We would like to make new friends in addition to improving our English, of course. Moreover, by the time we come back to Madrid we hope to have eaten plenty of burgers. We will try to bring some American groceries for our classmates as well. When we arrive to Madrid, we will already have eaten pizza in Chicago, we will have slept at the Hualapai Indian Reservation and we will have visited the famous Hollywood sign in Los Angeles. I think once we arrive we will feel really nostalgic!

CONCLUSION

To sum up, you do not need to go to big cities to have a good time. Staying in a small city can be cheaper as well as more comfortable than in a big one because fewer people choose to stay there. Finally, if you miss city life you can always plan a one-day trip.

Useful linkers & connectors that could help you in your writing:

But > However, nevertheless, nonetheless Not only (+verb) ... but...

What's more... Moreover In addition to ...as well as...

To sum up Finally Lastly



Future continuous & future perfect simple (Cambridge University Press, n.d.-f; g.)

Future continuous

-For actions in progress at a certain time in the future

Tomorrow at 10 a.m. we will be eating ice cream in Las Vegas.

This time next year I will be studying 1st of Bachillerato.

-When we want to make offers, to make clear the action doesn't require an effort on our part.

I will be passing by the travel agency later, would you like me to bring you a brochure?

-For things that are likely to happen, because they are part of our routines.

On Monday at 11 a.m. I will be rehearsing with the band.

Future perfect simple

-For actions that will be completed at a certain time in the future.

By next week we will have finished this project.

This time next year I will have finished 4th of ESO.

2. Write a formal travel proposal to the closest city to the American Indian Tribe you have chosen individually. Afterwards, read it in your teams, and choose the best one to include it in your presentations!



- ✓ Why visiting Solvang is a good idea if you are travelling to California
- ✓ How to use the future continuous and the future perfect

-Understand explanations; different points of view or opinions in a variety of contexts during an informal conversation they are part of.

Lesson 4. Preparing for the debate

Watch the video in the Genial.ly presentation to get some context about the nature of the debate. During next class, we are going to do a Public Forum Debate regarding the end of the American Indian Mascots.

First of all, there will be three different teams:

- ✓ 10 students will represent the National Congress of American Indians (NCAI)
- ✓ 9 students will represent Texas
- ✓ 10 students will represent the High School

Do your research regarding the following questions:

National Congress of American Indians

- 1. Why should School Indian Mascots be banned? (Provide 3 main arguments)
- 2. What alternatives do High Schools have instead of naming their mascots like Indian Tribes?

The State of Texas

- 1. Why do you support the High School's opinion?
- 2. Are there any other States that share your opinion? Which States think differently about the topic?

The High School

- 1. Why should School Indian Mascots keep their names? (Provide 3 main arguments)
- 2. Do you think School Indian Mascots perpetuate negative Indian stereotypes? Why?



TIP: try to make use of the future sentence structures learned throughout the Unit.

5. The Public Forum Debate: School Mascots

Instructions

After the teams are made, you have 10 minutes to prepare. Then, the Public Forum Debate will follow a clear structure:



- 1. A speaker per team will deliver an introduction statement and present their case.
- 2. Each team will provide their strongest argument and contradict other teams' arguments. This section will be repeated twice so by the end all the teams must have provided two main arguments to support their point of view.
- 3. Taken into account all the arguments and counter arguments provided during the debte, each team will prepare their closing speech.
- 4. One speaker per team will deliver the closing argument (if someone has not actively participated during the debate he/she/they will act as the speaker).

Everyone has to participate before the end of the debate!!

Lesson 5. Goals:

- -Show commitment to the tasks. Make suggestions, support ideas and express their opinions using adequate expressions and language structures.
- -Take part of a formal conversation interacting politely and respectfully, without interrupting your classmates and valuing other points of view.

6 & 7. Final presentations

You will present your projects in the Auditorium.

Here are some tips to help you prepare for the presentation:

- **o** Be creative in the way you present your project.
- o Provide a brief explanation of every tasks in which you have worked on during the Unit:
 - 1. Talk about your American Indian Tribe: history, location, impact of climate change.
 - 2. Show and explain the organization of your trip by enacting the dialogue you created in the 2nd session of the Unit.
 - 3. Tell the class the cultural trait, legend or myth related to your American Indian Tribe.
 - 4. Describe the plans that you have made for your trip to the American Indian Tribe.
- Finish your presentation with a brief summary of the elements that have made the most impact on you during your research.
- o Memorize the key elements of your presentation. It will help you to reduce the stress levels!
- o Practice the presentation in front of a mirror.
- o Don't forget to bring water!



Lesson 6 & 7. Goals:

- -Create well-structured and brief presentations using a visual aid, such as Genial.ly, about an academic subject, organizing the basic information in a coherent way, explaining the key ideas briefly and clearly and answering simple questions from the audience in a clear and calm way.
- -Practice the habit of teamwork for personal development.

16. Annexes

Annex 1

«Objetivos de la etapa

La Educación Secundaria Obligatoria contribuirá a desarrollar en los alumnos las capacidades que les permitan:

- a) Asumir responsablemente sus deberes, conocer y ejercer sus derechos en el respeto a los demás, practicar la tolerancia, la cooperación y la solidaridad entre las personas y grupos, ejercitarse en el diálogo afianzando los derechos humanos y la igualdad de trato y de oportunidades entre mujeres y hombres, como valores comunes de una sociedad plural y prepararse para el ejercicio de la ciudadanía democrática.
- b) Desarrollar y consolidar hábitos de disciplina, estudio y trabajo individual y en equipo como condición necesaria para una realización eficaz de las tareas del aprendizaje y como medio de desarrollo personal.
- c) Valorar y respetar la diferencia de sexos y la igualdad de derechos y oportunidades entre ellos. Rechazar la discriminación de las personas por razón de sexo o por cualquier otra condición o circunstancia personal o social. Rechazar los estereotipos que supongan discriminación entre hombres y mujeres, así como cualquier manifestación de violencia contra la mujer.
- d) Fortalecer sus capacidades afectivas en todos los ámbitos de la personalidad y en sus relaciones con los demás, así como rechazar la violencia, los prejuicios de cualquier tipo, los comportamientos sexistas y resolver pacíficamente los conflictos.
- e) Desarrollar destrezas básicas en la utilización de las fuentes de información para, con sentido crítico, adquirir nuevos conocimientos. Adquirir una preparación básica en el campo de las tecnologías, especialmente las de la información y la comunicación.
- f) Concebir el conocimiento científico como un saber integrado, que se estructura en distintas disciplinas, así como conocer y aplicar los métodos para identificar los problemas en los diversos campos del conocimiento y de la experiencia.

- g) Desarrollar el espíritu emprendedor y la confianza en sí mismo, la participación, el sentido crítico, la iniciativa personal y la capacidad para aprender a aprender, planificar, tomar decisiones y asumir responsabilidades.
- h) Comprender y expresar con corrección, oralmente y por escrito, en la lengua castellana y, si la hubiere, en la lengua cooficial de la Comunidad Autónoma, textos y mensajes complejos, e iniciarse en el conocimiento, la lectura y el estudio de la literatura.
- i) Comprender y expresarse en una o más lenguas extranjeras de manera apropiada.
- j) Conocer, valorar y respetar los aspectos básicos de la cultura y la historia propias y de los demás, así como el patrimonio artístico y cultural.
- k) Conocer y aceptar el funcionamiento del propio cuerpo y el de los otros, respetar las diferencias, afianzar los hábitos de cuidado y salud corporales e incorporar la educación física y la práctica del deporte para favorecer el desarrollo personal y social. Conocer y valorar la dimensión humana de la sexualidad en toda su diversidad. Valorar críticamente los hábitos sociales relacionados con la salud, el consumo, el cuidado de los seres vivos y el medio ambiente, contribuyendo a su conservación y mejora.
- l) Apreciar la creación artística y comprender el lenguaje de las distintas manifestaciones artísticas, utilizando diversos medios de expresión y representación» (Decreto 48/2015, de 14 de mayo, del Consejo de Gobierno, por el que se establece para la Comunidad de Madrid el currículo de la Educación Secundaria Obligatoria, pp.2-3).

Annex 2

«Bloque 1. Comprensión de textos orales

Estrategias de comprensión

- -Movilización de información previa sobre tipo de tarea y tema.
- -Identificación del tipo textual, adaptando la comprensión al mismo.

Distinción de tipos de comprensión (sentido general, información esencial, puntos principales, detalles relevantes).

- -Formulación de hipótesis sobre contenido y contexto.
- -Inferencia y formulación de hipótesis sobre significados a partir de la comprensión de elementos significativos, lingüísticos y paralingüísticos.
- -Reformulación de hipótesis a partir de la comprensión de nuevos elementos.
- -Uso de estrategias de comprensión de los mensajes orales: contexto verbal y no verbal, conocimientos previos sobre la situación, identificación de palabras clave, identificación de la actitud e intención del hablante.

Aspectos socioculturales y sociolingüísticos:

- -Convenciones sociales, normas de cortesía y registros;
- -Costumbres, valores, creencias y actitudes; lenguaje no verbal.

Funciones comunicativas

- -Iniciación y mantenimiento de relaciones personales y sociales.
- -Descripción de cualidades físicas y abstractas de personas, objetos, lugares y actividades.
- -Narración de acontecimientos pasados puntuales y habituales, descripción de estados y situaciones presentes, y expresión de sucesos futuros.
- -Petición y ofrecimiento de información, indicaciones, opiniones y puntos de vista, consejos, advertencias y avisos.
- -Expresión del conocimiento, la certeza, la duda y la conjetura.
- -Expresión de la voluntad, la intención, la decisión, la promesa, la orden, la autorización y la prohibición.
- -Expresión del interés, la aprobación, el aprecio, la simpatía, la satisfacción, la esperanza, la confianza, la sorpresa y sus contrarios.

-Formulación de sugerencias, deseos, condiciones e hipótesis.

-Establecimiento y mantenimiento de la comunicación y organización del discurso.

Estructuras sintáctico discursivas

-Léxico oral de uso común (recepción) relativo a identificación personal; vivienda,

hogar y entorno; actividades de la vida diaria; familia y amigos; trabajo y ocupaciones;

tiempo libre, ocio y deporte; viaje y vacaciones; salud y cuidados físicos; educación y

estudio, compras y actividades comerciales; alimentación y restauración; transporte;

lengua y comunicación; medio ambiente, clima y entorno natural; y tecnologías de la

información y la comunicación.

-Patrones sonoros, acentuales, rítmicos y de entonación.

CONTENIDOS ESPECÍFICOS

-Comprensión del significado general y específico de entrevistas sobre temas conocidos

presentados de forma clara y organizada.

-Comprensión de la comunicación interpersonal, con el fin de contestar de forma

inmediata.

-Comprensión general y de detalles más relevantes de Programas emitidos por los

medios audiovisuales con lenguaje claro y sencillo.

Bloque 2: Producción de textos orales: expresión e interacción

Estrategias de producción:

Planificación

-Concebir el mensaje con claridad, distinguiendo su idea o ideas principales y su

estructura básica.

-Adecuar el texto al destinatario, contexto y canal, aplicando el registro y la estructura

de discurso adecuados a cada caso.

Ejecución

-Expresar el mensaje con claridad, coherencia, estructurándolo adecuadamente y

ajustándose, en su caso, a los modelos y fórmulas de cada tipo de texto.

- -Reajustar la tarea (emprender una versión más modesta de la tarea) o el mensaje (hacer concesiones en lo que realmente le gustaría expresar), tras valorar las dificultades y los recursos disponibles.
- -Apoyarse en y sacar el máximo partido de los conocimientos previos (utilizar lenguaje "prefabricado", etc.).
- -Compensar las carencias lingüísticas mediante procedimientos lingüísticos, paralingüísticos o paratextuales:

Lingüísticos:

- -Modificar palabras de significado parecido.
- -Definir o parafrasear un término o expresión.

Paralingüísticos y paratextuales

- -Pedir ayuda
- -Señalar objetos, usar deícticos o realizar acciones que aclaran el significado.
- -Usar lenguaje corporal culturalmente pertinente (gestos, expresiones faciales, posturas, contacto visual o corporal, proxémica).
- -Usar sonidos extralingüísticos y cualidades prosódicas convencionales.

Aspectos socioculturales y sociolingüísticos:

- -Convenciones sociales, normas de cortesía y registros;
- -Costumbres, valores, creencias y actitudes; lenguaje no verbal.
- -Valoración del enriquecimiento personal que supone la relación con personas pertenecientes a otras culturas.
- -Respeto a las diferencias de opinión sobre temas de interés y comprensión de distintas perspectivas socioculturales.

Funciones comunicativas

- -Iniciación y mantenimiento de relaciones personales y sociales.
- -Descripción de cualidades físicas y abstractas de personas, objetos, lugares y actividades.
- -Narración de acontecimientos pasados puntuales y habituales, descripción de estados y situaciones presentes, y expresión de sucesos futuros.
- -Petición y ofrecimiento de información, indicaciones, opiniones y puntos de vista, consejos, advertencias y avisos.
- -Expresión del conocimiento, la certeza, la duda y la conjetura.

- -Expresión de la voluntad, la intención, la decisión, la promesa, la orden, la autorización y la prohibición.
- -Expresión del interés, la aprobación, el aprecio, la simpatía, la satisfacción, la esperanza, la confianza, la sorpresa y sus contrarios.
- -Formulación de sugerencias, deseos, condiciones e hipótesis.
- -Establecimiento y mantenimiento de la comunicación y organización del discurso.

CONTENIDOS ESPECÍFICOS

- -Participación en conversaciones y simulaciones sobre temas cotidianos y de interés personal con diversos fines comunicativos, mostrando respeto hacia los errores y dificultades que puedan tener los demás.
- -Empleo de respuestas espontáneas y precisas a situaciones de comunicación en el aula.
- -Comprensión de la comunicación interpersonal, con el fin de contestar de forma inmediata.
- -Uso de convenciones propias de la conversación en actividades de comunicación reales y simuladas: turno de palabra, cambio de tema, etc.
- -Uso autónomo de estrategias de comunicación para iniciar, mantener y terminar la interacción.
- -Posibilidad de representación de una obra dramática.
- -Producción oral de descripciones, narraciones y explicaciones sobre experiencias, acontecimientos y contenidos diversos, teniendo en cuenta los elementos de cohesión y coherencia.
- -Valoración de la corrección formal en la producción de mensajes orales.
- -Interés e iniciativa en la realización de intercambios comunicativos con hablantes o aprendices de la lengua extranjera, utilizando medios digitales.
- -Uso apropiado de fórmulas lingüísticas asociadas a situaciones concretas de comunicación: cortesía, acuerdo, discrepancia, etc.

Bloque 3: Comprensión de textos escritos

Estrategias de comprensión

- -Movilización de información previa sobre tipo de tarea y tema.
- -Identificación del tipo textual, adaptando la comprensión al mismo.

- -Distinción de tipos de comprensión (sentidos general, información esencial, puntos principales, detalles relevantes).
- -Formulación de hipótesis sobre contenido y contexto.
- -Inferencia y formulación de hipótesis sobre significados a partir de la comprensión de elementos significativos, lingüísticos y paralingüísticos.
- -Reformulación de hipótesis a partir de la comprensión de nuevos elementos.
- -Consolidación de estrategias de lectura ya utilizadas.

Aspectos socioculturales y sociolingüísticos:

- -Convenciones sociales, normas de cortesía y registros;
- -Costumbres, valores, creencias y actitudes; lenguaje no verbal.
- -Identificación, conocimiento y valoración crítica de las costumbres, normas, actitudes y valores de la sociedad cuya lengua se estudia, y respecto a patrones culturales distintos a los propios.
- -Profundización en el conocimiento de los elementos culturales más relevantes de los países donde se habla la lengua extranjera, obteniendo la información por diferentes medios.

Funciones comunicativas

- -Iniciación y mantenimiento de relaciones personales y sociales.
- -Descripción de cualidades físicas y abstractas de personas, objetos, lugares y actividades.
- -Narración de acontecimientos pasados puntuales y habituales, descripción de estados y situaciones presentes, y expresión de sucesos futuros.
- -Petición y ofrecimiento de información, indicaciones, opiniones y puntos de vista, consejos, advertencias y avisos.
- -Expresión del conocimiento, la certeza, la duda y la conjetura.
- -Expresión de la voluntad, la intención, la decisión, la promesa, la orden, la autorización y la prohibición.
- -Expresión del interés, la aprobación, el aprecio, la simpatía, la satisfacción, la esperanza, la confianza, la sorpresa, y sus contrarios.
- -Formulación de sugerencias, deseos, condiciones e hipótesis.
- -Establecimiento y mantenimiento de la comunicación y organización del discurso.

Estructuras sintáctico-discursivas.

-Léxico escrito de uso común (producción) relativo a identificación del personal;

vivienda, hogar y entorno; actividades de la vida diaria; familia y amigos; trabajo y

ocupaciones; tiempo libre, ocio y deporte; viajes y vacaciones; saludo y cuidados

físicos; educación y estudio; compras y actividades comerciales, alimentación y

restauración, transporte; lengua y comunicación; medio ambiente; clima y entorno

natural; y tecnologías de la información y la comunicación.

-Patrones gráficos y convenciones ortográficas.

CONTENIDOS ESPECÍFICOS

-Identificación del tema de un escrito con el apoyo contextual que éste contenga.

-Identificación de la intención del autor.

-Inferencia de significados e informaciones desconocidas, mediante la interpretación de

elementos lingüísticos y no lingüísticos.

-Comprensión general y específica de diversos textos, en soporte papel y digital, de

interés general o referidos a contenidos de otras materias del currículo.

-Obtención de información a partir de distintas fuentes, en soporte papel, digital o

multimedia, para la realización de tareas específicas.

-Lectura comentada y dramatizada de obras teatrales breves o de fragmentos de algunos

de los periodos indicados, reconociendo la estructura y componentes del texto teatral.

-Lectura autónoma de textos más extensos relacionados con sus intereses.

-Acercamiento a algunos autores relevantes de la literatura de otros países.

-Consolidación en la utilización de la biblioteca del centro o de bibliotecas virtuales

como fuente de obtención de información y de modelos de producción escrita.

-Desarrollo de la autonomía lectora, y aprecio por la literatura de otros países como

fuente de placer y de conocimiento de otros tiempos y culturas para buscar conexiones

con la cultura propia y trazar comparaciones entre ellos y los propios de la lengua

castellana.

-Reconocimiento y valores de los grandes temas y comparación en su tratamiento en

textos de la literatura en lengua castellana.

Bloque 4: Producción de textos escritos: expresiones e interacción.

Estrategias de producción:

Planificación

- -Movilizar y coordinar las propias competencias generales y comunicativas con el fin de realizar eficazmente la tarea (repasar qué se sabe sobre el tema, qué se puede o que se quiere decir, etc.)
- -Localizar y usar adecuadamente recursos lingüísticos o temáticos (uso de un diccionario o gramática, obtención de ayuda, etc).
- -Utilización de estrategias en el proceso de composición escrita (planificación, textualización y revisión).

Ejecución

- -Expresar el mensaje con claridad, coherencia, estructurándolo adecuadamente y ajustándose, en su caso, a los modelos y fórmulas de cada tipo de texto.
- -Reajustar la tarea (emprender una versión más modesta de la tarea) o el mensaje (hacer concesiones en lo que realmente le gustaría expresar), tras valorar las dificultades y los recursos disponibles.
- -Apoyarse en y sacar el máximo partido de los conocimientos previos (utilizar lenguaje "prefabricado", etc.).

Aspectos socioculturales y sociolingüísticos:

- -Convenciones sociales, normas de cortesía y registros;
- -Costumbres, valores, creencias y actitudes; lenguaje no verbal.

Funciones comunicativas

- -Iniciación y mantenimiento de relaciones personales y sociales.
- -Descripción de cualidades físicas y abstractas de personas, objetos, lugares y actividades.
- -Narración de acontecimientos pasados puntuales y habituales, descripción de estados y situaciones presentes, y expresión de sucesos futuros.
- Petición y ofrecimiento de información, indicaciones, opiniones y puntos de vista, consejos, advertencias y avisos.
- -Expresión del conocimiento, la certeza, la duda y la conjetura.
- -Expresión de la voluntad, la intención, la decisión, la promesa, la orden, la autorización y la prohibición.
- -Expresión del interés, la aprobación, el aprecio, la simpatía, la satisfacción, la esperanza, la confianza, la sorpresa y sus contrarios.

- -Formulación de sugerencias, deseos, condiciones e hipótesis.
- -Establecimiento y mantenimiento de la comunicación y organización del discurso.

Estructuras sintáctico-discursivas.

- -Léxico escrito de uso común (producción) relativo a identificación personal; vivienda, hogar y entorno; actividades de la vida diaria; familia y amigos; trabajo y ocupaciones; tiempo libre, ocio y deporte; viajes y vacaciones; salud y cuidados físicos; educación y estudio; compras y actividades comerciales; alimentación y restauración; transporte; lengua y comunicación; medio ambiente, clima y entorno natural; y tecnologías de la información y la comunicación.
- -Patrones gráficos y convenciones ortográficas.

CONTENIDOS ESPECÍFICOS

- -Composición de textos diversos, con léxico adecuado al tema y el contexto, con los elementos necesarios de cohesión para marcar con claridad la relación entre ideas, utilizando el proceso de composición escrita (planificación, textualización y revisión).
- -Uso con cierta autonomía del registro apropiado al lector al que va dirigido el texto (formal e informal).
- -Comunicación personal con hablantes de la lengua extranjera a través de correspondencia postal o utilizando medios informáticos.
- -Uso correcto de la ortografía y de los diferentes signos de puntuación.
- -Interés por la presentación cuidada de los textos escritos, en soporte papel y digital» (Decreto 48/2015, de 14 de mayo, del Consejo de Gobierno, por el que se establece para la Comunidad de Madrid el currículo de la Educación Secundaria Obligatoria, pp. 164-169).

«4º ESO CONTENIDOS LINGÜÍSTICOS ESPECÍFICOS DE INGLÉS

- A) Funciones del lenguaje y gramática.
- -Consolidación y sudo de estructuras y funciones asociadas a diferentes situaciones de comunicación.
- -Describir y comparar hábitos y estilos de vida con acciones en curso. Presente simple y continuo. *Used to* + infinitivo. Pronombres interrogativos.
- -Expresar hechos pasados vinculados con el presente o con un pasado anterior. Pasado simple y continuo. Presente perfecto: *for, since, already, yet, etc.* Preguntas sujeto y objeto. Marcadores del discurso.
- -Hacer predicciones y expresar intenciones. Expresar certeza y probabilidad. Will. *Be* going to/Presente continuo. Oraciones temporales y condicionales (tipo I). *May/might/can/can't*, etc.
- -Expresar preferencias y opiniones. Hacer invitaciones y responder a las mismas. *I love/like/enjoy/don't like/hate/it's too...*, etc. Conectores: *and, but, because, but, so, such, both*, etc. Adjetivos en grado comparativo y superlativo.
- -Expresar hipótesis y dar consejos. Oraciones condicionales (tipo II). Should/Shouldn't.
- -Transmitir las opiniones e ideas de otros. Estilo indirecto. Expresiones temporales.
- -Expresar procesos y cambios. Voz pasiva.
- -Describir e identificar cosas, lugares y personas. Pronombres relativos. Oraciones de relativo específicas. Compuestos de *some/any*.
- -Relaciones temporales, afirmación, exclamación, negación, interrogación, expresión del tiempo pasado, expresión del aspecto.
- -Expresión de la modalidad: factualidad, necesidad, obligación, permiso, intención.
- -Expresión de la cantidad, espacio, tiempo, modo.

B) Léxico.

- -Uso de expresiones comunes, frases hechas y léxico sobre temas de interés personal y general, temas cotidianos y temas relacionados con contenidos de otras materias del currículo.
- -Reconocimiento de sinónimos, antónimos, "false friends" y formación de palabras a partir de prefijos y sufijos.

C) Fonética.

- -Reconocimiento progresivo de los símbolos fonéticos y pronunciación de fonemas de especial dificultad. Pronunciación de formas contractas. Pronunciación de la terminación e formas de tiempos verbales. Formas débiles.
- -Reconocimiento y producción autónoma de diferentes patrones de ritmo, entonación y acentuación de palabras y frases» (Decreto 48/2015, de 14 de mayo, del Consejo de Gobierno, por el que se establece para la Comunidad de Madrid el currículo de la Educación Secundaria Obligatoria, pp. 170-171).

«4° ESO

Criterios de evaluación y estándares de aprendizaje evaluables

Bloque 1. Comprensión de textos orales

Criterios de evaluación:

Identificar el sentido general, la información esencial, los puntos principales y los detalles más relevantes en textos orales breves o de longitud media, claramente estructurados, y transmitidos de viva voz o por medios técnicos y articulados a una velocidad media, en un registro formal, informal o neutro, y que traten de aspectos concretos o abstractos de temas generales, sobre asuntos cotidianos en situaciones corrientes o medios habituales, o sobre los propios intereses en los ámbitos personal, público, educativo y ocupacional/laboral, siempre que las condiciones acústicas no distorsionen el mensaje y se pueda volver a escuchar lo dicho.

Conocer y saber aplicar las estrategias adecuadas para la comprensión del sentido general, la información esencial, los puntos e ideas principales o los detalles relevantes del texto.

Conocer y utilizar la comprensión del texto los aspectos socioculturales y sociolingüísticos relativos a la vida cotidiana (hábitos y actividades de estudio, trabajo y ocio), condiciones de vida (hábitat, estructura socio-económica), relaciones interpersonales (generacionales, entre hombres y mujeres, en el ámbito educativo, ocupaciones e institucional), comportamiento (posturas, expresiones faciales, uso de la voz, contacto visual, proxémica), y convenciones sociales (actitudes, valores).

Distinguir la función o funciones comunicativas más relevantes del texto y un repertorio de sus exponentes más comunes, así como patrones discursivos de uso frecuente relativos a la organización y ampliación o restructuración de la información (p. e. nueva frente a conocida; ejemplificación; resumen).

Aplicar a la comprensión del texto los conocimientos sobre los constituyentes y la organización de patrones sintácticos y discursivos de uso frecuente en la comunicación

oral, así como sus significados asociados (p. e. una estructura interrogativa para expresar sorpresa).

Reconocer léxico oral de uso común relativo a asuntos cotidianos y a temas generales o relacionados con los propios intereses, estudios y ocupaciones, y un repertorio limitado de expresiones y modismos de uso frecuente cuando el contexto o el apoyo visual facilitan la comprensión.

Discriminar patrones sonoros, acentuales, rítmicos y de entonación de uso común, y reconocer los significados e intenciones comunicativas generales relacionados con los mismos.

Estándares de aprendizaje evaluables:

- 1. Capta los puntos principales y detalles relevantes de mensajes grabados o de viva voz, claramente articulados, que contengan instrucciones, indicaciones u otra información, incluso de tipo técnico (p. e. en contestadores automáticos, o sobre cómo realizar un experimento en clase o cómo utilizar una máquina o dispositivo en el ámbito ocupacional).
- 2. Entiende lo que se le dice en transacciones y gestiones cotidianas y estructuradas (p. e. en bancos, tiendas, hoteles, restaurantes, transportes, centros educativos, lugares de trabajo), o menos habituales (p. e. en una farmacia, un hospital, en una comisaría o un organismo público), si puede pedir confirmación de algunos detalles.
- 3. Identifica las ideas principales y detalles relevantes de una conversación formal o informal de cierta duración entre dos o más interlocutores que tiene lugar en su presencia y en la que se tratan temas conocidos o de carácter general o cotidiano, cuando el discurso está articulado con claridad y en una variedad estándar de la lengua.
- 4. Comprende, en una conversación informal en la que participa, explicaciones o justificaciones de puntos de vista y opiniones sobre diversos asuntos de interés personal, cotidianos o menos habituales, así como la formulación de hipótesis, la expresión de sentimientos y la descripción de aspectos abstractos de temas como, p. e., la música, el cine, la literatura o los temas de actualidad.
- 5. Comprende, en una conversación formal, o entrevista en la que participa (p. e. en centros de estudios o de trabajo), información relevante y detalles sobre asuntos prácticos relativos a actividades académicas u ocupacionales de carácter habitual y

predecible, siempre que pueda pedir que se le repita, o que se reformule, aclare o elabore, algo de lo que se le ha dicho.

6. Distingue, con apoyo visual o escrito, las ideas principales e información relevante en presentaciones o charlas bien estructuradas y de exposición clara sobre temas conocidos o de su interés relacionados con el ámbito educativo u ocupacional (p. e., sobre un tema académico o de divulgación científica, o una charla sobre la formación profesional en otros países).

7. Identifica la idea principal y aspectos significativos de noticias de televisión claramente articuladas cuando hay apoyo visual que complementa el discurso, así como lo esencial de anuncios publicitarios, series y películas bien estructurados y articulados con claridad, en una variedad estándar de la lengua, y cuando las imágenes facilitan la comprensión.

Bloque 2. Producción de textos orales: expresión e interacción

Criterios de evaluación:

Producir textos breves o de longitud media, tanto en conversación cara a cara como por teléfono u otros medios técnicos, en un registro formal, neutro o informal, en los que se intercambian información, ideas y opiniones, se justifican de manera simple pero suficiente los motivos de acciones y planes, y se formulan hipótesis, aunque a veces haya titubeos para buscar expresiones, pausas para reformular y organizar el discurso y sea necesario repetir lo dicho para ayudar al interlocutor a comprender algunos detalles.

Conocer y saber aplicar las estrategias más adecuadas para producir textos orales monológicos o dialógicos breves o de longitud media, y de estructura simple y clara, explotando los recursos de los que se dispone y limitando la expresión a los mismos; recurriendo, entre otros, a procedimientos como la definición simple de elementos para los que no se tienen las palabras precisas, o comenzando de nuevo con una nueva estrategia cuando falla la comunicación.

Incorporar a la producción del texto oral monológico o dialógico los conocimientos socioculturales y sociolingüísticos adquiridos relativos a relaciones interpersonales y convenciones sociales en los ámbitos personal, público, educativo y ocupacional/laboral, seleccionando y aportando información necesaria y pertinente, ajustando de manera adecuada la expresión al destinatario, al propósito comunicativo, al

tema tratado y al canal de comunicación, y expresando opiniones y puntos de vista con la cortesía necesaria.

Llevar a cabo las funciones requeridas por el propósito comunicativo, utilizando un repertorio de exponentes comunes de dichas funciones y los patrones discursivos habituales para iniciar y concluir el texto adecuadamente, organizar la información de manera clara, ampliarla con ejemplos o resumirla.

Mostrar un buen control, aunque con alguna influencia de la primera lengua u otras, sobre un amplio repertorio de estructuras sintácticas comunes, y seleccionar los elementos adecuados de coherencia y de cohesión textual para organizar el discurso de manera sencilla pero eficaz.

Conocer y utilizar léxico oral de uso común relativo a asuntos cotidianos y a temas generales o relacionados con los propios intereses, estudios y ocupaciones, y un repertorio limitado de expresiones y modismos de uso frecuente.

Pronunciar y entonar los enunciados de manera clara y comprensible, si bien los interlocutores pueden necesitar repeticiones si se trata de palabras y estructuras poco frecuentes, en cuya articulación pueden cometerse errores que no interrumpan la comunicación.

Mantener el ritmo del discurso con la fluidez suficiente para hacer comprensible el mensaje cuando las intervenciones son breves o de longitud media, aunque puedan producirse pausas, vacilaciones ocasionales o reformulaciones de lo que se quiere expresar en situaciones menos habituales o en intervenciones más largas.

Interactuar de manera sencilla pero efectiva en intercambios claramente estructurados, utilizando fórmulas o indicaciones habituales para tomar o ceder el turno de palabra, aunque se pueda necesitar la ayuda del interlocutor.

Estándares de aprendizaje evaluables:

1. Hace presentaciones breves, bien estructuradas, ensayadas previamente y con apoyo visual (p. e. PowerPoint), sobre aspectos concretos de temas académicos u ocupacionales de su interés, organizando la información básica de manera coherente, explicando las ideas principales brevemente y con claridad y respondiendo a preguntas sencillas de los oyentes articuladas de manera clara y a velocidad media.

- 2. Se desenvuelve adecuadamente en situaciones cotidianas y menos habituales que pueden surgir durante un viaje o estancia en otros países por motivos personales, educativos u ocupacionales (transporte, alojamiento, comidas, compras, estudios, trabajo, relaciones con las autoridades, salud, ocio), y sabe solicitar atención, información, ayuda o explicaciones, y hacer una reclamación o una gestión formal de manera sencilla pero correcta y adecuada al contexto.
- 3. Participa adecuadamente en conversaciones informales cara a cara o por teléfono u otros medios técnicos, sobre asuntos cotidianos o menos habituales, en las que intercambia información y expresa y justifica brevemente opiniones y puntos de vista; narra y describe de forma coherente hechos ocurridos en el pasado o planes de futuro reales o inventados; formula hipótesis; hace sugerencias; pide y da indicaciones o instrucciones con cierto detalle; expresa y justifica sentimientos, y describe aspectos concretos y abstractos de temas como, por ejemplo, la música, el cine, la literatura o los temas de actualidad.
- 4. Toma parte en conversaciones formales, entrevistas y reuniones de carácter académico u ocupacional, sobre temas habituales en estos contextos, intercambiando información pertinente sobre hechos concretos, pidiendo y dando instrucciones o soluciones a problemas prácticos, planteando sus puntos de vista de manera sencilla y con claridad, y razonando y explicando brevemente y de manera coherente sus acciones, opiniones y planes.

Bloque 3. Comprensión de textos escritos

Criterios de evaluación:

Identificarla información esencial, los puntos más relevantes y detalles importantes en textos, tanto en formato impreso como en soporte digital, breves o de longitud media y bien estructurados, escritos en un registro formal, informal o neutro, que traten de asuntos cotidianos o menos habituales, de temas de interés o relevantes para los propios estudios, ocupación o trabajo y que contengan estructuras y un léxico de uso común, tanto de carácter general como más específico.

Conocer y saber aplicar las estrategias más adecuadas para la comprensión del sentido general, la información esencial, los puntos e ideas principales o los detalles relevantes del texto.

Conocer, y utilizar para la comprensión del texto, los aspectos sociolingüísticos relativos a la vida cotidiana (hábitos y actividades de estudio, trabajo y ocio), condiciones de vida (hábitat, estructura socio-económica), relaciones interpersonales (generacionales, o en el ámbito educativo, ocupacional e institucional), y convenciones sociales (actitudes, valores), así como los aspectos culturales generales que permitan comprender información e ideas presentes en el texto (p. e. de carácter histórico o literario).

Distinguir la función o funciones comunicativas más relevantes del texto y un repertorio de sus exponentes más comunes, así como patrones discursivos de uso frecuente relativos a la organización y ampliación o restructuración de la información (p. e. nueva frente a conocida; ejemplificación; resumen).

Reconocer, y aplicar a la comprensión del texto, los constituyentes y la organización de estructuras sintácticas de uso frecuente en la comunicación escrita, así como sus significados asociados (p. e. una estructura interrogativa para expresar sorpresa).

Reconocer léxico escrito de uso común relativo a asuntos cotidianos y a temas generales o relacionados con los propios intereses, estudios y ocupaciones, y un repertorio limitado de expresiones y modismos de uso frecuente cuando el contexto o el apoyo visual facilitan la comprensión.

Reconocer las principales convenciones de formato, tipográficas, ortográficas y de puntuación, así como abreviaturas y símbolos de uso común y más específico (p. e. &, ¥), y sus significados asociados.

Estándares de aprendizaje evaluables:

- 1. Identifica información relevante en instrucciones detalladas sobre el uso de aparatos, dispositivos o Programas informáticos, y sobre la realización de actividades y normas de seguridad o de convivencia (p. e. en un evento cultural, en una residencia de estudiantes o en un contexto ocupacional).
- 2. Entiende el sentido general, los puntos principales e información relevante de anuncios y comunicaciones de carácter público, institucional o corporativo y claramente estructurados, relacionados con asuntos de su interés personal, académico u ocupacional (p. e. sobre ocio, cursos, becas, ofertas de trabajo).

- 3. Comprende correspondencia personal, en cualquier soporte incluyendo foros online o blogs, en la que se describen con cierto detalle hechos y experiencias, impresiones y sentimientos; se narran hechos y experiencias, reales o imaginarios, y se intercambian información, ideas y opiniones sobre aspectos tanto abstractos como concretos de temas generales, conocidos o de su interés.
- 4. Entiende lo suficiente de cartas, faxes o correos electrónicos de carácter formal, oficial o institucional como para poder reaccionar en consecuencia (p. e. si se le solicitan documentos para una estancia de estudios en el extranjero).
- 5. Localiza con facilidad información específica de carácter concreto en textos periodísticos en cualquier soporte, bien estructurados y de extensión media, tales como noticias glosadas; reconoce ideas significativas de artículos divulgativos sencillos, e identifica las conclusiones principales en textos de carácter claramente argumentativo, siempre que pueda releer las secciones difíciles.
- 6. Entiende información específica de carácter concreto en páginas Web y otros materiales de referencia o consulta claramente estructurados (p. e. enciclopedias, diccionarios, monografías, presentaciones) sobre temas relativos a materias académicas o asuntos ocupacionales relacionados con su especialidad o con sus intereses.
- 7. Comprende los aspectos generales y los detalles más relevantes de textos de ficción y textos literarios contemporáneos breves, bien estructurados y en una variante estándar de la lengua, en los que el argumento es lineal y puede seguirse sin dificultad, y los personajes y sus relaciones se describen de manera clara y sencilla.

Bloque 4. Producción de textos escritos: expresión e interacción

Criterios de evaluación:

Escribir, en papel o en soporte electrónico, textos breves o de longitud media, coherentes y de estructura clara, sobre temas de interés personal, o asuntos cotidianos o menos habituales, en un registro formal, neutro o informal, utilizando adecuadamente los recursos de cohesión, las convenciones ortográficas y los signos de puntuación más comunes, y mostrando un control razonable de expresiones, estructuras y un léxico de uso frecuente, tanto de carácter general como más específico dentro de la propia área de especialización o de interés.

Conocer, seleccionar y aplicar las estrategias más adecuadas para elaborar textos escritos breves o de media longitud, p. e. refraseando estructuras a partir de otros textos de características y propósitos comunicativos similares, o redactando borradores previos.

Incorporar a la producción del texto escrito los conocimientos socioculturales y sociolingüísticos adquiridos relativos a relaciones interpersonales y convenciones sociales en los ámbitos personal, público, educativo y ocupacional/laboral, seleccionando y aportando información necesaria y pertinente, ajustando de manera adecuada la expresión al destinatario, al propósito comunicativo, al tema tratado y al soporte textual, y expresando opiniones y puntos de vista con la cortesía necesaria.

Llevar a cabo las funciones requeridas por el propósito comunicativo, utilizando un repertorio de exponentes comunes de dichas funciones y los patrones discursivos habituales para iniciar y concluir el texto escrito adecuadamente, organizar la información de manera clara, ampliarla con ejemplos o resumirla.

Mostrar un buen control, aunque con alguna influencia de la primera lengua u otras, sobre un amplio repertorio de estructuras sintácticas comunes, y seleccionar los elementos adecuados de coherencia y de cohesión textual para organizar el discurso de manera sencilla pero eficaz.

Conocer y utilizar léxico escrito de uso común relativo a asuntos cotidianos y a temas generales o relacionados con los propios intereses, estudios y ocupaciones, y un repertorio limitado de expresiones y modismos de uso frecuente.

Utilizar las convenciones ortográficas, de puntuación y de formato más frecuentes con razonable corrección de modo que se comprenda el mensaje, aunque puede darse alguna influencia de la primera u otras lenguas; saber manejar los recursos básicos de procesamiento de textos para corregir los errores ortográficos de los textos que se producen en formato electrónico, y adaptarse a las convenciones comunes de escritura de textos en Internet (p. e. abreviaciones u otros en chats).

Estándares de aprendizaje evaluables:

1. Completa un cuestionario detallado con información personal, académica o laboral (p. e. para hacerse miembro de una asociación, o para solicitar una beca).

- 2. Escribe su curriculum vitae en formato electrónico, siguiendo, p. e., el modelo Europass.
- 3. Toma notas, mensajes y apuntes con información sencilla y relevante sobre asuntos habituales y aspectos concretos en los ámbitos personal, académico y ocupacional dentro de su especialidad o área de interés.
- 4. Escribe notas, anuncios, mensajes y comentarios breves, en cualquier soporte, en los que solicita y transmite información y opiniones sencillas y en los que resalta los aspectos que le resultan importantes (p. e. en una página Web o una revista juveniles, o dirigidos a un profesor o profesora o un compañero), respetando las convenciones y normas de cortesía y de la netiqueta.
- 5. Escribe, en un formato convencional, informes breves y sencillos en los que da información esencial sobre un tema académico, ocupacional, o menos habitual (p. e. un accidente), describiendo brevemente situaciones, personas, objetos y lugares; narrando acontecimientos en una clara secuencia lineal, y explicando de manera sencilla los motivos de ciertas acciones.
- 6. Escribe correspondencia personal y participa en foros, blogs y chats en los que describe experiencias, impresiones y sentimientos; narra, de forma lineal y coherente, hechos relacionados con su ámbito de interés, actividades y experiencias pasadas (p. e. sobre un viaje, sus mejores vacaciones, un acontecimiento importante, un libro, una película), o hechos imaginarios; e intercambia información e ideas sobre temas concretos, señalando los aspectos que le parecen importantes y justificando brevemente sus opiniones sobre los mismos.
- 7. Escribe correspondencia formal básica, dirigida a instituciones públicas o privadas o entidades comerciales, fundamentalmente destinada a pedir o dar información, solicitar un servicio o realizar una reclamación u otra gestión sencilla, observando las convenciones formales y normas de cortesía usuales en este tipo de textos» (Decreto 48/2015, de 14 de mayo, del Consejo de Gobierno, por el que se establece para la Comunidad de Madrid el currículo de la Educación Secundaria Obligatoria, pp. 173-178).

ATTITUDE TOWARDS LEARNING IN THE CLASSROOM

FEELINGS

1. The student enjoys communicating in English
1. Completely agree 2. Agree 3. Neutral 4. Disagree 5. Completely disagree
2. The student likes being an active participant in the class
 Completely agree Agree Neutral Disagree Completely disagree
3. The student feels capable to pass the class
1. Completely agree 2. Agree 3. Neutral 4. Disagree 5. Completely disagree

4. The student enjoys learning new things about the culture, history and traditions of the
people who speak the English language.
1. Completely agree 2. Agree 3. Neutral 4. Disagree 5. Completely disagree
BELIEFS
5. The student believes that learning English is useful to have a richer view of the
world.
1. Completely agree 2. Agree 3. Neutral 4. Disagree 5. Completely disagree
6. The student believes that learning English is a "challenge" and not as a "problem".
1. Completely agree 2. Agree 3. Neutral 4. Disagree 5. Completely disagree

7. The student believes that with work and effort he/she/they will pass the subject.
1. Completely agree 2. Agree 3. Neutral 4. Disagree 5. Completely disagree
8. The student believes that doing teamwork and tasks in the English language is helpfu
to incorporate the language to his/her/their daily lives.
1. Completely agree 2. Agree 3. Neutral 4. Disagree 5. Completely disagree
CONDUCT
9. The student brings all the necessary material to the classroom.
1. Completely agree
2. Agree
3. Neutral
4. Disagree
5. Completely disagree

10. The student cooperates with the rest of the class.
1. Completely agree 2. Agree 3. Neutral 4. Disagree 5. Completely disagree
11. The student helps others if he/she/they perceives that they need help.
1. Completely agree 2. Agree 3. Neutral 4. Disagree 5. Completely disagree
12. The student completes the tasks requested to be completed in class.
1. Completely agree 2. Agree 3. Neutral 4. Disagree 5. Completely disagree
(Morales, 2013; Muñoz, 2021a).

(Bl	Key Competences: 4 th of CSE (Blanco, 2008) (Muñoz, 2021b) (Directorate General XXII: Education, Training and Youth, 2019, p.14).							
		Needs more work 1	Good 2	Very good 3	Excellent 4			
Cı	ultural Awareness & expression							
	Expresses ideas, emotions and experiences using different art forms.							
	Shows interest to learn about the cultural heritage, traditions and history of other countries.							
	Works individually in an effective way to come up with a creative way of presenting the content of a given assignment.							
	Works in team effectively to come up with a creative way of presenting the content of a given assignment.							
INDICATORS	Shows curiosity towards the experience of people from other cultures and their ways of life.							
IND	Values cultural diversity.							
	Identifies and value different expressions of art, such as cinema or literature.							
	Respects opinions, ethnicities, cultures, traditions and ways of living divergent from his/her/their own.							

«Artículo 15

Proceso de aprendizaje y atención individualizada

- 1. La Consejería con competencias en materia de educación establecerá las medidas oportunas para que todos los alumnos alcancen el adecuado nivel en las competencias del currículo, así como los objetivos establecidos con carácter general para la Educación Secundaria Obligatoria; promoverá las medidas necesarias para que la tutoría personal de los alumnos y la orientación educativa, psicopedagógica y profesional, constituyan un elemento fundamental en la ordenación de esta etapa, y regulará las medidas para la atención de aquellos alumnos que manifiesten dificultades específicas de aprendizaje o de integración en la actividad ordinaria de los centros, los alumnos de alta capacidad intelectual y de los alumnos con discapacidad.
- 2. Los centros arbitrarán métodos que tengan en cuenta los diferentes ritmos de aprendizaje, favorezcan la capacidad de aprender por sí mismos y promuevan el trabajo en equipo.
- 3. En esta etapa se prestará una atención especial a la adquisición y el desarrollo de las competencias y se fomentará la correcta expresión oral y escrita y el uso de las matemáticas. A fin de promover el hábito de la lectura, se dedicará un tiempo a la misma en la práctica docente de todas las materias.

Artículo 16

Alumnos con necesidad específica de atención educativa

1. La intervención educativa en esta etapa debe facilitar el aprendizaje de todos los alumnos que requieran una atención educativa diferente de la ordinaria por presentar necesidades educativas especiales, por dificultades específicas de aprendizaje (entre ellas la dislexia), por presentar Trastorno por Déficit de Atención e Hiperactividad (TDAH), por sus altas capacidades intelectuales, por su incorporación tardía al sistema educativo, o por condiciones personales o de historia escolar. Corresponde a la Consejería con competencias en materia de educación adoptar las medidas necesarias para identificar a estos alumnos y valorar de forma temprana sus necesidades.

- 2. La escolarización de los alumnos que presentan dificultades específicas de aprendizaje se regirá por los principios de normalización e inclusión y asegurará su no discriminación y la igualdad efectiva en el acceso y permanencia en el sistema educativo.
- 3. Las adaptaciones significativas de los elementos del currículo que sean necesarias para atender a los alumnos con necesidades educativas especiales se harán de acuerdo con lo que la Consejería con competencias en materia de educación determine. La evaluación continua y la promoción tomarán como referente los elementos fijados en dichas adaptaciones. En cualquier caso los alumnos con adaptaciones curriculares significativas deberán superar la evaluación final para poder obtener el título correspondiente.

La escolarización de los alumnos con necesidades educativas especiales en centros ordinarios podrá prolongarse un año más, sin menoscabo de lo dispuesto en el artículo 28.5 de la Ley Orgánica 2/2006, de 3 de mayo, según el cual el alumno podrá repetir el mismo curso una sola vez y dos veces como máximo dentro de la etapa. Cuando esta segunda repetición deba producirse en tercero o cuarto curso, se prolongará un año el límite de edad al que se refiere el apartado 2 del artículo 4 de dicha ley. Excepcionalmente, un alumno podrá repetir una segunda vez en cuarto curso si no ha repetido en los cursos anteriores de la etapa.

4. En relación con los alumnos de altas capacidades, la Consejería con competencias en materia de educación adoptará planes de actuación, así como Programas de enriquecimiento curricular adecuados a dichas necesidades, que permitan a los alumnos desarrollar al máximo sus capacidades.

La escolarización de los alumnos con altas capacidades intelectuales, identificados como tales según el procedimiento y en los términos que establezca la Consejería con competencias en materia de educación, se podrá flexibilizar en los términos que determine la normativa vigente; dicha flexibilización podrá incluir tanto la impartición de contenidos y adquisición de competencias propios de cursos superiores como la ampliación de contenidos y competencias del curso corriente, así como otras medidas.

Artículo 17

Atención a la diversidad y la organización flexible de las enseñanzas

- 1. La Consejería con competencia en materia de educación regulará las medidas de atención a la diversidad que permitan a los centros, en el ejercicio de su autonomía, una organización flexible de las enseñanzas.
- 2. Entre las medidas indicadas en el apartado anterior se contemplarán las adaptaciones del currículo, la integración de materias en ámbitos, los agrupamientos flexible, el apoyo en grupos ordinarios, los desdoblamientos, la oferta en materia específicas, los Programas de mejora del aprendizaje y rendimiento, otros Programas de atención personalizada para los alumnos con necesidad específica de apoyo educativo y Programas de atención a los alumnos de alto rendimiento académico.

A estos efectos, los centros tendrán autonomía para organizar los grupos y las materias de manera flexible y para adoptar las medidas de atención a la diversidad más adecuadas a las características de sus alumnos y que permitan el mejor aprovechamiento de los recursos de que disponga. Las medidas de atención a la diversidad que adopte cada centro formarán parte de su proyecto educativo, de conformidad con lo que establece el artículo 121.2. de la Ley Orgánica 2/2006, de 3 de mayo, de Educación.

Artículo 18

Alumnos que se incorporan de forma tardía al sistema educativo

La escolarización de los alumnos que se incorporan de forma tardía al sistema educativo a los que se refiere el artículo 78 de la Ley Orgánica 2/2006, de 3 de mayo, se realizará atendiendo a sus circunstancias, conocimientos, edad e historial académico.

Cuando presenten graves carencias en la lengua castellana recibirán una atención específica que será, en todo caso, simultánea a su escolarización en los grupos ordinarios, con los que compartirán el mayor tiempo posible del horario semanal.

Quienes presenten un desfase en su nivel de competencia curricular de más de dos años podrán ser escolarizados en el curso inferior al que les correspondería por edad. Para estos alumnos se adoptarán las medidas de refuerzo necesarias que faciliten su integración escolar y la recuperación de su desfase y le permitan continuar con aprovechamiento sus estudios. En el caso de superar dicho desfase, se incorporarán al curso correspondiente a su edad.

Artículo 19

Programas de mejora del aprendizaje y del rendimiento

1. Los Programas de mejora del aprendizaje y del rendimiento se desarrollarán a partir de 2. curso de la Educación Secundaria Obligatoria.

En dichos Programas se utilizará una metodología específica a través de la organización de contenidos, actividades prácticas y, en su caso, de materias diferente a la establecida con carácter general, con la finalidad de que los alumnos puedan cursar el cuarto curso por la vía ordinaria y obtengan el título de Graduado en Educación Secundaria Obligatoria.

2. Estos Programas irán dirigidos preferentemente a aquellos alumnos que presenten dificultades relevantes de aprendizaje no imputables a falta de estudio o esfuerzo.

El equipo docente podrá proponer a los padres o tutores legales la incorporación a un Programa de mejora del aprendizaje y del rendimiento de aquellos alumnos que hayan repetido al menos un curso en cualquier etapa, y que una vez cursado el primer curso de Educación Secundaria Obligatoria no estén en condiciones de promocionar al segundo curso o que, una vez finalizado segundo curso no estén en condiciones de promocionar a tercero. El Programa se desarrollará a lo largo de los cursos segundo y tercero en el primer supuesto, o solo en tercer curso en el segundo supuesto.

Aquellos alumnos que, habiendo cursado tercer curso de Educación Secundaria Obligatoria, no estén en condiciones de promocionar al cuarto curso podrán incorporarse excepcionalmente a un Programa de mejora del aprendizaje y del rendimiento para repetir tercer curso.

En todo caso, su incorporación requerirá la evaluación tanto académica como psicopedagógica y, en su caso, la intervención de la Administración educativa en los términos que establezca la Consejería con competencias en materia de educación, y se realizará una vez BOCM-20150520-1 oídos los propios alumnos y sus padres o tutores legales.

- 3. La Consejería con competencias en materia de educación organizará estos Programas por materias diferentes a las establecidas con carácter general en tres ámbitos específicos, compuestos por los siguientes elementos formativos:
- 1.º Ámbito de carácter lingüístico y social, que incluirá al menos las materias troncales Lengua Castellana y Literatura y Geografía e Historia.

- 2.º Ámbito de carácter científico y matemático, que incluirá al menos las materias troncales Biología y Geología, Física y Química, y Matemáticas.
- 3.º Ámbito de lenguas extranjeras.

Se crearán grupos específicos para los alumnos que sigan estos Programas, los cuales tendrán, además, un grupo de referencia con el que cursarán las materias no pertenecientes al bloque de asignaturas troncales.

4. Cada Programa deberá especificar la metodología, la organización de los contenidos y de las materias y las actividades prácticas que garanticen el logro de los objetivos de la etapa y la adquisición de las competencias que permitan a los alumnos promocionar a cuarto curso al finalizar el Programa y obtener el título de Graduado en Educación Secundaria Obligatoria.

Además, se potenciará la acción tutorial como recurso educativo que pueda contribuir de una manera especial a subsanar las dificultades de aprendizaje y a atender las necesidades educativas de los alumnos.

- 5. La evaluación de los alumnos que cursen un Programa de mejora del aprendizaje y del rendimiento tendrá como referente fundamental las competencias y los objetivos de la Educación Secundaria Obligatoria, así como los criterios de evaluación y los estándares de aprendizaje evaluables.
- 6. La Consejería con competencias en materia de educación garantizará a los alumnos con discapacidad que participen en estos Programas la disposición de los recursos de apoyo que, con carácter general, se prevean para estos alumnos en el sistema educativo español» (Decreto 48/2015, de 14 de mayo, del Consejo de Gobierno, por el que se establece para la Comunidad de Madrid el currículo de la Educación Secundaria Obligatoria, pp. 21-23).

Lessons 1-4

Throughout the sessions, the teacher will assess the students' attitude towards learning that students show in the classroom. Furthermore, in lessons 1-4, the teacher will evaluate the different writing parts of the projects.

Here you can see the rubric that the teacher will use to grade your writing assessments:

Na:	me of the person assessed:	UNIT 6: Hualapai Indian Reservation and the Canyons (Blanco, 2008) (Muñoz, 2021b) (Directorate General XXII: Education, Training and Youth, 2019, p.14).					
,	WRITTING TASKS ASSESSMENT		Needs more work 1	Regular 2	Good 3	Very good 4	Excellent 5
INDICATORS	The writing meets requirements establish by the teacher, such using certain langua structures, or respect the minimum number words.	as age ing					
	assignment meaningful and the to is coherent with w						
	The content understandable and writing is clear, sim and original.						
	The task understandable and follows a clorganization, it could with a paragradivision, and inclugreeting and farew formulas when require	aph des vell					
	In the writing, the students make use of the						

grammar, vocabulary and sentence structures practised in class since the beginning of the year.				
-------------------------------------------------------------------------------------------------	--	--	--	--

Regarding the attitude towards learning, the teacher will complete the following scale to

CLASSROOM

assess it.
ATTITUDE TOWARDS LEARNING IN THE C
FEELINGS
1. The student enjoys communicating in English
1. Completely agree
2. Agree
3. Neutral
4. Disagree
5. Completely disagree
2. The student likes being an active participant in the class
1. Completely agree
2. Agree
3. Neutral
4. Disagree
5. Completely disagree
3. The student feels capable to pass the class
1. Completely agree
2. Agree
3. Neutral
4. Disagree
5. Completely disagree

4. The student enjoys learning new things about the culture, history and traditions of the people who speak the English language.
1. Completely agree
2. Agree
3. Neutral
4. Disagree
5. Completely disagree
BELIEFS
5. The student believes that learning English is useful to have a richer view of the world.
1. Completely agree
2. Agree
3. Neutral
4. Disagree
5. Completely disagree
6. The student believes that learning English is a "challenge" and not as a "problem".
1. Completely agree
2. Agree
3. Neutral
4. Disagree
5. Completely disagree
7. The student believes that with work and effort he/she/they will pass the subject.
1. Completely agree
2. Agree
3. Neutral
4. Disagree
5. Completely disagree

8. The student believes that doing teamwork and tasks in the English language is helpful to incorporate the language to his/her/their daily lives.
1. Completely agree
2. Agree
3. Neutral
4. Disagree
5. Completely disagree
CONDUCT
9. The student brings all the necessary material to the classroom.
1. Completely agree
2. Agree
3. Neutral
4. Disagree
5. Completely disagree
10. The student cooperates with the rest of the class.
1. Completely agree
2. Agree
3. Neutral
4. Disagree
5. Completely disagree
11. The student helps others if he/she/they perceives that they need help.
1. Completely agree
2. Agree
3. Neutral
4. Disagree
5. Completely disagree

	2. Agree						
	3. Neutral						
	4. Disagree						
	1= maximum punctuation 5= minimum punctuation (Morales, 2013; Muñoz, 2021a). Lessons 5-7. Oral presentation & project assessment The oral presentation will be assessed by the teacher following the rubric that we have been using in other units to evaluate oral presentations: Name of the person assessed: UNIT 6: Hualapai Indian Reservation and the Canyons (Blanco, 2008) (Muñoz, 2021b) (Directorate General XXII: Education, Training and Youth, 2019, p.14). ORAL PRESENTATIONS ASSESSMENT Students shows a good pronunciation according to their level. Students are able to communicate clearly and to make themselves understood. Students show a good command of the English language and they are able to speak fluently in						
	1= maximum punctu	atio	1				
	5= minimum punctua	ation	l				
	(Morales, 2013; Muñ	ioz,	2021a).				
	Lessons 5-7. C	rai	presentation	& projec	t asses	sment	
	1		•		lowing the	rubric that we	have
	been using in other u	nits	to evaluate oral pre	esentations:			
Na	me of the person			-			•
	assessed:	(Bl					: Education,
					1 00011, 20	, p. 1.).	
OR		S		Regular 2	Good 3	Very good 4	Excellent 5
	pronunciation accord						
3	to make themsel						
5	understood.						
INDICATORS	<u> </u>						
	language and they	are					
	able to speak fluently an understanda						
	manner.	.010					
	Students are aware	of					
	their mistakes and thate capable of so						

12. The student completes the tasks requested to be completed in class.

1. Completely agree

INDICATORS

correcting during their speaking performance.			
Students make use of the grammar, vocabulary and sentence structures practised in class since the beginning of the year.			

In this Unit, the final project will be evaluated in three different ways:

- Self-assessment
- Peer-assessment
- Teacher's assessment

Furthermore, the whole class will vote on their favourite presentation and the winners will get an exclusive prize!!!

Warning: you cannot vote for your own presentations.

Here are the rubrics that you will need to use to assess the work you and your team have performed throughout the Unit.

Name of the person assessed: Final grade:		UNIT 6: American Indian Tribes project. (Blanco, 2008) (Muñoz, 2021b) (Directorate General XXII: Education, Training and Youth, 2019, p.14).					
SELF-ASSESSMENT & PEER-ASSESSMENT			Needs more work 1	Regular 2	Good 3	Very good 4	Excellent 5
INDICATORS	The student uses differentiation of information retrieve new knowledge.	n to					
	The student proposes and creative ideas to team.						
	The student follows instructions given and good team player (respective other team memopinions, the student is	is a pects abers					

	to have a discussion without fighting, etc.)						
	The student takes responsibility of the team's actions and doesn't blame the others in case an issue arises.						
	The student acts respectfully towards the rest of the teams and respects the others right to express their opinion.						
	The student values other points of views and ideas different from their own.						
	The student helps other team members if they have any doubts regarding the grammar or the vocabulary studied within the students' capabilities.						
	If there is an issue, the student addresses it as soon as possible in order to keep a good relationship within the group.						
	The student values cultural diversity and heritage.						
	The student takes charge of the project when needed.						
Additional comments:							

In addition, here you will find the rubric that the teacher will use to assess your performance throughout the development of your projects:

Name of the person assessed:	UNIT 6: American Indian Tribes project. (Blanco, 2008) (Muñoz, 2021b) (Directorate General XXII: Education, Training and Youth, 2019, p.14).
Final grade:	

TEACHER'S ASSESSMENT		Needs more work 1	Regular 2	Good 3	Very good 4	Excellent 5
	Students identify essential information, and the most relevant facts and details written in a medium length, well-structured and neutral text.					
	Students use different sources of information to research and write informed essays.					
	Students write brief, simple, clear and coherent texts.					
INDICATORS	Students show a good command of the English language, writing common syntactic structures and using them coherently and cohesively to organize the text in a simple but efficient way.					
	Students present creative and innovative ideas.					
	Students interact in a simple but effective way with other students, acting politely and respecting their classmates' opinions.					
	Students incorporate into the oral speech the sociolinguistic knowledge acquired related to interpersonal relations and social conventions, selecting and giving the necessary information; considering the recipient's response to the communicative purpose; the subject being discussed and the communication method in which the presentation is taking place and expressing points of view and opinions					

	with the required level of politeness.					
	Students create well-structured and brief presentations using a visual aid, such as PowerPoint, about an academic subject, organizing the basic information coherently, explaining the key ideas briefly and clearly and answering simple questions from the audience clearly and calmly.					
	Students know and make use of the sociolinguistic aspects related to the living conditions (habitat, socioeconomic structures), interpersonal relations (occupational, educational, generational and institutional), and social conventions (values, attitudes), as well as general cultural aspects that allow understanding the information and ideas present in the text.					
	Students keep the rhythm of the discourse to deliver a comprehensive message.					
	Students recognize general cultural aspects in a journalistic text.					
	Students incorporate in their writing cultural elements related to the cultures studied.					
	Students respect and value cultural diversity.					
Additi	Additional comments:					

Why is biodiversity so important?

"Our planet's diverse **thriving ecosystems** may seem like permanent fixtures, but they're actually **vulnerable to collapse**. Jungles can become deserts, and **reefs** can become **lifeless rocks**, even without cataclysmic events, like volcanoes and asteroids. What makes one ecosystem strong and another **weak in the face of change**?

The answer, to a large extent, is biodiversity. Biodiversity is built out of three **intertwined features**: ecosystem diversity, species diversity, and genetic diversity. The more intertwining there is between these features, the denser and more resilient the weave becomes.

Take the Amazon **rainforest**, one of the most biodiverse region on Earth due its complex ecosystems, huge mix of species, and the genetic variety within those species. Here are tangled **liana vines**, which **crawl up** from the forest floor to the **canopy**, intertwining with treetops and growing thick **wooden stems** that support these towering trees. Helped along by the vines, trees provide the seeds, fruits and leaves to herbivores, such as the tapir and the agouti, which disperse their seeds throughout the forest so they can grow. **Leftovers** are consumed by the millions of insects that decompose and recycle nutrients to create rich soil.

The rainforest is a huge system filled with many smaller systems, like this, each packed with interconnected species. Every link provides stability to the next, strengthening biodiversity's weave. That weave is further reinforced by the genetic diversity within individual species, which allows them to cope with changes. Species that lack genetic diversity due to isolation or low population numbers, are much more vulnerable to fluctuation caused by climate change, disease or habitat fragmentation. Whenever a species disappears because of its weakened gene pool, a knot is untied and parts of the net disintegrate.

So, what if we were to remove one species from the rainforest? Would the system fall apart? Probably not. The volume of species, their genetic diversity, and the complexity of the ecosystems form such rich biodiversity in this forest that one species gap in the weave won't cause it to **unravel**. The forest can stay resilient and recover from change. But that's not true in every case.

In some environments, taking away just one important component can **undermine** the entire system. Take coral reefs, for instance. Many organisms in a reef are dependent on the coral. It provides key **microhabitats**, **shelter and breeding grounds** for thousands of species of fish, crustaceans and molluscs. Corals also form interdependent relationships with fungi and bacteria. The coral itself is a loom that allows the **tangled net** of biodiversity to be woven. That makes coral a keystone organism, one that many others depend on for their survival.

So what happens when destructive fishing practices, pollution and **ocean acidification** weaken coral or even kill it altogether? Exactly what you may think. The loss of this **keystone species leaves** its dependents **at a loss**, too, threatening the entire fabric of the reef.

Ecosystem, species and genetic diversity together form the complex tangled weave of biodiversity that is vital for the survival of organisms on Earth. We humans are woven into this biodiversity, too. When just a few **strands** are lost, our own **well-being is threatened**. Cut too many links, and we risk **unravelling** it all. What the future brings is **unpredictable**, but biodiversity can give us an **insurance policy**, Earth's own **safety net to safeguard our survival**" (Preshoff, 2015).

If you want to know more about biodiversity check the following additional resources:

biodiversity-so-important-kimpreshoff#digdeeper

https://ed.ted.com/lessons/why-is-

17. Bibliography

Anderson, M., Larsen-Freeman, D. (2011). *Techniques & Principles in Language Teaching*. (3rd ed). Oxford University Press.

American Psychological Association. (2022). *Dyslexia*. https://dictionary.apa.org/dyslexia

Ayuntamiento de Madrid. (2018). Plan SURES. ¿ Qué es SURES?

https://www.madrid.es/portales/munimadrid/en/Inicio/El-Ayuntamiento/Plan-SURES/Oue-es-SURES-

/?vgnextfmt=default&vgnextoid=c40d5c3a93f30710VgnVCM2000001f4a900aRCRD&vgnextchannel=1c9c5c3a93f30710VgnVCM2000001f4a900aRCRD

Ayuntamiento de Madrid. (2019). *PIBA. Planes Integrales de Barrio. Usera*. Coordinación territorial y cooperación público-social chrome-

extension://efaidnbmnnnibpcajpcglclefindmkaj/viewer.html?pdfurl=https%3A%2F%2F www.madrid.es%2FUnidadesDescentralizadas%2FUDGParticipacionCiudadana%2FFo ndo Reequilibrio Territorial%2FFolleto Usera%2FPIBAs Usera Info-2019.pdf&clen=7325893&chunk=true

Ayuntamiento de Madrid. (2021). Estadística. Distritos en cifras.

https://www.madrid.es/portales/munimadrid/es/Inicio/El-

<u>Ayuntamiento/Estadistica/Distritos-en-cifras/Distritos-en-cifras-Informacion-de-Barrios-</u>

/?vgnextfmt=default&vgnextoid=0e9bcc2419cdd410VgnVCM2000000c205a0aRCRD &vgnextchannel=27002d05cb71b310VgnVCM1000000b205a0aRCRD

Ayuntamiento de Madrid. (2022). Boletines de Paro registrado ciudad de Madrid. Febrero.

https://www.madrid.es/portales/munimadrid/es/Inicio/El-

Ayuntamiento/Estadistica/Publicaciones/Boletines-de-Paro-registrado-ciudad-de-Madrid-

2022/?vgnextfmt=default&vgnextoid=158c01d63fdbe710VgnVCM1000001d4a900aR CRD&vgnextchannel=86cfe3e2be73a210VgnVCM1000000b205a0aRCRD

Bell, D.M. (2007). Do teachers think that methods are dead?. *ELT Journal Volume*. Oxford University Press. 61(2), 135-143. doi:10.1093/elt/ccm006

Blanco, Á. (2008). VII. Las Rúbricas: Un instrumento útil para la evaluación de competencias. In *La enseñanza universitaria centrada en el aprendizaje: estrategias útiles de profesorado* (pp. 171-188).

Brown, H.D. (2007). *Principles of language learning and teaching*. (5th ed., pp.86-118). Pearson.

Camacho-Conde, J.A., Filgueira-Álvarez, D. (2019). Programa de Intervención Psicopedagógica de Alumnos con Dislexia. *ReiDoCrea* 8(21). 250-266. http://hdl.handle.net/10481/57766

Cambridge Assessment English (2020). Assessing writing for Cambridge English Qualifications: A guide for Teachers.

chrome-

<u>extension://efaidnbmnnnibpcajpcglclefindmkaj/viewer.html?pdfurl=https%3A%2F%2Fwww.cambridgeenglish.org%2Fpl%2FImages%2F290476-cambridge-englishassessing-writing-performance-at-level-b2.pdf&clen=5864716&chunk=true</u>

Cambridge University Press (n.d.-a). Cambridge Dictionary. Retrieved May 10, 2022, from https://dictionary.cambridge.org/es/

Cambridge University Press (n.d.-b). Future: Present simple to talk about the future (*I work tomorrow*). In *Cambridge Dictionary*. Retrieved May 25, 2022, from https://dictionary.cambridge.org/es/gramatica/gramatica-britanica/future-present-simple-to-talk-about-the-future-i-work-tomorrow

Cambridge University Press (n.d.-c). Future: Present continuous to talk about the future (*I'm working tomorrow*). In *Cambridge Dictionary*. Retrieved May 25, 2022, from https://dictionary.cambridge.org/es/gramatica/gramatica-britanica/future-present-continuous-to-talk-about-the-future-i-m-working-tomorrow

Cambridge University Press (n.d.-d). Future: be going to (*I am going to work*). In *Cambridge Dictionary*. Retrieved May 25, 2022, from https://dictionary.cambridge.org/es/gramatica/british-grammar/future-be-going-to-i-am-going-to-work

Cambridge University Press (n.d.-e). Future: *will* and *shall*. In *Cambridge Dictionary*. Retrieved May 25, 2022, from https://dictionary.cambridge.org/es/gramatica/british-grammar/future-will-and-shall

Cambridge University Press (n.d.-f). Future continuous (*I will* be working). In *Cambridge Dictionary*. Retrieved May 25, 2022, from https://dictionary.cambridge.org/es/gramatica/gramatica-britanica/future-continuous-i-will-be-working?q=future+continuous

Cambridge University Press (n.d.-g). Future perfect simple (*I will have worked eight hours*). In *Cambridge Dictionary*. Retrieved May 25, 2022, from https://dictionary.cambridge.org/es/gramatica/gramatica-britanica/future-perfect-simple-i-will-have-worked-eight-hours?q=future+perfect+simple

Coll, C., Miras, M. (2001). 13. Diferencias individuales y atención a la diversidad en el aprendizaje escolar, *Desarrollo psicológico y educación.*2. *Psicología de la educación escolar.* (pp. 331-353). Alianza Editorial.

Coll, C., Solé, I. (1993). Los profesores y la concepción constructivista. In *El constructivismo en el aula*. (pp. 7-23). Grao.

Constitución Española. *Boletín Oficial del Estado*, *311*, de 29 de diciembre de 1978. https://www.boe.es/eli/es/c/1978/12/27/(1)/con

Creative Travel Guide. (2021). *ROUTE 66 travel tips*. Video. [Youtube] https://www.youtube.com/watch?v=A5fVwPgqSHQ

Decreto 48/2015, de 14 de mayo, del Consejo de Gobierno, por el que se establece para la Comunidad de Madrid el currículo de la Educación Secundaria Obligatoria. *Boletín Oficial de la Comunidad de Madrid, 118*, de 20 de mayo de 2015, 10-309.

http://www.madrid.org/wleg_pub/secure/normativas/contenidoNormativa.jsf?opcion=VerHtml&nmnorma=8934#no-back-button

Directorate General XXII: Education, Training and Youth. (European Commission) (2019). *Key competences for lifelong learning*. Publications Office of the European Union.

 $\frac{https://op.europa.eu/es/publication-detail/-/publication/297a33c8-a1f3-11e9-9d01-01aa75ed71a1$

Eaglerider. (2022). Route 66 Motorcycle Tour -Harley-Davidson VIP Experience. https://www.eaglerider.com/alquiler-de-motos/tours-en-moto-con-guia/route-66-motorcycle-tour-harley-davidson-vip-experience

EducaMadrid. (n.d.-a). *tiernogalvan*. *Entorno*. I.E.S. Enrique Tierno Galván. https://www.educa2.madrid.org/web/tiernogalvan/entorno

EducaMadrid. (n.d.-b) tiernogalvan. Enseñanzas (Curso 2020-2021). I.E.S. Enrique Tierno Galván.

https://www.educa2.madrid.org/web/tiernogalvan/informacion

EducaMadrid. (n.d.-c). *Centros Activos y saludables*. I.E.S. Enrique Tierno Galván. https://www.educa2.madrid.org/web/etg_saludable/huerto#ad-image-0

EducaMadrid. (n.d.-d) *Calendario escolar 2021-2022*. Comunidad de Madrid. https://www.educa2.madrid.org/web/calendario-escolar-de-la-comunidad-de-madrid/calendario-escolar-2021-22

Essomba, M.À. (2019). Liderar escuelas interculturales e inclusivas. (8th ed.). Graó.

European Commission. (n.d.). About Selfie. In European Education Area. Quality education and training for all.

https://education.ec.europa.eu/selfie/about-selfie

Figueres, L. Navas, M. (2018). *De dislexia al trastorno específico de aprendizaje*. Instituto Superior de Estudios Psicológicos. [Video]. Youtube. https://www.youtube.com/watch?v=YhFRIzlr87U

Gerke, S.B. (2022). Hualapai Reservation. In *nature*, *culture* and *history* at the grand canyon. Arizona State University.

https://grcahistory.org/sites/beyond-park-boundaries/hualapai-

reservation/#:~:text=Hualapai%20means%20%E2%80%9CPeople%20of%20the,moved%20east%20along%20the%20river.

GrandCanyon. (2022). *Grand Canyon Flora and Fauna* https://grandcanyon.com/planning/grand-canyon-flora-and-fauna/

Gullió Rodríguez, N., Alcalá, C. (2019). *Diagnóstico estratégico del Distrito de Usera*. Abay Analistas Económicos.

chrome-

<u>extension://efaidnbmnnnibpcajpcglclefindmkaj/viewer.html?pdfurl=https%3A%2F%2Fwww.madrid.es%2FUnidadWeb%2FUGBBDD%2FActividades%2FDistritos%2FUsera</u>%2FDiagnosticoUsera%2FDiagnosticoUsera.pdf&clen=2223154&chunk=true

Gutierrez, O.A., (2003). 5. Paradigma constructivista .En Fundamentos psicopedagógicos de los enfoques y estrategias centrados en el aprendizaje en el nivel de educación superior. Enfoques y modelos educativos centrados en el aprendizaje. https://www.slideshare.net/anbega/ofelia-angeles-gutirrez?fbclid=IwAR2njN3AF66D8chbqB2C9G4QKVZT1I7hyELsXbkTS1g0ZUCYbHdRusqsZJc

Harmer, Jeremy. (2019). Testing and evaluation. In *The Practice of English Language Teaching*. (5th ed., pp.408-425). Pearson.

Hualapai Tribe. (2010). Global Warming/ Climate Change. In *Tribal Climate Change Efforts in Arizona and New Mexico*. The Hualapai Department of Natural Resources. Coconino Plateau/ Western Grand Canyon.

https://webcache.googleusercontent.com/search?q=cache:oaqYjDFIHd0J:https://www7.nau.edu/itep/main/tcc/docs/resources/SWTCCEffortsAZNM_12-14-11.pdf+&cd=3&hl=es&ct=clnk&gl=es

I.E.S. Enrique Tierno Galván. (2021). Curso 2021-2022. Programación General Anual.

I.E.S. Enrique Tierno Galván. (n.d.). Proyecto Educativo de Centro (PEC). chrome-

 $\frac{extension://efaidnbmnnnibpcajpcglclefindmkaj/viewer.html?pdfurl=https\%3A\%2F\%2Fwww.educa2.madrid.org\%2Fweb\%2Feducamadrid\%2Fprincipal\%2Ffiles\%2Ffdb2a4d6-20dc-400f-bd1c-$

3c9615ed1183%2FGestiones%2FDireccion%2FPEC.pdf%3Ft%3D1590475822829

Janke, D. (2018). Cadillac Ranch. In *Destinations Detours and Dreams*. https://www.destinationsdetoursdreams.com/2018/05/cadillac-ranch/

Kens 5: You San Antonio News Source. (2021). Experts, members of the community say Native American mascots are dehumanizing. [Video]. YouTube. https://www.youtube.com/watch?v=iBShsLxCVY8&t=2s

Khor, S.Y. (2019). The American Dream? A Journey on Route 66. Discovering dinosaur statues, muffler men, and the perfect breakfast burrito. Lerner Publishing Group, Inc.

Laury, E. (n.d.). How do you define the American Dream? [Video]. YouTube. https://www.youtube.com/watch?v=R1813PZTpY8

Ley Orgánica 1/1990, de 3 de octubre, de ordenación general del sistema educativo (LOGSE). *Boletín Oficial del Estado*, 238, de 4 de octubre de 1990, 28927-28942. https://www.boe.es/eli/es/lo/1990/10/03/1

Ley Orgánica 8/2013, de 9 de diciembre, para la mejora de la calidad educativa (LOMCE). *Boletín Oficial del Estado*, 295, de 10 de diciembre de 2013. https://www.boe.es/eli/es/lo/2013/12/09/8/con

Ley Orgánica 3/2020, de 29 de diciembre, por la que se modifica la Ley Orgánica 2/2006, de 3 de mayo, de Educación (LOMLOE). *Boletín Oficial del Estado*, 340, de 30 de diciembre de 2020, 122868-122953.

https://www.boe.es/eli/es/lo/2020/12/29/3

Mena Puyol, B.; Nicolau Palou, R.; Salat Foix, L.; Tort Almeida, P. y Romero Roca, B. (2006). *El alumno con TDAH*. Mayo, S. A.

Ministerio de educación y formación profesional. *Calendario de implantación de la LOMLOE*. Educagob: Portal del sistema educativo español. Gobierno de España. https://educagob.educacionyfp.gob.es/lomloe/calendario-implantacion.html

Ministerio de igualdad. (n.d.) Portal Estadístico. Delegación del Gobierno contra la Violencia de Género. In *Delegación del Gobierno contra la Violencia de Género*. http://estadisticasviolenciagenero.igualdad.mpr.gob.es/

Ministerio de inclusión, seguridad social y migraciones. (2022). Extranjeros con certificado de registro o tarjeta de residencia en vigor. In *Portal de Inmigración*. https://extranjeros.inclusion.gob.es/es/Estadisticas/operaciones/concertificado/index.html

Morales, P. (2013). *Cuestionarios y escalas*. Universidad Pontificia de Comillas. chrome-

extension://efaidnbmnnnibpcajpcglclefindmkaj/https://ice.unizar.es/sites/ice.unizar.es/files/users/leteo/materiales/cuestionariosyescalasbreve.pdf

Muñoz, I. (2021a). Escalas de actitudes. In *Iniciación a la investigación educativa*. Universidad Pontificia de Comillas.

Muñoz, I. (2021b). Evaluar competencias. In *Iniciación a la investigación educativa*. Universidad Pontificia de Comillas.

Orden ECD/65/2015, de 21 de enero, por la que se describen las relaciones entre las competencias, los contenidos y los criterios de evaluación de la educación primaria, la educación secundaria obligatoria y el bachillerato. *Boletín Oficial del Estado*, 25, de 29 de enero de 2015, 6986-7003.

https://www.boe.es/eli/es/o/2015/01/21/ecd65

National Congress of American Indians. (2022). Ending the Era of Harmful "Indian" Mascots. In *Campaigns*.

https://www.ncai.org/proudtobe

National Park Service. (2022). Red Rocks, Pink Cliffs, and Endless Vistas. In *Bryce Canyon. National Park Utah*.

https://www.nps.gov/brca/index.htm

Paiute Indian Tribe of Utah. (2022). Yevingkarere Camp (Southern Paiute Youth Camp. In *Our culture*.

https://www.utahpaiutes.org/culture/

Poe, K. & Siegel, R. (2008). A Paiute Take On Bryce Canyon's Hoodoos. In *All Things Considered*. [Radio broadcast]. NPR.

 $\frac{https://www.npr.org/templates/story/story.php?storyId=92103269\&t=1644750090563\&t=1649766304371}{t=1649766304371}$

Preshoff, K. (2015). Why is biodiversity so important? [Video]. YouTube. https://www.youtube.com/watch?v=GK_vRtHJZu4

Real Decreto 1105/2014, de 26 de diciembre, por el que se establece el currículo básico de la Educación Secundaria Obligatoria y del Bachillerato. *Boletín Oficial del Estado, 3*, de 3 de enero de 2015, 169-546.

https://www.boe.es/eli/es/rd/2014/12/26/1105

Renau, M.L. (2016). A Review of the Traditional and Current Language Teaching Methods. *International Journal of Innovation and Research in Educational Sciences*. 3(2), 82-88. http://hdl.handle.net/10234/162491

Richards, J., Rodgers, T. (2001). Content-Based Instruction. In *Approaches and Methods in Language Teaching*. Cambridge University Press. pp. 204-22. doi:10.1017/CBO9780511667305.021

Ríos, A. (2020). V. Completa. Ayuda, ¡tengo un hijo adolescente! Antonio Ríos, médico psicoterapeuta. [Video] Youtube https://www.youtube.com/watch?v=mmFlsSrcxP8

Rothfuss, Patrick (2012). *The Wise Man's Fear (The Kingkiller Chronicle, book 2)*. Gollancz-Casell Group.

Route66guide.com. (2022). Little Miss Sunshine - From New Mexico to California. In *Historic Route* 66. https://www.route66guide.com/little-miss-sunshine.html

Sacks, O. (1985). The Man Who Mistook His Wife for a Hat and Other Clinical Tales. Brilliance Corp.

Solvang Conference & Visitors Bureau. (n.d.) *About Solvang*. https://www.solvangusa.com/getting-to-solvang/about-solvang/

Springsteen, Bruce. (2018). *Bruce Springsteen - Cadillac Ranch (The River Tour, Tempe 1980)*. Bruce Springsteen. Video. [Youtube] https://www.youtube.com/watch?v=4dG3jc6fzPY

United Nations (n.d.). What is Climate Change? In United Nations. Climate Action. https://www.un.org/en/climatechange/what-is-climate-change

U.S. Department of the Interior. (2017). 13 Things You Didn't Know About Grand Canyon National Park. In *Blog*.

https://www.doi.gov/blog/13-things-you-didnt-know-about-grand-canyon-national-park